Katie A. Specialty Mental Health Services Report - 12 Month Rolling Report run on 4/21/2016

Overview

The federal court's jurisdiction over the Katie A. lawsuit formally ended on December 1, 2014. The Katie A. v Bonta lawsuit Settlement Agreement outlined a series of actions that are intended to transform the way children and youth who are in foster care or who are at imminent risk of foster care placement receive access to mental health services consistent with a Core Practice Model (CPM) that creates a coherent and all-inclusive approach to service planning and delivery. The Settlement Agreement also specifies that children and youth who meet subclass criteria (as defined in the Settlement Agreement) are eligible to receive Intensive Care Coordination (ICC), Intensive Home Based Services (IHBS), and Therapeutic Foster Care (TFC) (once approved as a Medi-Cal service). County MHPs are required to provide ICC and IHBS services to subclass members. MHPs provide ICC and IHBS and claim federal reimbursement through the Short-Doyle/Medi-Cal (SDMC) claiming system.

The Department of Health Care Services' (DHCS) Mental Health Services Division (MHSD) Information Notice 13-11 instructed counties of the Short-Doyle/Medi-Cal (SDMC) system changes required to support the implementation of ICC and IHBS which included submitting claims with a Demonstration Project Identifier (DPI) of "KTA" and procedure codes (T1017, HK) for Intensive Care Coordination and (H2015, HK) for Intensive Home Based Services.

Purpose of Report

This report displays metrics associated with approved claims for services provided to the Katie A. subclass members. It will be updated monthly and posted during the second week of every month beginning in March 2014.

Some important objectives of the Katie A. Settlement Agreement are to collect existing data specific to the subclass in order to evaluate utilization and timely access to appropriate care and to post data that is useful to counties, stakeholders, and State departments in addressing the needs of subclass members. This report is one of many activities the State has undergone in order to achieve these objectives. Subject to some important limitations, this report provides information regarding the number of subclass members and their service utilization. It also includes service utilization by county and this assists in gauging counties' progress implementing ICC and IHBS.

While this report provides valuable information, it is important to note that there are factors, such as claim lag of up to 12 months, which must be considered. In addition, while this report provides information on a county by county basis, it does not provide information regarding the factors that lead to possible differences among counties in their implementation of ICC and IHBS and provision of other Specialty Mental Health Services (SMHS) to subclass members.

Report Highlights

- ▶ The number of subclass members for this reporting period is 14,826 (statewide).
- ► Total approved amount to date is \$130,036,758 (statewide).
- ▶ The total amount of ICC minutes provided to subclass members to date is 16,112,448 (statewide).
- ► The total amount of IHBS minutes provided to subclass members to date is 17,392,711 (statewide).
- ▶ The number of subclass members that have received ICC to date is 9,614 (statewide).
- ▶ The number of subclass members that have received IHBS to date is 7,381 (statewide).
- ▶ The total number of counties with approved claims for ICC and/or IHBS is 52.
- ▶ The total number of counties using the KTA Demonstration Project Identifier is 50.

Katie A. Specialty Mental Health Services Report - 12 Month Rolling Report run on 4/21/2016

Definitions

- Approved Service Claims: The total number of approved service lines adjudicated through the SDMC claiming system regardless of minutes or duplicate subclass member counts.
- Total Amount of Approved Katie A Services: The sum of all total approved amounts by the SDMC claiming system for claims with a DPI of "KTA" or claims billed with either Intensive Care Coordination or Intensive Home Based Services.
- Approved ICC & IHBS Minutes*: The total number of approved Intensive Care Coordination and Intensive Home Based Services minutes adjudicated through the SDMC claiming system.
- Unduplicated Katie A. Subclass Members: The total number of unique Katie A subclass members linked to claims adjudicated and approved through the SDMC claiming system in a particular month (bar graph charts) or for previous 12 months (county table).
- SMHS Provided to Katie A. Subclass Members: Any Specialty Mental Health Services adjudicated and approved through the SDMC claiming system with the "KTA" DPI or billed with either Intensive Care Coordination or Intensive Home Based Services.
- * Please see Page 72 of the MHSD Medi-Cal Billing Manual for more information on SMHS procedures.

Notes Updated: March 29, 2016

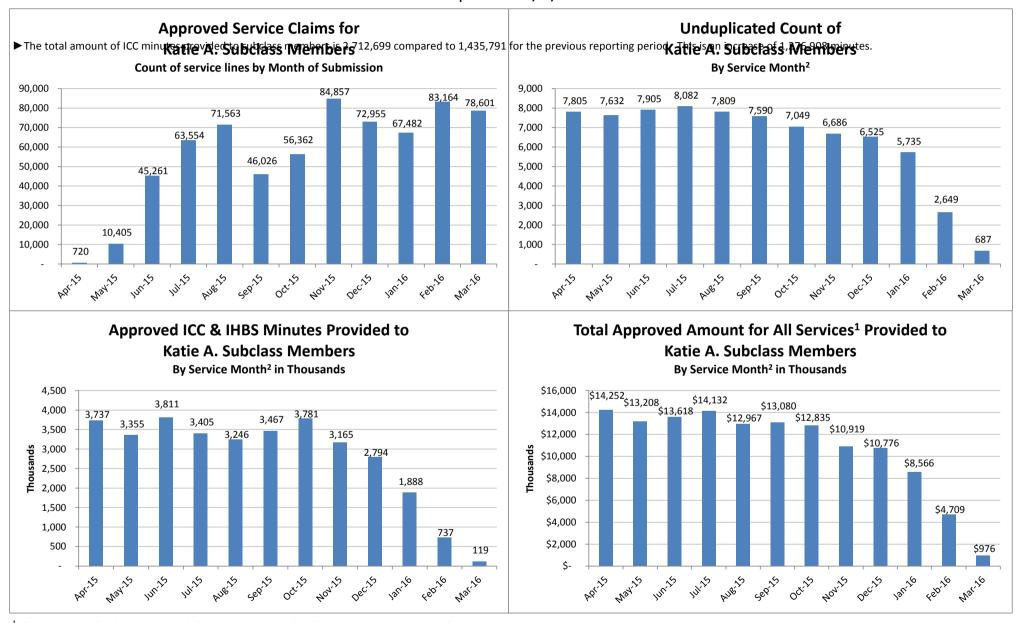
- 1) Claims were being denied due to use of a secondary modifier with ICC and IHBS claims. These service modifiers indicated Telephone or Community. The claiming policy has been updated as follows: ICC and IHBS should be provided in the community and may be provided via telehealth and telephone in instances consistent with TCM and Mental Health Services. Activities unique to ICC and IHBS, such as the Children and Family Team, should be performed face to face as often as possible to address the needs of the child and achieve the level of intensity that these services require. A SDMC system change was implemented on 5/30/14 to correct this and Counties are in the process of submitting replacement claims.
- 2) There is typically claim lag between claim approval and the month of service, so the more recent month totals are typically less than older service month totals.
- 3) Not all counties have implemented the "KTA" claim indicator so their claims may be under reported for services other than ICC and IHBS.
- 4) County Table (pages 9 11) data elements have been suppressed or combined in county regions to protect client privacy. The OOC County Tables (formerly pages 12 14) have been removed to protect client privacy.
- 5) As of 3/1/2016 the query methodology was updated to search for "HK" modifiers (which indicate ICC and IHBS services) in 837 claim file primary, secondary and tertiary modifier positions. Previously, only the primary modifier position was queried for "HK" modifiers.
- 6) The count of service lines by "Submission Month" at times appears disproportionately low or at times may be zero in July 2014 and July 2015 depending on the service period being measured. The low submission rate is due to instructions that were provided to the counties and providers to delay submission of claims until new rate tables were approved. In July 2014, counties and providers did not submit claims from July 1st to July 2015, counties and providers did not submit claims from July 1st to July 1st to July 16th. The delay in claim submissions has no impact on services provided to clients.

Please contact Medi-Cal County Claims Customer Service (MedCCC) at MedCCC@dhcs.ca.gov or 916-650-6525 for any questions regarding this report.

SMHS Provided to Katie A. Subclass Members by Month

Procedure Codes H2015 (IHBS)/T1017 (ICC), Modifier HK; And
Claims Submitted with DPI Element "KTA"

Report Run on 4/21/2016



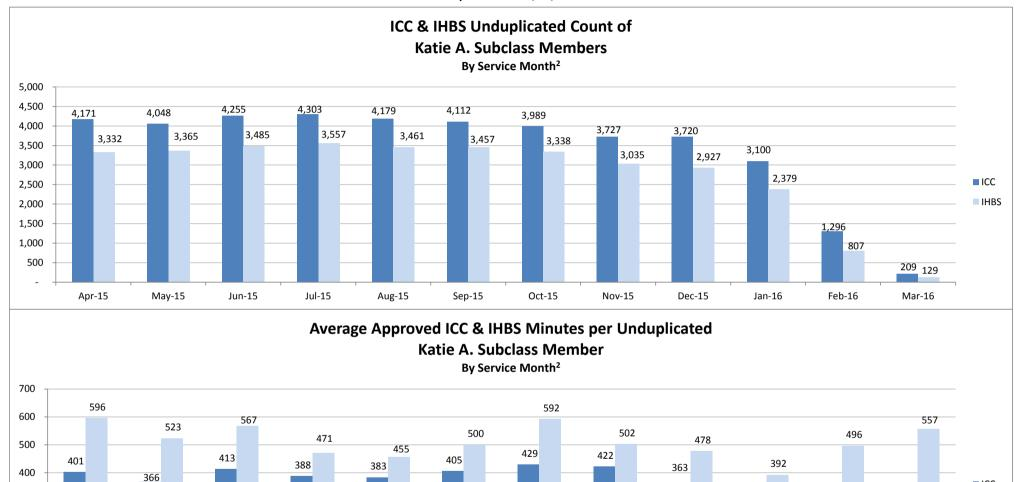
¹ All services are defined as any services billed on a claim with a "KTA" Demonstration Project Identifier or ICC, IHBS services.

² Recent service months are affected by claim lag and, in general, do not represent the entire amount of services performed at the time this report is run. Please see the "Notes Updated" section on page 2 of this report for more information on claim lag or systemic issues that may be currently affecting claiming.

SMHS Provided to Katie A. Subclass Members by Month

Procedure Codes H2015 (IHBS)/T1017 (ICC), Modifier HK; And Claims Submitted with DPI Element "KTA"

Report Run on 4/21/2016



Jul-15

Aug-15

Jun-15

300

200

100

Apr-15

May-15

Sep-15

Oct-15

Nov-15

Dec-15

ICC

IHBS

299

Jan-16

246

Feb-16

222

Mar-16

¹ All services are defined as any services billed on a claim with a "KTA" Demonstration Project Identifier or ICC, IHBS services.

² Recent service months are affected by claim lag and, in general, do not represent the entire amount of services performed at the time this report is run. Please see the "Notes Updated" section on page 2 of this report for more information on claim lag or systemic issues that may be currently affecting claiming.

SMHS Provided to Katie A. Subclass Members by Month

Procedure Codes H2015 (IHBS)/T1017 (ICC), Modifier HK; And Claims Submitted with DPI Element "KTA"

Report Run on 4/21/2016

Supplemental Accessibility Tables

Table Name: Approved Service Claims for Katie A. Subclass Members, Count of service lines by Month of Submission

Apr-15	May-15	Jun-15	Jul-15	Aug-15	Sep-15	Oct-15	Nov-15	Dec-15	Jan-16	Feb-16	Mar-16
720	10,405	45,261	63,554	71,563	46,026	56,362	84,857	72,955	67,482	83,164	78,601

Table Name: Unduplicated Count of Katie A. Subclass Members, By Service Month²

Apr-15	May-15	Jun-15	Jul-15	Aug-15	Sep-15	Oct-15	Nov-15	Dec-15	Jan-16	Feb-16	Mar-16
7,805	7,632	7,905	8,082	7,809	7,590	7,049	6,686	6,525	5,735	2,649	687

Table Name: Approved ICC & IHBS Minutes Provided to Katie A. Subclass Members, By Service Month²

Apr-15	May-15	Jun-15	Jul-15	Aug-15	Sep-15	Oct-15	Nov-15	Dec-15	Jan-16	Feb-16	Mar-16
3,736,571	3,354,546	3,811,142	3,405,113	3,246,269	3,467,352	3,780,617	3,165,105	2,794,000	1,888,419	736,655	119,370

Table Name: Total Approved Amount for All Services¹ Provided to Katie A. Subclass Members, By Service Month²

Apr-15	May-15	Jun-15	Jul-15	Aug-15	Sep-15	Oct-15	Nov-15	Dec-15	Jan-16	Feb-16	Mar-16
\$ 14,252,302	\$ 13,208,036	\$ 13,617,813	\$ 14,132,241	\$ 12,966,983	\$ 13,080,063	\$ 12,834,574	\$ 10,918,520	\$ 10,776,218	\$ 8,565,866	\$ 4,708,588	\$ 975,553

Table Name: ICC & IHBS Unduplicated Count of Katie A. Subclass Members, By Service Month²

	Apr-15	May-15	Jun-15	Jul-15	Aug-15	Sep-15	Oct-15	Nov-15	Dec-15	Jan-16	Feb-16	Mar-16
ICC	4,171	4,048	4,255	4,303	4,179	4,112	3,989	3,727	3,720	3,100	1,296	209
IHBS	3,332	3,365	3,485	3,557	3,461	3,457	3,338	3,035	2,927	2,379	807	129

Table Name: Average Approved ICC & IHBS Minutes per Unduplicated Katie A. Subclass Member, By Service Month²

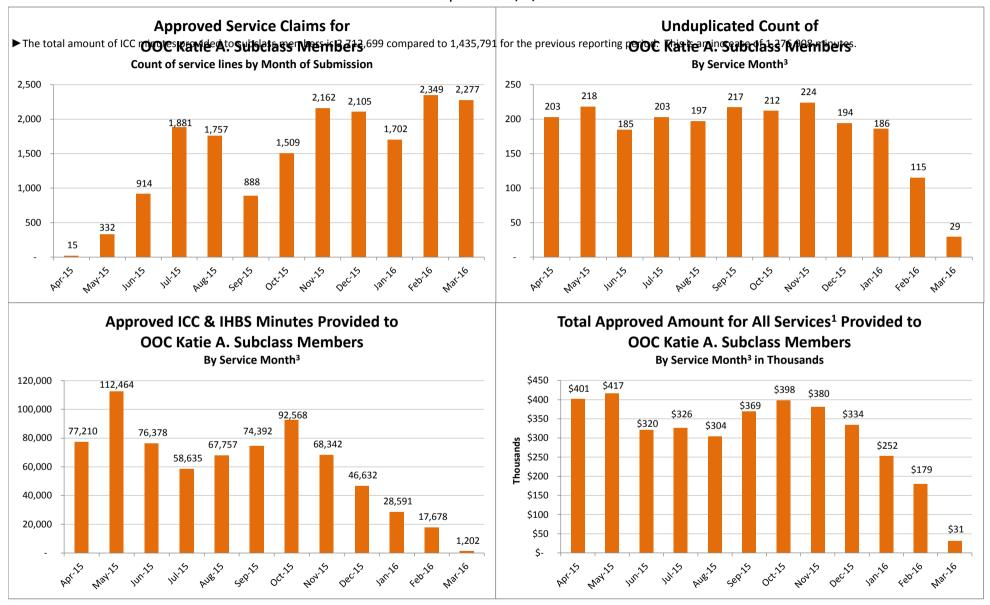
	Apr-15	May-15	Jun-15	Jul-15	Aug-15	Sep-15	Oct-15	Nov-15	Dec-15	Jan-16	Feb-16	Mar-16
ICC	401	366	413	388	383	405	429	422	363	299	246	222
IHBS	596	523	567	471	455	500	592	502	478	392	496	557

¹ All services are defined as any services billed on a claim with a "KTA" Demonstration Project Identifier or ICC, IHBS services.

² Recent service months are affected by claim lag and, in general, do not represent the entire amount of services performed at the time this report is run. Please see the "Notes Updated" section on page 2 of this report for more information on claim lag or systemic issues that may be currently affecting claiming.

SMHS Provided to Katie A. Subclass Members Treated Out of County (OOC)¹ by Month

Procedure Codes H2015 (IHBS)/T1017 (ICC), Modifier HK; And Claims Submitted with DPI Element "KTA" Report Run on 4/21/2016



¹Out of County (OOC) is defined as a claim submitted for a Katie A. Subclass Member where the Medi-Cal county of responsibility differs from the county of service.

² All Services is defined as any services billed on a claim with a "KTA" Demonstration Project Identifier or ICC, IHBS services.

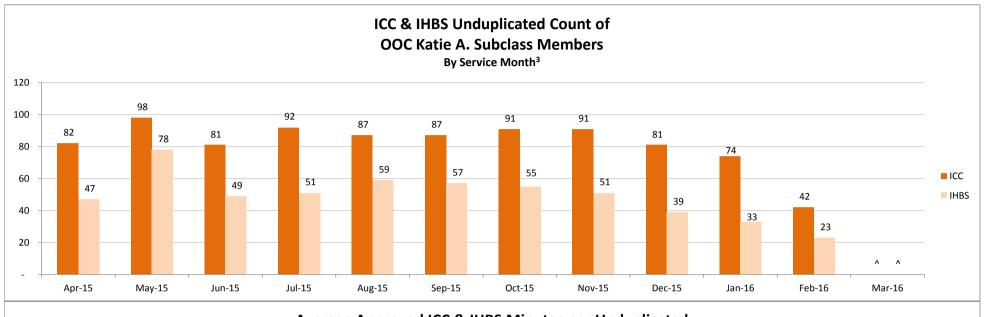
³ Recent service months are affected by claim lag and, in general, do not represent the entire amount of services performed at the time this report is run. Please see the "Notes Updated" section on page 2 of this report for more information on claim lag or systemic issues that may be currently affecting claiming.

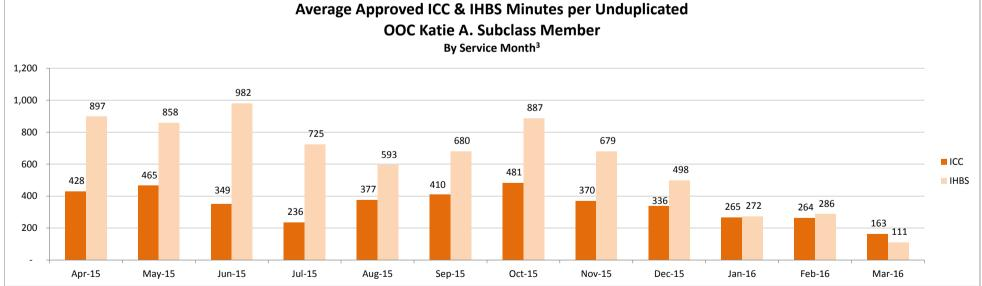
[^] Data has been suppressed to protect patient privacy.

SMHS Provided to Katie A. Subclass Members Treated Out of County (OOC)¹ by Month

Procedure Codes H2015 (IHBS)/T1017 (ICC), Modifier HK; And Claims Submitted with DPI Element "KTA"

Report Run on 4/21/2016





¹Out of County (OOC) is defined as a claim submitted for a Katie A. Subclass Member where the Medi-Cal county of responsibility differs from the county of service.

² All Services is defined as any services billed on a claim with a "KTA" Demonstration Project Identifier or ICC, IHBS services.

³ Recent service months are affected by claim lag and, in general, do not represent the entire amount of services performed at the time this report is run. Please see the "Notes Updated" section on page 2 of this report for more information on claim lag or systemic issues that may be currently affecting claiming.

[^] Data has been suppressed to protect patient privacy.

SMHS Provided to Katie A. Subclass Members Treated Out of County (OOC) by Month

Procedure Codes H2015 (IHBS)/T1017 (ICC), Modifier HK; And
Claims Submitted with DPI Element "KTA"

Report Run on 4/21/2016

Supplemental Accessibility Tables

Table Name: Approved Service Claims for OOC Katie A. Subclass Members, Count of service lines by Month of Submission

Ī	\pr-15	May-15	Jun-15	Jul-15	Aug-15	Sep-15	Oct-15	Nov-15	Dec-15	Jan-16	Feb-16	Mar-16
	15	332	914	1,881	1,757	888	1,509	2,162	2,105	1,702	2,349	2,277

Table Name: Unduplicated Count of OOC Katie A. Subclass Members, By Service Month³

Apr-15	May-15	Jun-15	Jul-15	Aug-15	Sep-15	Oct-15	Nov-15	Dec-15	Jan-16	Feb-16	Mar-16
203	218	185	203	197	217	212	224	194	186	115	29

Table Name: Approved ICC & IHBS Minutes Provided to OOC Katie A. Subclass Members, By Service Month³

Apr-15	May-15	Jun-15	Jul-15	Aug-15	Sep-15	Oct-15	Nov-15	Dec-15	Jan-16	Feb-16	Mar-16
77,210	112,464	76,378	58,635	67,757	74,392	92,568	68,342	46,632	28,591	17,678	1,202

Table Name: Total Approved Amount for All Services² Provided to OOC Katie A. Subclass Members, By Service Month³

Αp	r-15	May-1	15	Jun-15		Jul-15		Aug-1	L5	Sep-1	.5	Oct-	15	Nov-	15	Dec-1	15	Jan-1	.6	Feb-2	16	Mar-1	6
\$	400,866	\$	416,561	\$ 3	320,399	\$ 3	325,558	\$	304,111	\$	369,330	\$	397,977	\$	380,072	\$	334,161	\$	252,437	\$	178,955	\$	31,324

Table Name: ICC & IHBS Unduplicated Count of OOC Katie A. Subclass Members, By Service Month³

	Apr-15	May-15	Jun-15	Jul-15	Aug-15	Sep-15	Oct-15	Nov-15	Dec-15	Jan-16	Feb-16	Mar-16
ICC	82	98	81	92	87	87	91	91	81	74	42	٨
IHBS	47	78	49	51	59	57	55	51	39	33	23	٨

Table Name: Average Approved ICC & IHBS Minutes per Unduplicated OOC Katie A. Subclass Member, By Service Month³

	Apr-15	May-15	Jun-15	Jul-15	Aug-15	Sep-15	Oct-15	Nov-15	Dec-15	Jan-16	Feb-16	Mar-16
ICC	428	465	349	236	377	410	481	370	336	265	264	163
IHBS	897	858	982	725	593	680	887	679	498	272	286	111

¹Out of County (OOC) is defined as a claim submitted for a Katie A. Subclass Member where the Medi-Cal county of responsibility differs from the county of service.

² All Services is defined as any services billed on a claim with a "KTA" Demonstration Project Identifier or ICC, IHBS services.

³ Recent service months are affected by claim lag and, in general, do not represent the entire amount of services performed at the time this report is run. Please see the "Notes Updated" section on page 2 of this report for more information on claim lag or systemic issues that may be currently affecting claiming.

[^] Data has been suppressed to protect patient privacy.

Total Units of SMHS Provided to Katie A. Subclass Members by County of Service

For Service Months April 2015 - March 2016 Report Run on 4/21/2016

#	County Name	Unique Katie A. Subclass Members	Total Approved Amount	IHBS (Minutes)	ICC (Minutes)	Case Management/ Brokerage (Minutes)	Crisis Intervention (Minutes)	Medication Support Services (Minutes)	Mental Health Services (Minutes)	Crisis Stabilization (Hours)	Day Rehabilitation - Full Day (Hours)	Day Treatment Intensive - Full Day (Hours)	Adult Residential Treatment Services (Days)	Crisis Residential Treatment Services (Days)	Hospital Inpatient (Days)	Hospital Inpatient Admin (Days)	Psychiatric Health Facility (Days)
1	Alameda*	609	\$ 9,434,957	243,839	362,731	363,066	6,475	45,737	2,948,295	1,560	۸	٨	-	۸	٨	۸	564
3	Alpine Amador*	23	\$ - \$ 117,656	34,283	15,359	5,537	-	-	3.834	-	-	-	-	-	-	-	-
4	Butte*	144	\$ 1,476,989	194,218	78,372	7,891	3.980	41,577	313,954	۸	^	-	-	-	-	-	-
5	Calaveras*	24	\$ 92,935	۸	8,206	14,850	۸	۸	14,223	-		-	-	٠		-	-
6	Colusa*	16	\$ 92,365	۸	۸	۸	۸	٨	28,085	-	-	-	-	-	-	-	-
7	Contra Costa*	417	\$ 8,811,196	579,266	595,308	526,932	9,650	65,737	2,304,527	1,128	۸	۸	۸	۸	-	-	-
8 9	Del Norte*^ El Dorado*	39	\$ 215,443	34.564	3,107	15.846		٨	48.925	-			_				_
10	Fresno*	597	\$ 4,062,993	131,721	43,762	336,539	1,638	30,056	1,238,291	1,377	-	۸	-		-	-	195
11	Glenn*	36	\$ 260,649	63,190	19,556	5,359	۸	۸	27,928	-		-	-	•		-	-
12	Humboldt*	67		167,167	105,123	10,279	۸	11,049	186,193	۸		-	-		٨	-	-
13 14	Imperial*	110	\$ 663,332	42,777	7,901	2,768	۸	17,932	67,623	-	-	-	-	-	-	-	-
15	Inyo*^ Kern*	197	\$ 1,447,307	35,442	27,143	5,566	6,439	23,340	316,054	443	۸	٨	_	_		_	_
16	Kings*	43	\$ 211,449	28,218	3,179	6,699	۸ ۸	5,611	47.058	-	-	-	-		-	-	-
17	Lake	41		۸	12,416	2,334	-	-	۸	-		-	-	•		-	-
18	Lassen*^																
19	Los Angeles*	4,013	\$ 37,780,698	8,037,589	8,742,221	5,480,556 47.924	3,416	70,933 1.640	5,090,972	-	-	-	-	-	-	-	-
20	Madera* Marin*	175 54	\$ 359,106 \$ 658,507	41,930	10,320 54,101	47,924 36,881	۸	2,955	105,916 80,689	-	-	-	-	-	-	-	-
22	Mariposa*^	34	\$ 038,307	41,530	34,101	30,881		2,333	80,089		-	-	_		-	-	-
23	Mendocino	74	\$ 310,869	90,878	68,984	-	-	-	-	-		-	-	•		-	-
24	Merced*	120	\$ 664,928	۸	32,786	15,418	۸	٨	99,700	-	-	-	-	-	-	-	-
25	Modoc*^																
26 27	Mono*^ Monterey	334	\$ 1,841,495	286,282	548,338	_	_			_	_	_	_	_	_	_	_
28	Napa*	33	\$ 338,509	۸ ۸	24.618	6.824	۸	2.581	38.270	-	-	-	-		-	-	-
29	Nevada*	51	\$ 375,881	17,145	19,686	28,473	۸	3,339	90,277	-		-	-	•		-	-
30	Orange*	1,084	\$ 5,764,346	138,184	245,566	247,396	32,808	94,342	1,348,199	۸		-	-		-	-	-
31	Placer*	46	\$ 230,347	۸	6,748	3,791	۸	۸	71,738	-	-	-	-	-	-	-	-
32	Plumas*^ Riverside*	1,547	\$ 5,154,644	343,766	332,721	415,800	5,686	96,344	1,659,025		۸	٨	-				_
34	Sacramento*	491	\$ 2,466,817	417,394	555,860	1,231,220	۸ م	345,034	1,930,902	-	-	-	-	-	-	-	-
35	San Benito*^			İ													
36	San Bernardino*	876	\$ 6,093,246	1,127,823	805,621	341,344	9,549	76,261	2,190,142	143	۸	۸	-	-	۸	-	۸
37 38	San Diego*	919	\$ 9,595,322	217,963	675,919	159,690	4,338	151,317	1,086,264	821	163,256	۸	-	۸	۸	-	۸
39	San Francisco* San Joaquin*	282 301	\$ 9,900,357 \$ 1,708,284	1,956,039 105,034	732,677 128,357	493,645 121,652	10,138	13,616 34,323	1,794,849 435.044	۸	-	-	-	^	-	-	^
40	San Luis Obispo*	160	\$ 3,479,225	805,860	212,467	63,230	5,901	35,749	429,666	-	-	٨	-	-		-	۸
41	San Mateo*	107	\$ 1,485,904	95,900	56,183	18,597	۸	16,668	184,290	٨	-	٨	-	-	-	-	-
42	Santa Barbara*	178	\$ 2,130,493	119,819	197,131	96,375	7,097	43,059	575,129	-	-	-	-	^	-	-	-
43	Santa Clara* Santa Cruz*	505	\$ 2,278,546	1,039,547	731,057	534,762 43.769	- ^	-	555,300 174,460	-	-	^	-	-	-	-	-
45	Santa Cruz* Shasta*	109 81	\$ 1,368,818 \$ 906,690	254,839 23,313	86,110 93,184	43,769 31,748	^	15,792	174,460	-	^	٨	-	-	-	-	-
46	Sierra**	- 61		-	-	-	-	-	140,910	-	-	-	-	-	-	-	-
47	Siskiyou*	37	\$ 142,627	11,745	8,560	4,914	-	٨	18,367	-	-	-	-		-	-	-
48	Solano*	123	\$ 1,758,646	102,768	76,092	20,638	۸	7,592	288,558	۸	۸	۸	-	-	-	-	-
49 50	Sonoma Stanislaus*	84 135		33,646 33.130	23,892	1,854 52.382	- 3.313	12.509	29,655 464,226	-	-	-	-	-	-	-	-
50	Stanislaus* Sutter***	135	, , , , ,	33,130	30,727	52,382	3,313	12,509	464,226	-		^ -	-	-	-	-	-
52	Tehama	28	Ÿ	-	3,765	3,765	-	-	-	-	-	-	-	-	-	-	-
53	Trinity*	43	\$ 73,250	-	-	۸	-	۸	30,055	-	-	-	-		-	-	-
54	Tulare*	128	\$ 1,020,617	109,213	71,748	57,444	2,733	19,674	188,367	-	-	-	-	-	-	-	-
55	Tuolomne*^	225	¢ 4.000.470	455.000	74.750	62.247	^	22.000	260 750								
56 57	Ventura* Yolo*	225 28	\$ 1,606,472 \$ 109,693	155,023	71,760 156,891	62,017	-	33,998 19,200	369,750 159,605	-		^	-	-	-	-	-
58	Sutter/Yuba*	37		^	130,031	32,123	^	10,621	48,242	-	-	-	-	-	-	-	-
	Statewide^^	14,826		17,392,711	16,112,448	10,980,145	134,683	1,362,172	27,270,151	6,383	170,974	28,986	۸	۸	129	۸	1,330

 $[\]hbox{\it *Counties currently submitting claims with the 'KTA' Demonstration Project Identifier}.$

^{**} Sierra - There is no data listed for Sierra County (Code 46) because Placer County (Code 31) acts as the MHP for both counties and submits service claims for Medi-Cal beneficiaries in both counties.

^{***} Sutter - There is no data listed for Sutter County (Code 51) because Sutter/Yuba is a combined MHP pursuant to the joint powers agreement between those two counties. All Medi-Cal specialty mental health services claims for Medi-Cal beneficiaries in both counties are submitted under Yuba County's code (Code 58).

[^] Data in the cells have been suppressed to protect patient privacy.

^{^^} The Statewide totals shown reflect the actual Statewide totals and incorporates any County data that may have been suppressed.

Total Approved Amounts of SMHS Provided to Katie A. Subclass Members by County of Service

For Service Months April 2015 - March 2016 Report Run on 4/21/2016

#	County Name	Unique Katie A. Subclass Members	Total Approved Amount	IHBS	ıcc	Case Management/ Brokerage	Crisis Intervention	Medication Support Services	Mental Health Services	Crisis Stabilization	Day Rehabilitation	Day Treatment Intensive	Adult Residential Treatment Services	Crisis Residential Treatment Services	Hospital Inpatient	Hospital Inpatient Admin	Psychiatric Health Facility
1	Alameda*	609	\$ 9,434,957	\$ 573,518			\$ 23,459	\$ 185,347	\$ 7,123,755	\$ 155,076	۸	۸	\$ -	٨	۸	۸	\$ 439,908
2	Alpine	-	\$ -	\$ -	т	\$ -	\$ -	\$ -	\$ -	\$ -	\$ -	\$ -	\$ -	\$ -	\$ -	\$ -	\$ -
3	Amador* Butte*	23	\$ 117,656 \$ 1,476,989	\$ 68,567 \$ 388,995	\$ 30,718 \$ 150,775	\$ 11,073 \$ 14,940	\$ 13,082	\$ 180,432	\$ 9,394 \$ 704,200	۰ ۸	۸ -	\$ -	\$ -	\$ -	\$ -	\$ -	\$ -
5	Calaveras*	24		۸ ۵۵۵,۶۶۶	\$ 17,984		λ 15,062	۸ ۱۵۵,432	\$ 36.509	\$ -	\$ -	\$ -		т	\$ -	•	\$ -
6	Colusa*	16	\$ 92,365	۸	۸ ۸	۸ ۸	۸	٨	\$ 73,301	\$ -	\$ -		\$ -		\$ -		\$ -
7	Contra Costa*	417	\$ 8,811,196	\$ 1,567,397	\$ 1,073,497	\$ 962,502	\$ 45,716	\$ 314,136	\$ 5,745,442	\$ 121,488	٨	۸	٨	٨	\$ -	\$ -	\$ -
8	Del Norte*^																
9 10	El Dorado*	39 : 597 :	\$ 215,443 \$ 4,062,993	\$ 73,583 \$ 323,840		\$ 33,291 \$ 651,047	\$ - \$ 6,627	\$ 158,624	\$ 102,302 \$ 3,016,557	\$ - \$ 78,244	\$ -	\$ -	\$ -	\$ -	\$ -	\$ -	\$ - \$ 114,837
11	Fresno* Glenn*	36	\$ 4,062,993	\$ 323,840		\$ 651,047	\$ 6,627 ^	\$ 158,624 ^	\$ 3,016,557		\$ -	, , , , , , , , , , , , , , , , , , ,	\$ -	\$ -	\$ -	\$ -	\$ 114,837
12	Humboldt*	67		\$ 436,298	\$ 225,420	\$ 22,100	۸	\$ 46,804	\$ 497,494	۸	\$ -	\$ -	Š -	\$ -	^	\$ -	\$ -
13	Imperial*	110	\$ 663,332	\$ 182,384	\$ 25,678	\$ 9,312	۸	\$ 143,485	\$ 294,544	\$ -	\$ -	\$ -	\$ -	\$ -	\$ -	\$ -	\$ -
14	Inyo*^														<u> </u>		
15	Kern*	197	\$ 1,447,307	\$ 115,994	\$ 69,417	\$ 13,516	\$ 27,205	\$ 141,927	\$ 991,213	\$ 30,252	۸	۸	\$ -	\$ -	\$ -	\$ -	\$ -
16 17	Kings* Lake	43	\$ 211,449 \$ 40,794	\$ 66,281	\$ 5,458 \$ 24,677	\$ 11,865 \$ 4,632	۸ د	\$ 23,353	\$ 100,717	\$ -	\$ -	\$ -	\$ -	\$ -	\$ -	\$ -	\$ -
18	Lassen*^	41	Ş 40,7 <i>9</i> 4		\$ 24,077	ý 4,032	, -	· -		· -	· -	· -	, -	- ب	, -	-	, -
19	Los Angeles*	4,013	\$ 37,780,698	\$ 18,919,971	\$ 15,719,029	\$ 9,680,727	\$ 11,635	\$ 340,864	\$ 12,136,840	\$ -	\$ -	\$ -	\$ -	\$ -	\$ -	\$ -	\$ -
20	Madera*	175	\$ 359,106	\$ -	\$ 20,124	\$ 93,452	۸	\$ 6,506	\$ 235,944	\$ -	\$ -	\$ -	\$ -	\$ -	\$ -	\$ -	\$ -
21	Marin*	54	\$ 658,507	\$ 107,043	\$ 180,906	\$ 103,846	۸	\$ 31,657	\$ 328,393	٨	\$ -	\$ -	\$ -	\$ -	\$ -	\$ -	\$ -
22	Mariposa*^ Mendocino	74	\$ 310,869	\$ 184,536	\$ 126,333	ć	¢	ć	ć	ć	ć	ć	\$ -	ć	¢	ć	\$ -
24	Merced*	120	\$ 664,928	λ 184,530 Λ	\$ 120,333	\$ 57,827	۸ -	۸ -	\$ 420,969	\$ -	\$ -	\$ -	\$ -	\$ -	\$ -	\$ -	\$ -
25	Modoc*^	120	Ç 001,320		ψ 120,320	ψ 31,021			, 120,303	Ÿ.	Ť	Y	Ţ.	Ÿ	Ŷ	ų.	Ÿ
26	Mono*^																
27	Monterey	334	\$ 1,841,495	\$ 766,224	\$ 1,075,271	\$ -	\$ -	\$ -	\$ -	\$ -	\$ -	\$ -	\$ -	\$ -	\$ -	\$ -	\$ -
28 29	Napa* Nevada*	33 5 51	\$ 338,509 \$ 375,881	\$ 41,627	\$ 114,694 \$ 39,219	\$ 34,789 \$ 56.822	^	\$ 17,025 \$ 16,092	\$ 131,548 \$ 228,992	\$ -	\$ -	\$ - \$ -	\$ -	\$ -	\$ -	\$ -	\$ - \$ -
30	Orange*	1,084	\$ 5,764,346	\$ 274,194		\$ 595,536	\$ 172,843			۸ -	\$ -	<u> </u>	\$ -	Y	\$ -	, '	\$ -
31	Placer*	46	\$ 230,347	^	\$ 19,088	\$ 6,447	^	۸ ۸	\$ 178,486	\$ -	\$ -	\$ -	\$ -	\$ -	\$ -	т	\$ -
32	Plumas*^																
33	Riverside*	1,547	\$ 5,154,644	\$ 562,972	\$ 500,003	\$ 854,416	\$ 18,210	\$ 457,233	\$ 2,870,804	\$ -	۸	۸	\$ -	\$ -	\$ -	\$ -	\$ -
34 35	Sacramento* San Benito*^	491	\$ 2,466,817	\$ 291,654	\$ 305,018	\$ 572,231	۸	\$ 175,681	\$ 1,285,851	\$ -	\$ -	\$ -	\$ -	\$ -	\$ -	\$ -	\$ -
36	San Bernardino*	876	\$ 6,093,246	\$ 1,744,739	\$ 575,463	\$ 352,071	\$ 33,252	\$ 242,762	\$ 3,357,419	\$ 12,905	۸	٨	\$ -	\$ -	٨	ς -	۸
37	San Diego*	919	\$ 9,595,322	\$ 591,714		\$ 331,562	\$ 17,799	\$ 748,657	\$ 2,830,814	\$ 46,177	\$ 3,729,979	۸	\$ -	۸	۸	\$ -	۸
38	San Francisco*	282	\$ 9,900,357		\$ 1,773,834	\$ 1,201,658	۸	\$ 77,542		\$ -	۸	\$ -	\$ -	\$ -	\$ -	\$ -	\$ -
39	San Joaquin*	301	\$ 1,708,284	\$ 224,159	\$ 191,884	\$ 196,865	\$ 26,071	\$ 171,596	\$ 943,260	^	\$ -	۸	\$ -	٨	\$ -	\$ -	۸
40	San Luis Obispo* San Mateo*	160	\$ 3,479,225 \$ 1,485,904	\$ 1,608,920 \$ 238,715	,	\$ 170,586 \$ 57,936	\$ 14,609	\$ 179,267 \$ 114,454	\$ 1,133,319 \$ 610,497	\$ -	\$ -	٨	\$ -	\$ -	\$ - \$ -	\$ -	^ ·
41	San Mateo* Santa Barbara*	178	\$ 1,485,904 \$ 2,130,493				\$ 27.989			\$ -	\$ -	\$ -	\$ -	λ -	š -	т	\$ -
43	Santa Clara*	505	\$ 2,278,546	\$ 1,484,603		\$ 565,172	\$ -	\$ -	\$ 737,479	\$ -	\$ -	\$ -	\$ -	\$ -	\$ -		\$ -
44	Santa Cruz*	109	\$ 1,368,818	\$ 693,592	\$ 210,979	\$ 111,028	^	۸	\$ 397,408	\$ -	\$ -	^	\$ -	\$ -	\$ -	\$ -	\$ -
45	Shasta*	81		\$ 76,193			^	\$ 57,228			٨	^		т	\$ -		\$ -
46 47	Sierra**	37		\$ -		\$ - \$ 14,707	\$ -	\$ -	\$ - \$ 66,670	\$ -	\$ -		\$ -		\$ -		\$ -
47	Siskiyou* Solano*	123	\$ 142,627 \$ 1,758,646	\$ 45,092 \$ 272,645		\$ 14,707 \$ 57.400	۰ ۸	\$ 53.415		λ -	۸ -	γ -	\$ -	\$ -	\$ -		\$ -
49	Sonoma	84		\$ 63,920		\$ 2,358	\$ -	\$ -	\$ 56,028	\$ -	\$ -	\$ -	\$ -	\$ -	\$ -	7	\$ -
50	Stanislaus*	135		\$ 84,411			\$ 14,664	\$ 67,068		\$ -	٨	٨	\$ -	\$ -	\$ -		\$ -
51	Sutter***		Y	\$ -	Ÿ	\$ -	\$ -	\$ -	\$ -	\$ -	\$ -	\$ -	\$ -	\$ -	\$ -	т	\$ -
52	Tehama	28			\$ 6,817	\$ 6,817	\$ -	\$ -	\$ -	\$ -	\$ -	\$ -	\$ -	7	\$ -		\$ -
53 54	Trinity* Tulare*	128		\$ - \$ 255,236		\$ 104,160	\$ -		\$ 68,594 \$ 439,273		\$ -		\$ -		\$ - \$ -		\$ -
55	Tuolomne*^	120	1,020,017	233,230	7 130,773	7 104,100	7 5,149	9 03,031	453,473	· -	-	-	· -	-	-	· -	· -
56	Ventura*	225	\$ 1,606,472	\$ 311,790	\$ 130,142	\$ 109,969	۸	\$ 158,122	\$ 895,984	\$ -	\$ -	\$ -	\$ -	\$ -	\$ -	\$ -	\$ -
57	Yolo*	28	\$ 109,693	۸	\$ 11,310	۸	\$ -	\$ 6,947		\$ -	\$ -	۸	\$ -	\$ -	\$ -	\$ -	\$ -
58	Sutter/Yuba*	37		۸	۸	\$ 94,233	۸	\$ 74,710	\$ 184,169	\$ -	\$ -	\$ -	\$ -	\$ -	\$ -	\$ -	\$ -
	tatewide^^	14,826	\$ 130,036,758	39,939,847	28,089,619	18,345,868	538,472	5,002,588	61,841,005	534,867	3,873,103	1,153,022	۸	۸	185,165	۸	841,848

 $[\]hbox{\it *Counties currently submitting claims with the 'KTA' Demonstration Project Identifier}.$

^{**} Sierra - There is no data listed for Sierra County (Code 46) because Placer County (Code 31) acts as the MHP for both counties and submits service claims for Medi-Cal beneficiaries in both counties.

^{***} Sutter - There is no data listed for Sutter County (Code 51) because Sutter/Yuba is a combined MHP pursuant to the joint powers agreement between those two counties. All Medi-Cal specialty mental health services claims for Medi-Cal beneficiaries in both counties are submitted under Yuba County's code (Code 58).

[^] Data in the cells have been suppressed to protect patient privacy.

^{^^} The Statewide totals shown reflect the actual Statewide totals and incorporates any County data that may have been suppressed.

Unique Katie A. Subclass Member Count by Type of SMHS Provided by County of Service

For Service Months April 2015 - March 2016 Report Run on 4/21/2016

1 Alam 2 Alp 3 Ama 4 But 5 Calav 6 Colu. 7 Contra 8 Del No 9 El Dor 10 Fres 11 Glei 12 Humb 13 Impe 14 Inya 15 Ker 16 Kin 17 La 18 Lasse 19 Los An 20 Mad 21 Mai	ine dor* te* erras* usa* Costa* prorte*^ nor* nor* nor* nor* nor* nor* nor* nor*	609 \$ - \$ \$ 23 \$ 144 \$ 24 \$ 16 \$ 417 \$ 39 \$ 597 \$ 36 \$ 67 \$ 110 \$ 197 \$ 43 \$ 41 \$ 4,013 \$ 175 \$ 54 \$	9,434,957 117,656 1,476,989 92,335 92,365 8,811,196 215,443 4,062,93 260,649 1,255,845 663,332 1,447,307 211,449 40,794 40,794 37,780,698 359,106	113 17 61 ^ 131 17 163 32 15 101 69 22 ^ 3,666	247 211 86 16 ^ 358 29 127 28 54 36 108 22 40	388	35 13 - 35 - 35 - 16 25	140	13 116 23 15 354 37 37 37 545	- - - - - 37 - - - - - - - - - - - - - -	^ · · · · · · · · · · · · · · · · · · ·	^		^			17
3 Ama 4 But 5 Calav 6 Col. 7 Contra 8 Del No. 9 El Doi 10 Fres 11 Glei 12 Humb 13 Impe 14 Inyo 15 Ker 16 Kin 17 La 18 Lassa 19 Los An 20 Mad	dor* te* eras* ssa* Costa* orte* no* no* no* no* no* no* no* no* no* no	144 \$ 24 \$ 16 \$ 3	1,476,989 92,935 92,365 8,811,196 215,443 4,062,993 260,649 1,255,845 663,332 1,447,307 211,449 40,794 37,780,698 359,106	17 61 ^ 131 17 163 32 15 101 69 22 ^	21 86 16 ^ 358 29 127 28 54 36	38 18 379 35 451 21 28 27	13 ^ ^ 35 - 16 ^ ^	43 ^ 135 ^ 204 ^ 23 77	116 23 15 354 37 545 31 65	- - - 37 - - 50	- - - - -	- - - - - -	- - - - - -	- - - - -	- - - - - - - - -	-	
4 But 5 Calava 6 Colu. 7 Contra 8 Del No 9 El Don 10 Fres 11 Glei 12 Humb 13 Impe 15 Ker 16 Kin, 17 La 18 Lasss 19 Los An 20 Mad	te* eras* usa* Costa* orte*^ rado* nno* nno* nno* nni* poldt* priral* p*^ orte* p*^ m* gs* ke enn*^ geles* era* ini* osa*^	144 \$ 24 \$ 16 \$ 3	1,476,989 92,935 92,365 8,811,196 215,443 4,062,993 260,649 1,255,845 663,332 1,447,307 211,449 40,794 37,780,698 359,106	61 ^ 131 17 163 32 15 101 69 22 ^	86 16 ^ 358 29 127 28 54 36	38 18 379 35 451 21 28 27	13 ^ ^ 35 - 16 ^ ^	43 ^ 135 ^ 204 ^ 23 77	116 23 15 354 37 545 31 65	- - - 37 - - 50	- - - - -	- - - - - -	- - - -	- - - - -	- - - - - - -	-	
5 Calav 6 Colu 7 Contra 8 Del Nc 9 El Doi 10 Fres 11 Glei 12 Humb 13 Impe 14 Inyue 15 Ker 16 Kin 17 La 18 Lass 19 Los An 20 Mad	eras* ssa* Costa* orte*^ rado* nn* ooldt* rrial* p*^ rn* gs* ke en*^ geles* era* rin* oosa*^	24 \$ \$ 16 \$ \$ 16 \$ \$ 417 \$ \$ \$ 417 \$ \$ \$ 417 \$ \$ \$ 417 \$ \$ \$ 417 \$ \$ \$ 417 \$ \$ \$ 417 \$ \$ \$ 417 \$ \$ \$ 417 \$ \$ \$ 417 \$ \$ \$ 417 \$ \$ \$ 417 \$ \$ \$ 417 \$ \$ \$ 417 \$ \$ \$ 417 \$ \$ \$ 417 \$ \$ \$ 417 \$ \$ \$ \$ 417 \$ \$ \$ \$ 417 \$ \$ \$ \$ 417 \$ \$ \$ \$ 417 \$ \$ \$ \$ 417 \$ \$ \$ \$ 417 \$ \$ \$ \$ 417 \$ \$ \$ \$ 417 \$ \$ \$ \$ 417 \$ \$ \$ \$ 417 \$ \$ \$ \$ 417 \$ \$ \$ \$ 417 \$ \$ \$ \$ 417 \$ \$ \$ \$ 417 \$ \$ \$ \$ 417 \$ \$ \$ \$ 417 \$ \$ \$ \$ \$ 417 \$ \$ \$ \$ \$ 417 \$ \$ \$ \$ \$ 417 \$ \$ \$ \$ \$ 417 \$ \$ \$ \$ \$ 417 \$ \$ \$ \$ \$ 417 \$ \$ \$ \$ \$ 417 \$ \$ \$ \$ \$ 417 \$ \$ \$ \$ \$ 417 \$ \$ \$ \$ \$ \$ 417 \$ \$ \$ \$ \$ 417 \$ \$ \$ \$ \$ 417 \$ \$ \$ \$ \$ \$ 417 \$ \$ \$ \$ \$ 417 \$ \$ \$ \$ \$ \$ 417 \$ \$ \$ \$ \$ 417 \$ \$ \$ \$ \$ \$ 417 \$ \$ \$ \$ \$ \$ 417 \$ \$ \$ \$ \$ \$ 417 \$ \$ \$ \$ \$ \$ 417 \$ \$ \$ \$ \$ \$ 417 \$ \$ \$ \$ \$ \$ 417 \$ \$ \$ \$ \$ \$ 417 \$ \$ \$ \$ \$ \$ 417 \$ \$ \$ \$ \$ \$ 417 \$ \$ \$ \$ \$ \$ 417 \$ \$ \$ \$ \$ \$ 417 \$ \$ \$ \$ \$ \$ 417 \$ \$ \$ \$ \$ \$ 417 \$ \$ \$ \$ \$ \$ 417 \$ \$ \$ \$ \$ \$ 417 \$ \$ \$ \$ \$ \$ 417 \$ \$ \$ \$ \$ \$ \$ 417 \$ \$ \$ \$ \$ \$ 417 \$ \$ \$ \$ \$ \$ \$ 417 \$ \$ \$ \$ \$ \$ \$ 417 \$ \$ \$ \$ \$ \$ \$ \$ 417 \$ \$ \$ \$ \$ \$ \$ \$ \$ \$ \$ \$ \$ \$ \$ \$ \$ \$ \$	92,935 92,365 8,811,196 215,443 4,062,993 260,649 1,255,845 663,332 1,447,307 211,449 40,794 37,780,698 359,106	131 17 163 32 15 101 69 22	16 358 29 127 28 54 36 108 22	18 379 35 451 21 28 27 34 33	, 35 - 16 , ,	^ 135 ^ 204 ^ 23 77	23 15 354 37 545 31 65	- - 37 - 50		- - - - - -	- - - -	- - - - -	- - - - - -	-	- - - - 18
6 Columber Columber	Saa* Costa* Cos	16 \$ \$ 417 \$ \$ \$ 417 \$ \$ \$ \$ \$ \$ \$ \$ \$ \$ \$ \$ \$ \$ \$ \$ \$ \$ \$	92,365 8,811,196 215,443 4,062,993 260,649 1,255,845 663,332 1,447,307 211,449 40,794 37,780,698 359,106	17 163 32 15 101 69 22	358 29 127 28 54 36	35 451 21 28 27 34 33	35 - 16 ^ ^	135 ^ 204 ^ 23 77	15 354 37 545 31 65	- 37 - 50 -		-	-	-	- - - - -	-	- 18
8 Del No 9 El Doi 10 Fres 11 Glei 12 Humb 13 Impe 15 Ker 16 Kin, 17 La 18 Lassx 19 Los An 20 Mad	orte*^ rado* nno* nnn* oldt* erial* y*^ rnn* gs* ke enn*^ geles* era* rini* osa*^	39 \$ 597 \$ 36 \$ 67 \$ 110 \$ 197 \$ 43 \$ 41 \$ 4,013 \$ 175 \$	215,443 4,062,993 260,649 1,255,845 663,332 1,447,307 211,449 40,794 37,780,698 359,106	17 163 32 15 101 69 22	29 127 28 54 36 108 22	35 451 21 28 27 34 33		^ 204 ^ 23 77	37 545 31 65	- 50 -		-	-	-	- - - -	-	- - 18
9 El Doi 10 Fres 11 Glei 12 Humb 13 Impe 14 Inyue 15 Ker 16 Kin 17 La 18 Lasss 19 Los An 20 Mad	rado*	597 \$ 36 \$ 67 \$ 110 \$ 197 \$ 43 \$ 41 \$ 4,013 \$ 175 \$	4,062,993 260,649 1,255,845 663,332 1,447,307 211,449 40,794 37,780,698 359,106	163 32 15 101 69 22	127 28 54 36 108 22	451 21 28 27 34 33	A A	204 ^ 23 77	545 31 65	50	-	-	-	-	- - - ^	-	- 18 -
10 Fres 11 Gleie 12 Humbt 13 Impe 14 Inye 15 Ker 16 Kin 17 La 18 Lasse 19 Los An 20 Mad	no* nn* poldt* prial* p	597 \$ 36 \$ 67 \$ 110 \$ 197 \$ 43 \$ 41 \$ 4,013 \$ 175 \$	4,062,993 260,649 1,255,845 663,332 1,447,307 211,449 40,794 37,780,698 359,106	163 32 15 101 69 22	127 28 54 36 108 22	451 21 28 27 34 33	A A	204 ^ 23 77	545 31 65	50	-	-	-	-	- - -	-	- 18 -
11 Glei 12 Humb 13 Impe 14 Inye 15 Ker 16 Kin 17 La 18 Lasse 19 Los An 20 Mad	nn* poldt* poldt* p*^ p*^ m* gs* ke en*^ geles* era* posa*^	36 \$ 67 \$ 110 \$ 197 \$ 43 \$ 41 \$ 175 \$	260,649 1,255,845 663,332 1,447,307 211,449 40,794 37,780,698 359,106	32 15 101 69 22	28 54 36 108 22	21 28 27 34 33	A A	^ 23 77	31 65	- ^	-		-	-	- ^	-	-
12 Humb 13 Impe 14 Inyo 15 Ker 16 Kin 17 La 18 Lasse 19 Los An 20 Mad	rial* ** ** ** gs* ke en* geles* erra* rin* osa*	67 \$ 110 \$ 197 \$ 43 \$ 41 \$ 4,013 \$ 175 \$	1,255,845 663,332 1,447,307 211,449 40,794 37,780,698 359,106	15 101 69 22	54 36 108 22	27 34 33	۸	77	65	۸	-				۸	-	-
14 Inyu 15 Ker 16 Kin 17 La 18 Lasse 19 Los An 20 Mad	o*^ m* gs* ke en*^ geles* era* inin* osa*^	197 \$ 43 \$ 41 \$ 4,013 \$ 175 \$	1,447,307 211,449 40,794 37,780,698 359,106	69 22	108 22	34 33			92	-	-		_			_	
15 Ker 16 Kin 17 La 18 Lasse 19 Los An 20 Mad	rn* gs* ke en*^ geles* era* rin* osa*^	43 \$ 41 \$ 4,013 \$ 175 \$	211,449 40,794 37,780,698 359,106	^	22	33	25					-	-		-		-
16 Kinj 17 La 18 Lasse 19 Los An 20 Mad	gs* ke en*^ geles* era* ini*	43 \$ 41 \$ 4,013 \$ 175 \$	211,449 40,794 37,780,698 359,106	^	22	33	25										
17 La 18 Lasse 19 Los An 20 Mad	ke en*^ geles* era* rin* osa*^	41 \$ 4,013 \$ 175 \$	37,780,698 359,106	۸			۸	99 16	182 42		۸	۸	-	-	-	-	-
18 Lasse 19 Los An 20 Mad	en*^ geles* era* rin* osa*^	4,013 \$ 175 \$	37,780,698 359,106	3,666	40	20		- 16	^	-	<u> </u>	-	-		-	-	-
19 Los An20 Mad	geles* era* rin* osa*^	175 \$	359,106	3,666		20											
	rin* osa*^				3,550	2,832	22	88	3,356	-	-		-	-	-	-	-
21 Mai	osa*^	54 \$		-	12	106	٨	13			-	-	-	-	-	-	-
			658,507	18	39	49	۸	13	52	۸		-	-	-	-	-	-
		74 \$	310,869	61	65				-				-				
24 Merd		120 \$	664,928	V 01	42	54	۸	^	115	-	<u>_</u>	-	-		-	-	
25 Mod		120 0	001,320			3.			110								
26 Mon	10*^																ĺ
27 Mont		334 \$	1,841,495	214	269	-	-	-	-	-	-	-	-	-	-	-	-
28 Nar		33 \$	338,509	^	16	20 42	۸	13			-		-	-	-	-	-
 29 Neva 30 Oran 		51 \$ 1,084 \$	375,881 5,764,346	17 108	35 278	545	110	12 238	1,051		-	-	-	-	-	-	-
31 Plac		46 \$	230,347	۸ 106	26	12	۸ 110	Λ	36			-	-	-	-	-	-
32 Plum		10 9	230,317		20				30								
33 River	side*	1,547 \$	5,154,644	233	658	562	34	504	1,300		٨	۸	-	-	-	-	-
34 Sacram		491 \$	2,466,817	187	319	433	٨	232	431	-	<u> </u>	-	-	<u> </u>	-	-	-
35 San Berr 36 San Berr		076 6	6.003.346	470	640	542	25	302	786	12	٨	^			^		^
37 San Berr		876 \$ 919 \$	6,093,246 9,595,322	244	619 590	542 419	35 35		786		272	^	-		^	-	^
38 San Fra		282 \$	9,900,357	224	222	236	۸ م	31			۸ ۸	-	-	-	-	-	-
39 San Joa		301 \$	1,708,284	75	152	263	31	114	256		-	۸	-	۸	-	-	۸
40 San Luis		160 \$	3,479,225	108	138	126	19	62			-	۸	-	-	-	-	۸
41 San M		107 \$	1,485,904	43	80	50	۸	38			-	۸	-	-	-	-	-
42 Santa B		178 \$ 505 \$	2,130,493 2,278,546	54 424	136 497	145 393	19	83	155 322			-	-	Λ	-	-	-
43 Santa 44 Santa		109 \$	1,368,818	102	77	72	۸	^	80		-	^	-	-	-	-	
45 Sha		81 \$	906,690	30	67	58	۸	49			٨	۸	-	-	-	-	-
46 Sieri	ra**	- \$	-	-	-	-	-	-	-	-	-	-	-	-	-	-	-
47 Siskiy		37 \$	142,627	19	20	23	-	۸	35		-	-	-	-	-	-	-
48 Sola		123 \$	1,758,646	37	82	75	۸	34			٨	۸	-	-	-	-	-
49 Sono 50 Stanis		84 \$ 135 \$	97,617	55 31	73 41	33 77	- 14	- 71	46 124		Α	^	-	-	-	-	-
51 Sutte		- \$	1,332,107	- 31	-	-	-	- /1	-	-	-	-	-	-	-	-	-
	ama	28 \$	6,817	-	28	28	-	-	-	-	-	-	-	-	-	-	-
53 Trin		43 \$	73,250	-	-	۸	-	۸	43		-	-	-	-	-	-	-
54 Tula		128 \$	1,020,617	59	112	98	12	48	118	-	-	-	-		-	-	-
55 Tuolor		225 +	4.505.475				٨										
56 Vent 57 Yol		225 \$ 28 \$	1,606,472 109,693	85	146 12	112	Λ	49 13			-	^	-	-	-	-	-
58 Sutter/		37 \$	384,686	۸	۸ 12	31	٨	24			-	-	-	-	-	-	-
Statewide		14,826 \$	/	7,381	9,614	8,974	534	3,278	12,299		290	59	۸	۸	18	۸	49

 $[\]hbox{\it *Counties currently submitting claims with the 'KTA' Demonstration Project Identifier}.$

^{**} Sierra - There is no data listed for Sierra County (Code 46) because Placer County (Code 31) acts as the MHP for both counties and submits service claims for Medi-Cal beneficiaries in both counties.

^{***} Sutter - There is no data listed for Sutter County (Code 51) because Sutter/Yuba is a combined MHP pursuant to the joint powers agreement between those two counties. All Medi-Cal specialty mental health services claims for Medi-Cal beneficiaries in both counties are submitted under Yuba County's code (Code 58).

[^] Data in the cells have been suppressed to protect patient privacy.

^{^^} The Statewide totals shown reflect the actual Statewide totals and incorporates any County data that may have been suppressed.

Katie A. Services Report Technical Definitions

Data Source:

Short Doyle Medi-Cal II (SD2), Copy of Production Database

Methodology:

- 1. The SD2 Copy of Production Database is queried for Payer Claim Control Numbers (ID numbers that are unique to each service line) found with a Demonstration Project Identifier (DPI) value set to "KTA" and/or claimed with Intensive Care Coordination (T1017, HK) or Intensive Home Based Services (H2015, HK) services
- 2. The query filters out voided, replaced, and denied claims

Variables, Assumptions, and Limitations:

- 1. This report defines the subclass as the total number of youth linked to claims with a DPI of "KTA" or claims billed with either Intensive Care Coordination or Intensive Home Based Services that were adjudicated and approved through the SDMC claiming system
- 2. Not all counties have implemented the "KTA" claim indicator so their claims may be under reported for services other than ICC and IHBS
- **3.** While this report provides information on a county by county basis, it does not provide information regarding the factors that lead to possible differences among counties in their implementation of ICC and IHBS and provision of other Specialty Mental Health Services (SMHS) to subclass members
- **4.** Claims were being denied due to use of a secondary modifier with ICC and IHBS claims. A SDMC system change was implemented on 5/30/14 to correct this and Counties are in the process of submitting replacement claims
 - · These service modifiers indicated Telephone or Community
 - \cdot $\;$ The claiming policy has been updated as follows:
 - "ICC and IHBS should be provided in the community and may be provided via telehealth and telephone in instances consistent with TCM and Mental Health Services. Activities unique to ICC and IHBS, such as the Children and Family Team, should be performed face to face as often as possible to address the needs of the child and achieve the level of intensity that these services require."
- 5. Claim lag: In the Short Doyle Medi-Cal II data system, there is typically claim lag between claim approval and the month of service, so the more recent month totals are typically less than older service month totals