# Katie A. Specialty Mental Health Services Report - 12 Month Rolling Report run on 5/18/2016

#### Overview

The Katie A. v Bonta lawsuit Settlement Agreement – in place since December 2011 - outlines a series of actions that are intended to transform the way children and youth who are in foster care or who are at imminent risk of foster care placement receive access to mental health services consistent with a Core Practice Model (CPM) that creates a coherent and all-inclusive approach to service planning and delivery. The Settlement Agreement also specifies that children and youth who meet subclass criteria (as defined in the Settlement Agreement) are eligible to receive Intensive Care Coordination (ICC), Intensive Home Based Services (IHBS), and Therapeutic Foster Care (TFC) (once approved as a Medi-Cal service). County MHPs are required to provide ICC and IHBS services to subclass members. MHPs provide ICC and IHBS and claim federal reimbursement through the Short-Doyle/Medi-Cal (SDMC) claiming system.

The Department of Health Care Services' (DHCS) Mental Health Services Division (MHSD) Information Notice 13-11 instructed counties of the Short-Doyle/Medi-Cal (SDMC) system changes required to support the implementation of ICC and IHBS which included submitting claims with a Demonstration Project Identifier (DPI) of "KTA" and procedure codes (T1017, HK) for Intensive Care Coordination and (H2015, HK) for Intensive Home Based Services.

### **Purpose of Report**

This report displays metrics associated with approved claims for services provided to the Katie A. subclass members. It will be updated monthly and posted during the second week of every month beginning in March 2014.

Some important objectives of the Katie A. Settlement Agreement are to collect existing data specific to the subclass in order to evaluate utilization and timely access to appropriate care and to post data that is useful to counties, stakeholders, and State departments in addressing the needs of subclass members. This report is one of many activities the State has undergone in order to achieve these objectives. Subject to some important limitations, this report provides information regarding the number of subclass members and their service utilization. It also includes service utilization by county and this assists in gauging counties' progress implementing ICC and IHBS.

While this report provides valuable information, it is important to note that there are factors, such as claim lag of up to 12 months, which must be considered. In addition, while this report provides information on a county by county basis, it does not provide information regarding the factors that lead to possible differences among counties in their implementation of ICC and IHBS and provision of other Specialty Mental Health Services (SMHS) to subclass members.

## **Report Highlights**

- ▶ The number of subclass members for this reporting period is 14,728 (statewide).
- ► Total approved amount to date is \$128,750,021 (statewide).
- ▶ The total amount of ICC minutes provided to subclass members to date is 16,253,703 (statewide).
- ▶ The total amount of IHBS minutes provided to subclass members to date is 17,164,355 (statewide).
- ▶ The number of subclass members that have received ICC to date is 9,601 (statewide).
- ▶ The number of subclass members that have received IHBS to date is 7,411 (statewide).
- ▶ The total number of counties with approved claims for ICC and/or IHBS is 52.
- ▶ The total number of counties using the KTA Demonstration Project Identifier is 50.

# Katie A. Specialty Mental Health Services Report - 12 Month Rolling Report run on 5/18/2016

### **Definitions**

- Approved Service Claims: The total number of approved service lines adjudicated through the SDMC claiming system regardless of minutes or duplicate subclass member counts.
- Total Amount of Approved Katie A Services: The sum of all total approved amounts by the SDMC claiming system for claims with a DPI of "KTA" or claims billed with either Intensive Care Coordination or Intensive Home Based Services.
- Approved ICC & IHBS Minutes\*: The total number of approved Intensive Care Coordination and Intensive Home Based Services minutes adjudicated through the SDMC claiming system.
- **Unduplicated Katie A. Subclass Members:** The total number of unique Katie A subclass members linked to claims adjudicated and approved through the SDMC claiming system in a particular month (bar graph charts) or for previous 12 months (county table).
- **SMHS Provided to Katie A. Subclass Members:** Any Specialty Mental Health Services adjudicated and approved through the SDMC claiming system with the "KTA" DPI or billed with either Intensive Care Coordination or Intensive Home Based Services.
- \* Please see Page 72 of the MHSD Medi-Cal Billing Manual for more information on SMHS procedures.

### Notes Updated: August 18, 2014

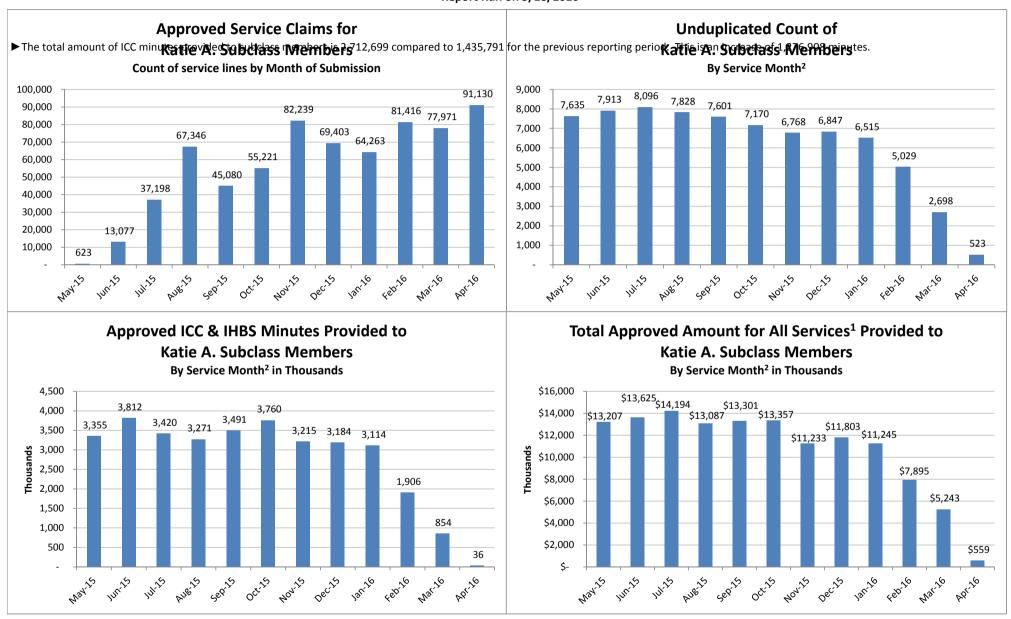
- 1) Claims were being denied due to use of a secondary modifier with ICC and IHBS claims. These service modifiers indicated Telephone or Community. The claiming policy has been updated as follows: ICC and IHBS should be provided in the community and may be provided via telehealth and telephone in instances consistent with TCM and Mental Health Services. Activities unique to ICC and IHBS, such as the Children and Family Team, should be performed face to face as often as possible to address the needs of the child and achieve the level of intensity that these services require. A SDMC system change was implemented on 5/30/14 to correct this and Counties are in the process of submitting replacement claims.
- 2) There is typically claim lag between claim approval and the month of service, so the more recent month totals are typically less than older service month totals.
- 3) Not all counties have implemented the "KTA" claim indicator so their claims may be under reported for services other than ICC and IHBS.
- 4) County Table (pages 9 11) data elements have been suppressed or combined in county regions to protect client privacy. The OOC County Tables (formerly pages 12 14) have been removed to protect client privacy.

Please contact Medi-Cal County Claims Customer Service (MedCCC) at MedCCC@dhcs.ca.gov or 916-650-6525 for any questions regarding this report.

# SMHS Provided to Katie A. Subclass Members by Month

Procedure Codes H2015 (IHBS)/T1017 (ICC), Modifier HK; And Claims Submitted with DPI Element "KTA"

Report Run on 5/18/2016



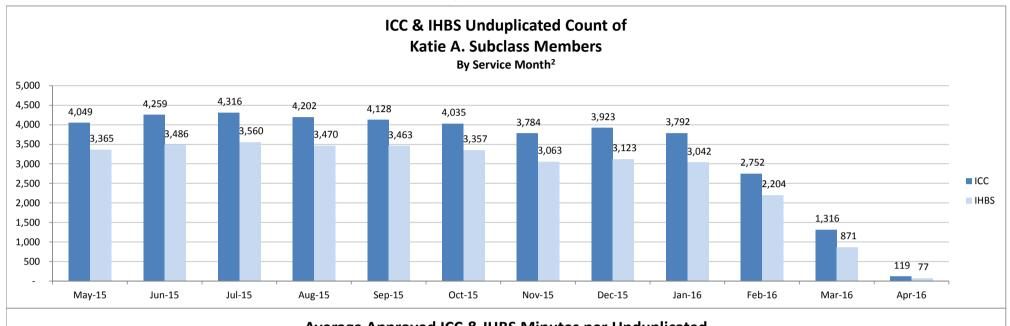
<sup>&</sup>lt;sup>1</sup> All services are defined as any services billed on a claim with a "KTA" Demonstration Project Identifier or ICC, IHBS services.

<sup>&</sup>lt;sup>2</sup> Recent service months are affected by claim lag and, in general, do not represent the entire amount of services performed at the time this report is run. Please see the "Notes Updated" section on page 2 of this report for more information on claim lag or systemic issues that may be currently affecting claiming.

# SMHS Provided to Katie A. Subclass Members by Month

Procedure Codes H2015 (IHBS)/T1017 (ICC), Modifier HK; And Claims Submitted with DPI Element "KTA"

Report Run on 5/18/2016



#### Average Approved ICC & IHBS Minutes per Unduplicated Katie A. Subclass Member By Service Month<sup>2</sup> 700 583 567 600 534 523 506 502 499 497 473 500 458 440 423 422 413 406 401 405 388 384 366 400 328 ■ ICC 275 300 IHBS 162 <sup>181</sup> 200 100 May-15 Jun-15 Jul-15 Aug-15 Sep-15 Oct-15 Nov-15 Dec-15 Jan-16 Feb-16 Mar-16 Apr-16

<sup>&</sup>lt;sup>1</sup> All services are defined as any services billed on a claim with a "KTA" Demonstration Project Identifier or ICC, IHBS services.

<sup>&</sup>lt;sup>2</sup> Recent service months are affected by claim lag and, in general, do not represent the entire amount of services performed at the time this report is run. Please see the "Notes Updated" section on page 2 of this report for more information on claim lag or systemic issues that may be currently affecting claiming.

# SMHS Provided to Katie A. Subclass Members by Month

Procedure Codes H2015 (IHBS)/T1017 (ICC), Modifier HK; And Claims Submitted with DPI Element "KTA"

Report Run on 5/18/2016

# Supplemental Accessibility Tables

Table Name: Approved Service Claims for Katie A. Subclass Members, Count of service lines by Month of Submission

May-15	Jun-15	Jul-15	Aug-15	Sep-15	Oct-15	Nov-15	Dec-15	Jan-16	Feb-16	Mar-16	Apr-16
623	13,077	37,198	67,346	45,080	55,221	82,239	69,403	64,263	81,416	77,971	91,130

Table Name: Unduplicated Count of Katie A. Subclass Members, By Service Month<sup>2</sup>

May-15	Jun-15	Jul-15	Aug-15	Sep-15	Oct-15	Nov-15	Dec-15	Jan-16	Feb-16	Mar-16	Apr-16
7,635	7,913	8,096	7,828	7,601	7,170	6,768	6,847	6,515	5,029	2,698	523

Table Name: Approved ICC & IHBS Minutes Provided to Katie A. Subclass Members, By Service Month<sup>2</sup>

May-15	Jun-15	Jul-15	Aug-15	Sep-15	Oct-15	Nov-15	Dec-15	Jan-16	Feb-16	Mar-16	Apr-16
3,355,476	3,812,018	3,419,716	3,271,225	3,491,448	3,759,666	3,214,972	3,184,260	3,113,894	1,906,216	853,575	35,592

Table Name: Total Approved Amount for All Services<sup>1</sup> Provided to Katie A. Subclass Members, By Service Month<sup>2</sup>

May-15	Jun-15	Jul-15	Aug-15	Sep-15	Oct-15	Nov-15	Dec-15	Jan-16	Feb-16	Mar-16	Apr-16
\$ 13,206,968	\$ 13,624,891	\$ 14,194,134	\$ 13,087,310	\$ 13,300,686	\$ 13,357,378	\$ 11,233,228	\$ 11,802,611	\$ 11,244,724	\$ 7,895,381	\$ 5,243,256	\$ 559,454

Table Name: ICC & IHBS Unduplicated Count of Katie A. Subclass Members, By Service Month<sup>2</sup>

	May-15	Jun-15	Jul-15	Aug-15	Sep-15	Oct-15	Nov-15	Dec-15	Jan-16	Feb-16	Mar-16	Apr-16
ICC	4,049	4,259	4,316	4,202	4,128	4,035	3,784	3,923	3,792	2,752	1,316	119
IHBS	3,365	3,486	3,560	3,470	3,463	3,357	3,063	3,123	3,042	2,204	871	77

Table Name: Average Approved ICC & IHBS Minutes per Unduplicated Katie A. Subclass Member, By Service Month<sup>2</sup>

	May-15	Jun-15	Jul-15	Aug-15	Sep-15	Oct-15	Nov-15	Dec-15	Jan-16	Feb-16	Mar-16	Apr-16
ICC	366	413	388	384	406	423	422	401	405	328	275	162
IHBS	523	567	473	458	502	583	506	497	499	440	534	181

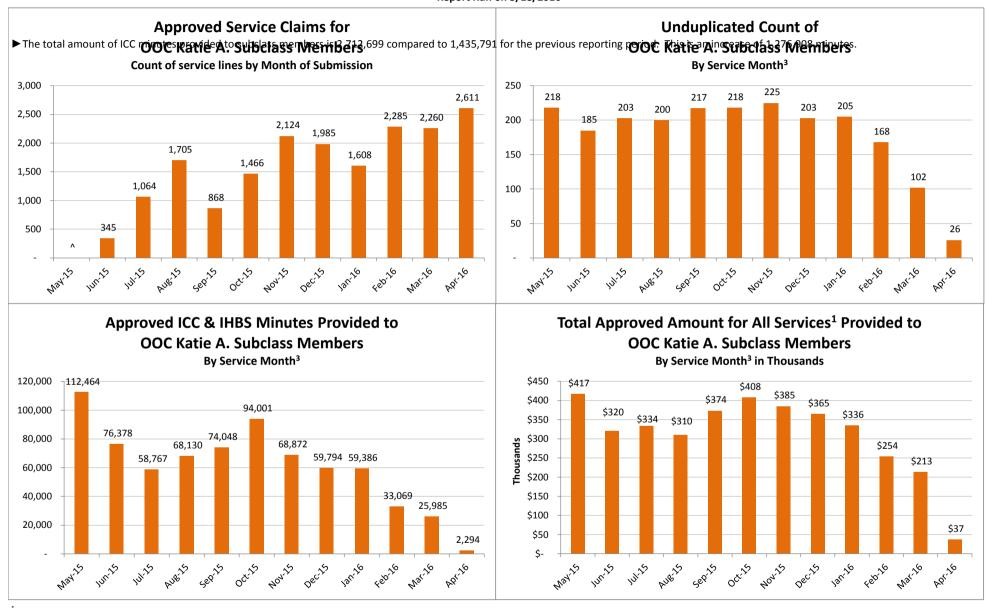
<sup>&</sup>lt;sup>1</sup> All services are defined as any services billed on a claim with a "KTA" Demonstration Project Identifier or ICC, IHBS services.

<sup>&</sup>lt;sup>2</sup> Recent service months are affected by claim lag and, in general, do not represent the entire amount of services performed at the time this report is run. Please see the "Notes Updated" section on page 2 of this report for more information on claim lag or systemic issues that may be currently affecting claiming.

# SMHS Provided to Katie A. Subclass Members Treated Out of County (OOC)<sup>1</sup> by Month

Procedure Codes H2015 (IHBS)/T1017 (ICC), Modifier HK; And
Claims Submitted with DPI Element "KTA"

Report Run on 5/18/2016



<sup>&</sup>lt;sup>1</sup>Out of County (OOC) is defined as a claim submitted for a Katie A. Subclass Member where the Medi-Cal county of responsibility differs from the county of service.

<sup>&</sup>lt;sup>2</sup> All Services is defined as any services billed on a claim with a "KTA" Demonstration Project Identifier or ICC, IHBS services.

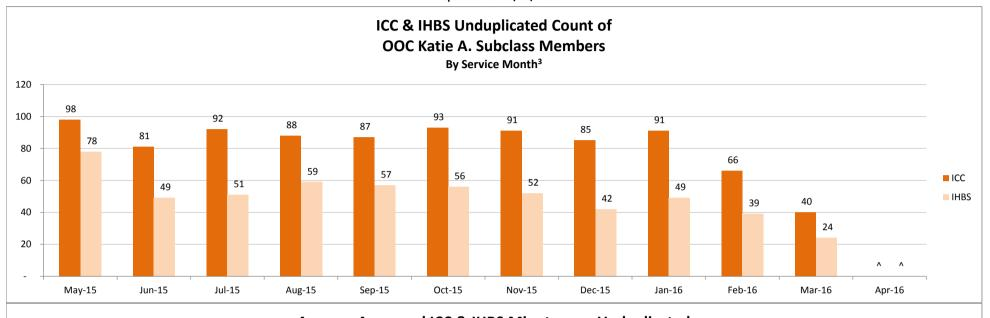
<sup>&</sup>lt;sup>3</sup> Recent service months are affected by claim lag and, in general, do not represent the entire amount of services performed at the time this report is run. Please see the "Notes Updated" section on page 2 of this report for more information on claim lag or systemic issues that may be currently affecting claiming.

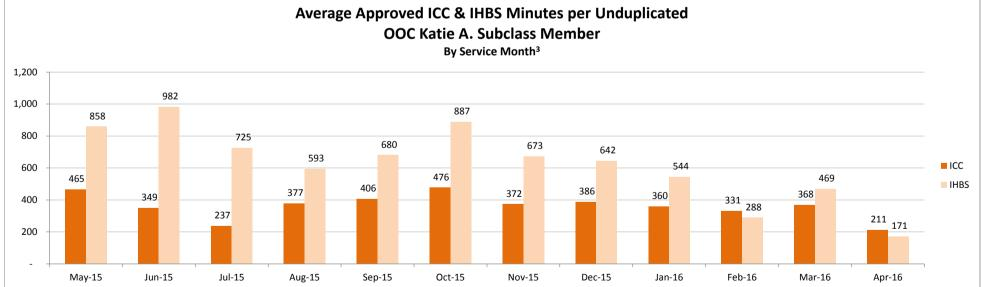
<sup>^</sup> Data has been suppressed to protect patient privacy.

# SMHS Provided to Katie A. Subclass Members Treated Out of County (OOC)<sup>1</sup> by Month

Procedure Codes H2015 (IHBS)/T1017 (ICC), Modifier HK; And Claims Submitted with DPI Element "KTA"

Report Run on 5/18/2016





<sup>&</sup>lt;sup>1</sup>Out of County (OOC) is defined as a claim submitted for a Katie A. Subclass Member where the Medi-Cal county of responsibility differs from the county of service.

<sup>&</sup>lt;sup>2</sup> All Services is defined as any services billed on a claim with a "KTA" Demonstration Project Identifier or ICC, IHBS services.

<sup>&</sup>lt;sup>3</sup> Recent service months are affected by claim lag and, in general, do not represent the entire amount of services performed at the time this report is run. Please see the "Notes Updated" section on page 2 of this report for more information on claim lag or systemic issues that may be currently affecting claiming.

<sup>^</sup> Data has been suppressed to protect patient privacy.

# SMHS Provided to Katie A. Subclass Members Treated Out of County (OOC) by Month

Procedure Codes H2015 (IHBS)/T1017 (ICC), Modifier HK; And
Claims Submitted with DPI Element "KTA"

Report Run on 5/18/2016

# Supplemental Accessibility Tables

Table Name: Approved Service Claims for OOC Katie A. Subclass Members, Count of service lines by Month of Submission

May-15	Jun-15	Jul-15	Aug-15	Sep-15	Oct-15	Nov-15	Dec-15	Jan-16	Feb-16	Mar-16	Apr-16
٨	345	1,064	1,705	868	1,466	2,124	1,985	1,608	2,285	2,260	2,611

**Table Name:** Unduplicated Count of OOC Katie A. Subclass Members, By Service Month<sup>3</sup>

May-15	Jun-15	Jul-15	Aug-15	Sep-15	Oct-15	Nov-15	Dec-15	Jan-16	Feb-16	Mar-16	Apr-16
218	185	203	200	217	218	225	203	205	168	102	26

Table Name: Approved ICC & IHBS Minutes Provided to OOC Katie A. Subclass Members, By Service Month<sup>3</sup>

May-15	Jun-15	Jul-15	Aug-15	Sep-15	Oct-15	Nov-15	Dec-15	Jan-16	Feb-16	Mar-16	Apr-16
112,464	76,378	58,767	68,130	74,048	94,001	68,872	59,794	59,386	33,069	25,985	2,294

Table Name: Total Approved Amount for All Services<sup>2</sup> Provided to OOC Katie A. Subclass Members, By Service Month<sup>3</sup>

Ν	1ay-	15	Jun-1	15	Jul-1	15	Aug-	15	Sep-	-15	Oct-	-15	Nov	-15	Dec-	15	Jan-1	16	Feb-:	16	Mar-	16	Apr-1	6
	5	416,738	\$	320,399	\$	333,501	\$	310,182	\$	373,624	\$	408,114	\$	385,382	\$	365,230	\$	335,625	\$	253,907	\$	213,272	\$	37,388

Table Name: ICC & IHBS Unduplicated Count of OOC Katie A. Subclass Members, By Service Month<sup>3</sup>

	May-15	Jun-15	Jul-15	Aug-15	Sep-15	Oct-15	Nov-15	Dec-15	Jan-16	Feb-16	Mar-16	Apr-16
ICC	98	81	92	88	87	93	91	85	91	66	40	۸
IHBS	78	49	51	59	57	56	52	42	49	39	24	٨

Table Name: Average Approved ICC & IHBS Minutes per Unduplicated OOC Katie A. Subclass Member, By Service Month<sup>3</sup>

	May-15	Jun-15	Jul-15	Aug-15	Sep-15	Oct-15	Nov-15	Dec-15	Jan-16	Feb-16	Mar-16	Apr-16
ICC	465	349	237	377	406	476	372	386	360	331	368	211
IHBS	858	982	725	593	680	887	673	642	544	288	469	171

<sup>&</sup>lt;sup>1</sup>Out of County (OOC) is defined as a claim submitted for a Katie A. Subclass Member where the Medi-Cal county of responsibility differs from the county of service.

<sup>&</sup>lt;sup>2</sup> All Services is defined as any services billed on a claim with a "KTA" Demonstration Project Identifier or ICC, IHBS services.

<sup>&</sup>lt;sup>3</sup> Recent service months are affected by claim lag and, in general, do not represent the entire amount of services performed at the time this report is run. Please see the "Notes Updated" section on page 2 of this report for more information on claim lag or systemic issues that may be currently affecting claiming.

<sup>^</sup> Data has been suppressed to protect patient privacy.

### Total Units of SMHS Provided to Katie A. Subclass Members by County of Service

For Service Months May 2015 - April 2016 Report Run on 9/2/2014

#	County Name	Unique Katie A. Subclass Members	Total Approved Amount	IHBS (Minutes)	ICC (Minutes)	Case Management/ Brokerage (Minutes)	Crisis Intervention (Minutes)	Medication Support Services (Minutes)	Mental Health Services (Minutes)	Crisis Stabilization (Hours)	Day Rehabilitation - Full Day	Day Treatment Intensive - Full Day	Adult Residential Treatment Services	Crisis Residential Treatment Services	Hospital Inpatient (Days)	Hospital Inpatient Admin	Psychiatric Health Facility
						(iviinutes)		(iviinutes)	(iviinutes)		(Hours)	(Hours)	(Days)	(Days)		(Days)	(Days)
1	Alameda*	604	\$ 9,707,834	244,349	370,334	377,826	7,027	45,785	2,998,339	1,762	۸	۸	-	۸	۸	۸	611
2	Alpine	-	\$ -		-	-	-	-	-	-	-	-	-	-	-	-	-
3	Amador* Butte*	24 152		29,782 191,995	12,528 78,663	4,143 8,004	3,177	41.741	3,478 316.534	-	^	-	-	-	-	-	-
5	Calaveras*	26		Λ	8,040	12,278	۸ ۸	۸ 41,741	15,180		-	-	-	-	-	-	-
6	Colusa*	18		۸	^	۸	۸	۸	25,614	-	-	-	-	-	-	-	-
7	Contra Costa*	417	\$ 8,833,083	581,854	599,979	542,990	8,345	64,741	2,308,956	1,001	۸	٨	۸	۸	-	-	-
8	Del Norte*^																
9	El Dorado* Fresno*	38 578		28,724 114,419	2,837 39,825	12,009 283,467	1,209	^ 24,646	40,426 1,031,104	1,251	^	- ^	-	-	-	-	173
11	Glenn*	36	\$ 249,636	61,219	18,039	4,482	1,209 ^	Δ4,040	26,408	1,251			-	-	-	-	1/3
12	Humboldt*	71		194,901	92,582	12,515	۸	11,143	176,580	۸	-	-	-	-	۸	-	-
13	Imperial*	119	\$ 708,766	44,815	7,985	2,728	۸	18,872	73,946	-	-	-	-	-	-	-	-
14	Inyo*^																
15	Kern*	190	\$ 1,352,023	33,811	25,867	5,247	6,481	20,482	289,409	519	۸	۸	-	-	-	-	-
16 17	Kings* Lake	44	\$ 212,998 \$ 43,917	24,459	2,886 13,909	7,418 3,318	۸	5,596	49,539	-		-	-	-	-	-	-
18	Lassen*^	41	3 45,517		13,505	3,310	-	-		-	-	-	-	-	-	-	-
19	Los Angeles*	3,994	\$ 37,673,951	8,120,621	9,019,046	5,738,266	3,546	62,766	5,013,062	-	-	-	-	-	-	-	-
20	Madera*	166	\$ 350,724	-	10,230	48,140	٨	1,490	103,058	-	-	-	-	-	-	-	-
21	Marin*	51	\$ 582,348	35,304	48,857	32,964	۸	۸	70,746	۸	-	-	-	-	-	-	-
22	Mariposa*	14		^ 04.570	^ 50 500	۸		۸	9,081			-	-	-	-	-	-
23	Mendocino Merced*	80 125		94,578	68,538 38,725	18.253	^	^	116,686	-	-	-	-	-	-	-	-
25	Modoc*^	125	7 /32,412		36,723	10,233			110,080	_	-	-	_	_	_	_	_
26	Mono*^																
27	Monterey	335		297,857	552,879	-	-	-	-	-	-	-	-	-	-	-	-
28	Napa*	30	\$ 318,034	۸	23,868	6,269	۸	2,399	35,419	-	-	-	-	-	-	-	-
29 30	Nevada*	49 1,086	\$ 360,433 \$ 5,690,927	13,518 142,555	17,002 247,236	26,742 239,223	^ 31,573	3,285 96,149	90,384 1,336,861	-	-	-	-	-	-	-	-
31	Orange* Placer*	1,086	\$ 5,690,927	142,555 ^	4,437	3,787	31,5/3 ^	96,149 ^	1,336,861			-	-	-	-	-	-
32	Plumas*^	42	3 138,303		4,437	3,767			03,443	_	-	_	_	_	-	_	-
33	Riverside*	1,440	\$ 4,593,781	280,103	289,933	391,145	4,471	89,903	1,448,950	-	۸	٨	-	-	-	-	-
34	Sacramento*	491	\$ 2,406,962	434,277	581,184	1,220,946	۸	352,314	1,973,370	-	-	-	-	-	-	-	-
35	San Benito*^									^	۸						Δ.
36 37	San Bernardino* San Diego*	895 878	\$ 7,109,247 \$ 8,486,771	1,054,665 188,807	809,254 601,626	359,750 138,767	9,449 3,897	71,965 135,363	2,130,946 955,885	758	145,140	٨	-	^	^	-	^
38	San Francisco*	283	\$ 9,813,099	1,825,147	691,167	473,572	۸ مرد	12,106	1,704,414	736	143,140	-	-		-	-	
39	San Joaquin*	300	\$ 1,670,700	98,992	114,255	113,444	10,086	32,303	391,648	۸	-	٨	-	۸	-	-	٨
40	San Luis Obispo*	154	\$ 3,152,910	733,880	193,190	57,221	5,461	33,179	390,464	-	-	٨	-	-	-	-	۸
41	San Mateo*	117		99,192	53,143	19,241	^	17,163	184,309	۸	-	٨	-	-	-	-	-
42	Santa Barbara*	172	\$ 1,929,894	104,632	175,043	82,075	6,636	39,072	498,847	-		-	-	۸	-	-	-
43	Santa Clara* Santa Cruz*	543 106	\$ 2,779,209 \$ 1,408,185	1,065,627 255,753	760,305 83,410	548,337 45,169	^	^	564,133 182,281	-	-	^	-	-	-	-	-
45	Shasta*	81		25,753	94,452	29,034	۸	16,140	130,523	-	^	٨	-	-	-	-	-
46	Sierra**	-		-	-	-	-	-	-	-	-	-	-	-	-	-	-
47	Siskiyou*	35		9,939	7,163	4,165	-	۸	17,506	-	-	-	-	-	-	-	-
48	Solano*	123		118,424	81,683	20,789	۸	6,998	309,990	۸	۸	۸	-	-	-	-	-
49	Sonoma Stanislave*	103		71,483	62,638	5,241	3.600	- 11 701	62,103	-	-	-	-	-	-	-	-
50 51	Stanislaus* Sutter***	136	\$ 1,399,314	40,491	33,690	51,711	3,689	11,781	483,368	-	Α	^ -	-	-	-	-	-
52	Tehama	34	Ÿ	-	4,929	4,929	-	-	-	-	-	-	-	-	-	-	-
53	Trinity*	41		-	-	۸ ۸	-	٨	28,849	-		-	-	-	-	-	-
54	Tulare*	128		92,609	67,111	55,549	2,703	19,470	183,606	-	-	-	-	-	-	-	-
55	Tuolomne*^																
56	Ventura*	229	\$ 1,561,613	132,295	64,925	69,878	-	33,017	375,493	-	-	-	-	-	-	-	-
57 58	Yolo* Sutter/Yuba*	29 36	\$ 108,038 \$ 360,961	۸	154,719	^ 28,470	^	17,924 10,436	157,267 46,921	-	-	۸	-	-	-	-	-
	Statewide^^	14,728		17,164,355	16,253,703	11,129,618	128,500	1,314,189	26,451,522	6,284	152,638	27,864	^	^	136	^	1,318
	ALUIC WILL.	14,728	7 120,730,021	17,104,333	10,233,703	11,123,018	120,300	1,314,189	20,431,322	0,284	132,038	21,804	,,	· ·	130	· ·	1,318

 $<sup>\</sup>hbox{\it *Counties currently submitting claims with the 'KTA' Demonstration Project Identifier}.$ 

<sup>\*\*</sup> Sierra - There is no data listed for Sierra County (Code 46) because Placer County (Code 31) acts as the MHP for both counties and submits service claims for Medi-Cal beneficiaries in both counties.

<sup>\*\*\*</sup> Sutter - There is no data listed for Sutter County (Code 51) because Sutter/Yuba is a combined MHP pursuant to the joint powers agreement between those two counties. All Medi-Cal specialty mental health services claims for Medi-Cal beneficiaries in both counties are submitted under Yuba County's code (Code 58).

<sup>^</sup> Data in the cells have been suppressed to protect patient privacy.

<sup>^^</sup> The Statewide totals shown reflect the actual Statewide totals and incorporates any County data that may have been suppressed.

### Total Approved Amounts of SMHS Provided to Katie A. Subclass Members by County of Service

For Service Months May 2015 - April 2016 Report Run on 9/2/2014

1 Alamed 2 Alpin 3 Amadd 4 Butte 5 Calaver 6 Coluse 7 Contra Cc 8 Del Nort 9 El Dora 10 Fresno 11 Glenn 12 Humbol 13 Imperi 14 Inyo* 15 Kern' 16 Kings 17 Lake 18 Lassen 19 Los Ange 20 Mader 21 Marin 22 Maripo 23 Mendoc 24 Merce 25 Modoc	** 24  * 152 ss* 26  * 18 sta* 417 o* 38  * 578  * 36 stit* 71 st* 119 44 41	\$ 101,961 \$ 104,961 \$ 1,93,081 \$ 81,172 \$ 8,833,083 \$ 172,266 \$ 3,389,154 \$ 1,286,262 \$ 1,286,262 \$ 70,376,603 \$ 1,312,098 \$ 43,917 \$ 37,679,12 \$ 37,679,12 \$ 37,679,12 \$ 37,679,12 \$ 38,031,04	\$ - \$ 59,564 \$ 383,224 ^ \$ 1,566,012 \$ 61,144	\$ 25,056 \$ 150,810 \$ 18,071 ^ \$ 1,082,481 \$ 5,373 \$ 57,364 \$ 37,520 \$ 199,192 \$ 25,993 \$ 67,500	\$ -	\$ 10,290	\$ \$ 180,623 ^  \$ 311,950	\$ 8,534 \$ 707,835 \$ 39,312 \$ 66,853 \$ 5,768,897 \$ 80,984 \$ 2,493,529 \$ 69,809 \$ 476,470	\$ - \$ - \$ - \$ - \$ 110,513	\$ - \$ - \$ -	\$ - \$ - \$ - \$ - \$ - \$ -	\$ - \$ - \$	\$ - \$ - \$ \$ - \$ \$ \$ - \$ \$ \$ - \$ \$ \$ \$ - \$	Y	\$ - \$ - \$ - \$ - \$ - \$ - \$ - \$ - \$ - \$ -	\$ 483,784 \$ - \$ - \$ - \$ - \$ - \$ - \$ - \$ -
3 Amado 4 Butte 5 Calaver 6 Coluse 7 Contra Co 8 Del Nort 9 El Dorra 10 Fresno 11 Glenn 12 Humbol 13 Imperi 14 Inyo* 15 Kern' 16 Kings 17 Lake 18 Lassen 19 Los Ange 20 Mader 21 Marin 22 Maripo 23 Mendoo 24 Merce	24 152 26 18 18 18 18 18 18 18 18 18 18 18 18 18	\$ 1,469,748 \$ 93,031 \$ 81,172 \$ 8,833,083 \$ 172,266 \$ 3,389,154 \$ 249,636 \$ 1,286,262 \$ 708,766 \$ 1,352,023 \$ 212,998 \$ 43,917 \$ 37,673,951 \$ 350,724 \$ 582,348	\$ 59,564 \$ 383,224 ^ ^ \$ 1,566,012 \$ 61,144 \$ 280,837 \$ 161,210 \$ 508,684 \$ 191,266 \$ 108,781 \$ 57,446	\$ 25,056 \$ 150,810 \$ 18,071 ^\$ 1,082,481 \$ 5,373 \$ 57,364 \$ 37,520 \$ 199,192 \$ 25,993 \$ 67,500 \$ 5,252	\$ 8,285 \$ 14,983 \$ 29,107 \$ 998,235 \$ 24,765 \$ 546,007 \$ 9,323 \$ 27,048 \$ 9,186 \$ 13,432	\$ 39,530 \$ - \$ 5,036 ^ ^	\$ 311,950	\$ 707,835 \$ 39,312 \$ 66,853 \$ 5,768,897 \$ 80,984 \$ 2,493,529 \$ 69,809 \$ 476,470	\$ - \$ 110,513 \$ - \$ 76,117 \$ -	\$ - \$ - \$ - \$ - \$ -	\$ - \$ - \$ - \$ - \$ - \$ -	\$ - \$ - \$ - \$ - \$ -	\$ - \$ - \$	Y	\$ - \$ - \$ - \$ - \$ - \$ -	\$ - \$ - \$ - \$ - \$ - \$ - \$ -
4 Butte 5 Calaver 6 Colust 7 Contra CC 8 Del Nort 9 El Dora 10 Fresno 11 Glenn 12 Humbol 13 Imperi 14 Inyo* 16 Kings 17 Lake 18 Lassen 19 Los Ange 20 Mader 21 Marin 22 Maripo 23 Mendoo 24 Merce	152	\$ 1,469,748 \$ 93,031 \$ 81,172 \$ 8,833,083 \$ 172,266 \$ 3,389,154 \$ 249,636 \$ 1,286,262 \$ 708,766 \$ 1,352,023 \$ 212,998 \$ 43,917 \$ 37,673,951 \$ 350,724 \$ 582,348	\$ 383,224 ^ \$ 1,566,012 \$ 61,144 \$ 280,837 \$ 161,210 \$ 508,684 \$ 191,266 \$ 108,781 \$ 57,446	\$ 150,810 \$ 18,071 \$ 1,082,481 \$ 5,373 \$ 57,364 \$ 37,520 \$ 199,192 \$ 25,993 \$ 67,500 \$ 5,252	\$ 14,983 \$ 29,107 \$ 998,235 \$ 24,765 \$ 546,007 \$ 9,323 \$ 27,048 \$ 9,186 \$ 13,432	\$ 39,530 \$ - \$ 5,036 ^ ^	\$ 311,950	\$ 707,835 \$ 39,312 \$ 66,853 \$ 5,768,897 \$ 80,984 \$ 2,493,529 \$ 69,809 \$ 476,470	\$ - \$ 110,513 \$ - \$ 76,117 \$ -	\$ - \$ - \$ - \$ - \$ -	\$ - \$ - \$ - \$ - \$ -	\$ - \$ - \$ - \$ - \$ -	\$ - \$ - \$	Y	\$ - \$ - \$ - \$ - \$ -	\$ - \$ - \$ - \$ - \$ - \$ 102,209
5 Calaver 6 Coluse 7 Contra Co 8 Del Nort 9 El Dorac 10 Fresn 11 Glenn 12 Humbol 13 Imperi 14 Inyo* 15 Kern* 16 Kings 17 Lake 18 Lassen 19 Los Ange 20 Mader 21 Marin 22 Maripo 23 Mendoc 24 Merce	ss* 26  * 18  18  417  ** 18  417  ** 417  ** 578  * 36  dit* 71  * 119  190  44  41  41  ** 46  ** 166  * 51  a* 14	\$ 93,031 \$ 81,172 \$ 8,833,083 \$ 172,266 \$ 3,389,154 \$ 249,636 \$ 1,286,262 \$ 708,766 \$ 1,352,023 \$ 212,998 \$ 43,917 \$ 37,673,951 \$ 350,724 \$ 582,348	\$ 1,566,012 \$ 61,144 \$ 280,837 \$ 161,210 \$ 508,684 \$ 191,266 \$ 108,781 \$ 57,446	\$ 18,071  \$ 1,082,481  \$ 5,373  \$ 57,364  \$ 37,520  \$ 199,192  \$ 25,993  \$ 67,500  \$ 5,252	\$ 29,107 \$ 998,235 \$ 24,765 \$ 546,007 \$ 9,323 \$ 27,048 \$ 9,186 \$ 13,432	\$ 39,530 \$ - \$ 5,036 ^ ^	\$ 311,950	\$ 39,312 \$ 66,853 \$ 5,768,897 \$ 80,984 \$ 2,493,529 \$ 69,809 \$ 476,470	\$ - \$ 110,513 \$ - \$ 76,117 \$ -	\$ - \$ - \$ - \$ - \$ -	\$ - \$ - \$ - \$ - \$ -	\$ - \$ - \$ \$ - \$ -	\$ - \$ - \$	Y	\$ - \$ - \$ - \$ -	\$ - \$ - \$ - \$ - \$ 102,209
6 Coluse 7 Contra Cc 8 Del Nort 9 El Dora 10 Fresno 11 Glenn 12 Humbol 13 Imperi 14 Inyo* 15 Kern' 16 Kings 17 Lake 18 Lassen 19 Los Ange 20 Mader 21 Marino 22 Maripo 23 Mendoo 24 Merce	* 18 sta* 417	\$ 81,172 \$ 8,833,083 \$ 172,266 \$ 3,389,154 \$ 249,636 \$ 1,286,262 \$ 708,766 \$ 1,352,023 \$ 212,998 \$ 43,917 \$ 37,673,951 \$ 350,724 \$ 582,348	\$ 1,566,012 \$ 61,144 \$ 280,837 \$ 161,210 \$ 508,684 \$ 191,266 \$ 108,781 \$ 57,446	\$ 1,082,481 \$ 5,373 \$ 57,364 \$ 37,520 \$ 199,192 \$ 25,993 \$ 67,500 \$ 5,252	\$ 998,235 \$ 24,765 \$ 546,007 \$ 9,323 \$ 27,048 \$ 9,186 \$ 13,432	\$ 39,530 \$ - \$ 5,036 ^	\$ 311,950 ^ \$ 127,932 ^ \$ 47,351	\$ 66,853 \$ 5,768,897 \$ 80,984 \$ 2,493,529 \$ 69,809 \$ 476,470	\$ - \$ 76,117 \$ -	\$ - \$ - \$ -	\$ - \$ - \$ -	\$ - \$ - \$ -	\$ -	\$ - \$ - \$ - \$ - \$ -	\$ - \$ - \$ - \$ -	\$ - \$ - \$ 102,209
8 Del Nort 9 El Dorat 10 Fresno 11 Glenn 12 Humbol 13 Imperi 14 Inyo* 15 Kenn* 16 Kings 17 Lake 18 Lassen 19 Los Ange 20 Mader 21 Marin 22 Maripo 23 Mendoc 24 Merce	sta* 417  ** 38  * 578  * 36  it* 71  i* 119  44  41  * 41  * 41  * 51  a* 14	\$ 8,833,083 \$ 172,266 \$ 3,389,154 \$ 249,636 \$ 1,286,262 \$ 708,766 \$ 1,352,023 \$ 212,998 \$ 43,917 \$ 37,673,951 \$ 350,724 \$ 582,348	\$ 61,144 \$ 280,837 \$ 161,210 \$ 508,684 \$ 191,266 \$ 108,781 \$ 57,446	\$ 5,373 \$ 57,364 \$ 37,520 \$ 199,192 \$ 25,993 \$ 67,500 \$ 5,252	\$ 24,765 \$ 546,007 \$ 9,323 \$ 27,048 \$ 9,186 \$ 13,432	\$ 5,036	\$ 127,932 ^ \$ 47,351	\$ 5,768,897 \$ 80,984 \$ 2,493,529 \$ 69,809 \$ 476,470	\$ - \$ 76,117 \$ -	\$ - * -	\$ -	\$ -	Ÿ	\$ - \$ - \$ -	\$ - \$ -	\$ - \$ 102,209
9 El Dorac 10 Fresnc 11 Glenn 12 Humbol 13 Imperi 14 Inyo* 15 Kern* 16 Kings 17 Lake 18 Lassen 19 Los Ange 20 Mader 21 Marin 22 Maripo 23 Mendoc 24 Merce	o* 38  * 578  36  dit* 71  1* 119  140  441	\$ 3,389,154 \$ 249,636 \$ 1,286,262 \$ 708,766 \$ 1,352,023 \$ 212,998 \$ 43,917 \$ 37,673,951 \$ 350,724 \$ 582,348	\$ 280,837 \$ 161,210 \$ 508,684 \$ 191,266 \$ 108,781 \$ 57,446	\$ 57,364 \$ 37,520 \$ 199,192 \$ 25,993 \$ 67,500 \$ 5,252	\$ 546,007 \$ 9,323 \$ 27,048 \$ 9,186 \$ 13,432	^ ^	\$ 127,932 ^ \$ 47,351	\$ 2,493,529 \$ 69,809 \$ 476,470	\$ 76,117 \$ -	\$ -	\$ -	\$ -	Ÿ	\$ - \$ -	\$ -	\$ 102,209
10 Fresno 11 Glenn 12 Humbol 13 Imperi 14 Inyo* 15 Kern' 16 Kings 17 Lake 18 Lassen 19 Los Ange 20 Mader 21 Marin 22 Maripo 23 Mendoc 24 Merce	* 578 * 36 dit* 71 f* 119 190 44 41 100 es* 3,994 * 166 * 51 a* 14	\$ 3,389,154 \$ 249,636 \$ 1,286,262 \$ 708,766 \$ 1,352,023 \$ 212,998 \$ 43,917 \$ 37,673,951 \$ 350,724 \$ 582,348	\$ 280,837 \$ 161,210 \$ 508,684 \$ 191,266 \$ 108,781 \$ 57,446	\$ 57,364 \$ 37,520 \$ 199,192 \$ 25,993 \$ 67,500 \$ 5,252	\$ 546,007 \$ 9,323 \$ 27,048 \$ 9,186 \$ 13,432	^ ^	\$ 127,932 ^ \$ 47,351	\$ 2,493,529 \$ 69,809 \$ 476,470	\$ 76,117 \$ -	\$ -	\$ -	\$ -	Ÿ	\$ - \$ - \$	\$ -	\$ 102,209
11 Glenn 12 Humbol 13 Imperii 14 Inyo* 15 Kern* 16 Kings 17 Lake 18 Lassen 19 Los Ange 20 Mader 21 Marin 22 Maripo 23 Mendoc 24 Merce	* 36	\$ 249,636 \$ 1,286,262 \$ 708,766 \$ 1,352,023 \$ 212,998 \$ 43,917 \$ 37,673,951 \$ 350,724 \$ 582,348	\$ 161,210 \$ 508,684 \$ 191,266 \$ 108,781 \$ 57,446	\$ 37,520 \$ 199,192 \$ 25,993 \$ 67,500 \$ 5,252	\$ 9,323 \$ 27,048 \$ 9,186 \$ 13,432	^ ^	\$ 47,351	\$ 69,809 \$ 476,470	\$ -	\$ -	\$ -	Y	\$ - \$ -	\$ - \$ -	Ÿ	
12 Humbol 13 Imperi 14 Inyo* 15 Kern* 16 Kings 17 Lake 18 Lassen 19 Los Ange 20 Mader 21 Marin 22 Maripo 23 Mendoc 24 Merce	190 190 190 190 190 190 190 190 190 190	\$ 1,286,262 \$ 708,766 \$ 1,352,023 \$ 212,998 \$ 43,917 \$ 37,673,951 \$ 350,724 \$ 582,348	\$ 508,684 \$ 191,266 \$ 108,781 \$ 57,446	\$ 199,192 \$ 25,993 \$ 67,500 \$ 5,252	\$ 27,048 \$ 9,186 \$ 13,432	٨	\$ 47,351	\$ 476,470	^	\$ -	\$ -	\$ -		\$ -		\$ -
13 Imperii 14 Inyo* 15 Kern' 16 Kings 17 Lake 18 Lassen 19 Los Ange 20 Mader 21 Marin 22 Maripo 23 Mendoc 24 Merce	119 119 144 41 41 41 168* 168* 166* 174 174 174 174 175 175 175 175 175 175 175 175 175 175	\$ 708,766 \$ 1,352,023 \$ 212,998 \$ 43,917 \$ 37,673,951 \$ 350,724 \$ 582,348	\$ 191,266 \$ 108,781 \$ 57,446	\$ 25,993 \$ 67,500 \$ 5,252	\$ 9,186 \$ 13,432	۸					- S	Ś -	Ś -	٨	Ÿ	\$ -
14 Inyo* 15 Kern' 16 Kings 17 Lake 18 Lassen 19 Los Ange 20 Mader 21 Marin 22 Maripo 23 Mendoc 24 Merce	190 44 41	\$ 1,352,023 \$ 212,998 \$ 43,917 \$ 37,673,951 \$ 350,724 \$ 582,348	\$ 108,781 \$ 57,446	\$ 67,500 \$ 5,252	\$ 13,432	A 20.777	, , , ,	\$ 322,194	\$ -	т	\$ -	т	\$ -	\$ -	T	\$ -
16 Kings 17 Lake 18 Lassen 19 Los Ange 20 Mader 21 Marin 22 Maripo 23 Mendoc 24 Merce	44 41 41 41 41 41 41 41 41 41 41 41 41 4	\$ 212,998 \$ 43,917 \$ 37,673,951 \$ 350,724 \$ 582,348	\$ 57,446	\$ 5,252		A 00										
17         Lake           18         Lassen           19         Los Ange           20         Mader           21         Marin           22         Maripo           23         Mendoo           24         Merce	41 41 42 43 44 45 45 46 45 46 46 46 47 46 47 47 47 47 47 47 47 47 47 47 47 47 47	\$ 43,917 \$ 37,673,951 \$ 350,724 \$ 582,348	۸		\$ 12.172	\$ 28,560	\$ 127,990		\$ 35,359	٨	۸	\$ -	\$ -	\$ -	\$ -	\$ -
18         Lassen           19         Los Ange           20         Mader           21         Marin           22         Maripo           23         Mendoo           24         Merce	** 3,994 ** 166 * 51 a* 14	\$ 37,673,951 \$ 350,724 \$ 582,348		\$ 27,718		۸	\$ 23,484		\$ -	\$ -	\$ -	\$ -	\$ -	\$ -	\$ -	\$ -
19 Los Ange 20 Mader 21 Marin 22 Maripo 23 Mendoo 24 Merce	es* 3,994 * 166 * 51 a* 14	\$ 350,724 \$ 582,348	\$ 18,911,722		\$ 6,612	\$ -	\$ -	٨	\$ -	\$ -	\$ -	\$ -	\$ -	\$ -	\$ -	\$ -
20         Mader           21         Marin           22         Maripo           23         Mendo           24         Merce	166 * 51 a* 14	\$ 350,724 \$ 582,348	3 10,311,722	\$ 15,885,200	\$ 9,852,398	\$ 9,482	\$ 303,599	\$ 11,878,889	ċ	ė	ć	ć	ć	ė	ċ	\$ -
21         Marin           22         Maripo           23         Mendoo           24         Merce	* 51 a* 14	\$ 582,348		\$ 19,948	\$ 93.873	γ 9,462 Λ	\$ 5,929		\$ -	\$ -	\$ -	\$ -	\$ -	\$ -	Ÿ	\$ -
23 Mendoo 24 Merce			\$ 89,741		\$ 92,362	۸	^	\$ 291,544	۸	\$ -	\$ -	'	\$ -	\$ -	\$ -	\$ -
24 Merce		\$ 87,663	۸	۸	۸	\$ -	۸	\$ 34,447	\$ -	\$ -	\$ -	\$ -	\$ -	\$ -	\$ -	\$ -
	80	\$ 317,788	\$ 192,354	\$ 125,434	\$ -	\$ -	\$ -	\$ -	\$ -	\$ -	\$ -	\$ -	\$ -	\$ -	\$ -	\$ -
25 Modoc		\$ 792,412	۸	\$ 143,530	\$ 68,720	۸	۸	\$ 492,296	\$ -	\$ -	\$ -	\$ -	\$ -	\$ -	\$ -	\$ -
26 Mono		\$ 1,943,666	\$ 831,790	\$ 1,111,876	ć	ć	ć	ć	ć	ć	ć	ć	ć	ć	ć	ć
28 Napa			λ 031,790	\$ 1,111,876	\$ 31.904	۸ -	\$ 15.860	\$ 119.730	\$ -	\$ - \$ -	\$ -	\$ -	\$ -	\$ -	\$ -	\$ -
29 Nevad			\$ 32,163	\$ 33,796	\$ 53,364	۸	\$ 15,836	\$ 230,337	\$ -	Υ	· ·	Ÿ	\$ -	\$ -	\$ -	\$ -
30 Orange			\$ 275,930		\$ 572,648	\$ 165,827		\$ 3,803,491	^	\$ -	\$ -	\$ -	\$ -	\$ -	\$ -	\$ -
31 Placer	* 42	\$ 198,303	٨	\$ 12,453	\$ 6,148	۸	٨	\$ 158,759	\$ -	\$ -	\$ -	\$ -	\$ -	\$ -	\$ -	\$ -
32 Plumas																
33 Riversio			\$ 464,311	\$ 448,540 \$ 320,488	\$ 813,754 \$ 562.054	\$ 14,354		\$ 2,516,016	\$ -	٨	۸	\$ -	\$ -	\$ -	т	\$ -
34 Sacrame 35 San Beni		\$ 2,406,962	\$ 280,262	\$ 320,488	\$ 562,054	Х	\$ 189,951	\$ 1,219,770	\$ -	\$ -	\$ -	\$ -	\$ -	\$ -	\$ -	\$ -
36 San Bernai		\$ 7,109,247	\$ 1,922,440	\$ 829,193	\$ 448.672	\$ 34,138	\$ 281,436	\$ 3,909,942	۸	٨	۸	\$ -	\$ -	٨	\$ -	۸
37 San Die			\$ 512,118		\$ 287,681	\$ 15,988	\$ 667,821	\$ 2,485,178	\$ 42,654	\$ 3,316,016	۸	\$ -	۸	۸	\$ -	۸
38 San Franc	sco* 283	\$ 9,813,099	\$ 6,433,774	\$ 1,796,618	\$ 1,232,029	۸	\$ 73,967	\$ 5,811,728	\$ -	\$ -	\$ -	\$ -	\$ -	\$ -	\$ -	\$ -
39 San Joaq			\$ 225,125	\$ 189,187	\$ 201,010	\$ 27,096	\$ 169,765	\$ 913,630	۸	\$ -	۸	\$ -	٨	\$ -	\$ -	۸
40 San Luis Ol			, ,		\$ 153,802	\$ 13,097			\$ -	Ş -	^	\$ -	Ş -	\$ -	Ş -	۸
41 San Mat 42 Santa Bar			\$ 246,511 \$ 243,210		\$ 58,685 \$ 166.355	\$ 26.020	\$ 120,439 \$ 193,961		Ċ	\$ -		\$ -	\$ -	\$ -	т	\$ - \$ -
43 Santa Cla			\$ 243,210		\$ 705,774	\$ -	\$ 193,901	\$ 912,819	\$ -	\$ -	· ·	\$ -	\$ -	\$ -	'	\$ -
44 Santa Cr					\$ 115,330	۸	^	\$ 423,326	\$ -	\$ -	۸		\$ -	\$ -		\$ -
45 Shasta	* 81		\$ 83,063		\$ 76,916	۸	\$ 58,300		\$ -	٨	۸	\$ -	\$ -	\$ -	\$ -	\$ -
46 Sierra			\$ -			\$ -	\$ -	\$ -	\$ -					Ÿ		\$ -
47 Siskiyo			\$ 38,298		\$ 12,564	\$ -	٨	\$ 65,125	\$ -	Ÿ	\$ -	\$ -	\$ -	\$ -	•	\$ -
48 Soland			\$ 309,019	\$ 242,712	\$ 57,919	^	\$ 51,472		^	۸	^ -	\$ -	\$ -	\$ -	Ÿ	\$ -
49 Sonon 50 Stanisla					\$ 5,958 \$ 143.217	\$ - \$ 16.386	\$ 62.780	\$ 109,061 \$ 895,814	\$ -	٠ -	\$ -	т	\$ -	\$ -		\$ - \$ -
51 Sutter*		, ,		\$ 73,780	\$ 145,217	\$ 10,386	\$ 02,780	\$ 655,814	\$ -	\$ -	\$ -	\$ -	\$ -	\$ -	'	\$ -
52 Tehan		\$ 9,071	Ψ	\$ 9,071	\$ 9,071	\$ -	\$ -	\$ -	\$ -	\$ -	\$ -	\$ -	\$ -	\$ -	т	\$ -
53 Trinity	* 41	\$ 69,920	\$ -	\$ -	۸	\$ -	۸	\$ 65,899		\$ -			\$ -	\$ -		\$ -
54 Tulare		\$ 962,235	\$ 219,761	\$ 122,155	\$ 101,182	\$ 9,145	\$ 82,679	\$ 427,799	\$ -	\$ -	\$ -	\$ -	\$ -	\$ -	\$ -	\$ -
55 Tuolomr						1								1		
56 Ventur			\$ 261,559	\$ 116,745	\$ 124,250	\$ -	\$ 154,953	\$ 904,106	\$ -	\$ -	\$ -	Ş -	Ş -	\$ -	Ş -	\$ -
57 Yolo* 58 Sutter/Yo	29 ba* 36		Ċ	\$ 12,861	\$ 83.549	٠ -	\$ 4,945 \$ 73,505	\$ 41,533 \$ 178,446	\$ -	\$ -	^ ·	Ÿ	\$ - \$ -	\$ -	Ÿ	\$ - \$ -
Statewide^^	14,728		40,112,723	28,465,452	18,584,750	513,933	4,837,587	60,874,850	539,480	3,458,133	1,180,059	\$ -	^ -	197,570	^ -	861,579

 $<sup>\</sup>hbox{\it *Counties currently submitting claims with the 'KTA' Demonstration Project Identifier}.$ 

<sup>\*\*</sup> Sierra - There is no data listed for Sierra County (Code 46) because Placer County (Code 31) acts as the MHP for both counties and submits service claims for Medi-Cal beneficiaries in both counties.

<sup>\*\*\*</sup> Sutter - There is no data listed for Sutter County (Code 51) because Sutter/Yuba is a combined MHP pursuant to the joint powers agreement between those two counties. All Medi-Cal specialty mental health services claims for Medi-Cal beneficiaries in both counties are submitted under Yuba County's code (Code 58).

 $<sup>\</sup>mbox{^{\sc holdsymbol Data}}$  in the cells have been suppressed to protect patient privacy.

<sup>^^</sup> The Statewide totals shown reflect the actual Statewide totals and incorporates any County data that may have been suppressed.

### Unique Katie A. Subclass Member Count by Type of SMHS Provided by County of Service

For Service Months May 2015 - April 2016 Report Run on 9/2/2014

#	County Name	Unique Katie A. Subclass Members	Total Approved Amount	IHBS Subclass Member Count	ICC Subclass Member Count	Case Management/ Brokerage Subclass Member Count	Crisis Intervention Subclass Member Count	Medication Support Services Subclass Member Count	Mental Health Services Subclass Member Count	Crisis Stabilization Subclass Member Count	Day Rehabilitation Subclass Member Count	Day Treatment Intensive Subclass Member Count	Adult Residential Treatment Services Subclass Member Count	Crisis Residential Treatment Services Subclass Member Count	Hospital Inpatient Subclass Member Count	Hospital Inpatient Admin Subclass Member Count	Psychiatric Health Facility Subclass Member Count
1	Alameda*	604	\$ 9,707,834	109	249	385	36	137	559	50	۸	٨	-	۸	۸	۸	18
3	Alpine Amador*	24	\$ -	- 18	21	17	^	^	14	-	-	-	-	-	-	-	-
4	Butte*	152	\$ 101,961 \$ 1,469,748	66	88	43	12	46	124		۸	-	-	-	-	-	-
5	Calaveras*	26		۸	16	17	۸	^	25			-	-		-	-	_
6	Colusa*	18	\$ 81,172	۸	٨	٨	۸	۸	17	-	-	-	-	•	-	-	-
7	Contra Costa*	417	\$ 8,833,083	136	357	375	34	137	356	34	۸	۸	۸	۸	-	-	-
8	Del Norte*^	20	A 470.055	4.5	27	2.4		^	25				-				
9 10	El Dorado* Fresno*	38 578	\$ 172,266 \$ 3,389,154	16 151	27 120	34 433	12	194	36 526		^	^	-	-	-	-	- 18
11	Glenn*	36	\$ 249.636	29	27	19	۸ ۱۲	۸ ۱	29		-	-	-		-	-	-
12	Humboldt*	71	,	17	56	32	۸	25	70		-	-	-	-	۸	-	-
13	Imperial*	119	\$ 708,766	104	39	27	٨	86	102	-	-	-	-		-	-	-
14	Inyo*^																
15 16	Kern*	190 44	\$ 1,352,023 \$ 212,998	69 21	101 22	36 35	24	95 16	175 41		۸	۸	-	-	-	-	-
17	Kings* Lake	41		۸ 21	39	20	-	- 10	۸ 41	-	-	-	-		-	-	-
18	Lassen*^	12	ψ 13,317		33_	20											
19	Los Angeles*	3,994	\$ 37,673,951	3,677	3,520	2,821	21	87	3,362	-	-	-	-		-	-	-
20	Madera*	166	\$ 350,724	-	12	104	۸	12			-	-	-		-	-	-
21	Marin*	51		17	36	48	۸	^	49		-	-	-	-	-	-	-
22	Mariposa* Mendocino	14 80	\$ 87,663 \$ 317,788	^ 65	72	Λ	-	۸	12	-	-	-	-	-	-	-	-
24	Merced*	125		۸	46	60	۸	۸	121	-		-	-			-	
25	Modoc*^		7,														
26	Mono*^																
27	Monterey	335	\$ 1,943,666	217	263	-	-	-	-	-	-	-	-		-	-	-
28 29	Napa*	30 49	\$ 318,034 \$ 360,433	^ 19	16 32	19 40	۸	13 13			-	-	-	-	-	-	-
30	Nevada* Orange*	1,086	\$ 5,690,927	111	275	534	110	235			-	-	-		-	-	-
31	Placer*	42	\$ 198,303	٨	21	12	۸ ۱۱۱۵	۸	35		-	-	-		-	-	-
32	Plumas*^		,														
33	Riverside*	1,440	\$ 4,593,781	216	618	538	27	460	1,215		۸	٨	-	-	-	-	-
34	Sacramento*	491	\$ 2,406,962	190	324	429	٨	231	415	-	-	-	-	-	-	-	-
35 36	San Benito*^ San Bernardino*	895	\$ 7,109,247	462	630	550	38	307	796	۸	۸	۸	-		۸		٨
37	San Diego*	878	\$ 8,486,771	222	557	388	32		662		263	٨	-	^	^	-	٨
38	San Francisco*	283	\$ 9,813,099	233	225	237	۸	32			-	-	-	-	-	-	-
39	San Joaquin*	300	\$ 1,670,700	81	155	261	33	116	250	۸	-	٨	-	۸	-	-	٨
40	San Luis Obispo*	154	\$ 3,152,910	107	133	118	17	60			-	۸	-		-	-	۸
41	San Mateo* Santa Barbara*	117 172	\$ 1,558,107 \$ 1,929,894	46 50	84 131	55 138	^ 16	41 82			-	۸	-	-	-	-	-
42	Santa Barbara*	543	\$ 1,929,894 \$ 2,779,209	445	536	138 419	16	82	336		-	-	-	*	-	-	-
44	Santa Cruz*	106	\$ 1,408,185	99	77	70	۸	^	79			۸	-	-	-	-	-
45	Shasta*	81		29	69	59	٨	48			۸	٨	-	•	_	-	-
46	Sierra**	-		-	-	-	-	-	-	-	-	-	-	-	-	-	-
47	Siskiyou*	35		18	20	21	-	^ 24	33		-	-	-	-	-	-	-
48 49	Solano* Sonoma	123 103	\$ 1,853,097 \$ 197,767	40 66	82 97	72 43	N.	34	110 56		^	٨	-	-	-	-	-
50	Stanislaus*	136		40	49	81	- 18	72	124		^	Α	-	-	-	-	-
51	Sutter***	-	, , , , , , , ,	-	-	-	-		-	-	-	-	-	-	-	-	-
52	Tehama	34	\$ 9,071	-	34	34	-	-	-	-	-	-	-	-	-	-	-
53	Trinity*	41		-	-	۸	-	^	41		-	-	-	•	-	-	-
54	Tulare*	128	\$ 962,235	53	109	98	12	44	115	-	-	-	-	-	-	-	-
55 56	Tuolomne*^ Ventura*	229	\$ 1,561,613	95	154	124		43	186								
57	Yolo*	229	\$ 1,561,613	A 95	154	Λ 124	-	13			-	Λ	-	-	-	-	-
58	Sutter/Yuba*	36		-	۸	30	٨	23			-	-	-	-	-	-	-
	Statewide^^	14,728	\$ 128,750,021	7,411	9,601	8,923	523	3,203	12,158	251	279	57	^	^	15	٨	50

 $<sup>\</sup>hbox{\it *Counties currently submitting claims with the 'KTA' Demonstration Project Identifier}.$ 

<sup>\*\*</sup> Sierra - There is no data listed for Sierra County (Code 46) because Placer County (Code 31) acts as the MHP for both counties and submits service claims for Medi-Cal beneficiaries in both counties.

<sup>\*\*\*</sup> Sutter - There is no data listed for Sutter County (Code 51) because Sutter/Yuba is a combined MHP pursuant to the joint powers agreement between those two counties. All Medi-Cal specialty mental health services claims for Medi-Cal beneficiaries in both counties are submitted under Yuba County's code (Code 58).

<sup>^</sup> Data in the cells have been suppressed to protect patient privacy.

<sup>^^</sup> The Statewide totals shown reflect the actual Statewide totals and incorporates any County data that may have been suppressed.

# **Katie A. Services Report Technical Definitions**

#### Data Source:

Short Doyle Medi-Cal II (SD2), Copy of Production Database

### Methodology:

- 1. The SD2 Copy of Production Database is queried for Payer Claim Control Numbers (ID numbers that are unique to each service line) found with a Demonstration Project Identifier (DPI) value set to "KTA" and/or claimed with Intensive Care Coordination (T1017, HK) or Intensive Home Based Services (H2015, HK) services
- 2. The query filters out voided, replaced, and denied claims

### Variables, Assumptions, and Limitations:

- 1. This report defines the subclass as the total number of youth linked to claims with a DPI of "KTA" or claims billed with either Intensive Care Coordination or Intensive Home Based Services that were adjudicated and approved through the SDMC claiming system
- 2. Not all counties have implemented the "KTA" claim indicator so their claims may be under reported for services other than ICC and IHBS
- **3.** While this report provides information on a county by county basis, it does not provide information regarding the factors that lead to possible differences among counties in their implementation of ICC and IHBS and provision of other Specialty Mental Health Services (SMHS) to subclass members
- **4.** Claims were being denied due to use of a secondary modifier with ICC and IHBS claims. A SDMC system change was implemented on 5/30/14 to correct this and Counties are in the process of submitting replacement claims
- · These service modifiers indicated Telephone or Community
- · The claiming policy has been updated as follows:

"ICC and IHBS should be provided in the community and may be provided via telehealth and telephone in instances consistent with TCM and Mental Health Services. Activities unique to ICC and IHBS, such as the Children and Family Team, should be performed face to face as often as possible to address the needs of the child and achieve the level of intensity that these services require."

5. Claim lag: In the Short Doyle Medi-Cal II data system, there is typically claim lag between claim approval and the month of service, so the more recent month totals are typically less than older service month totals