Katie A. Specialty Mental Health Services Report - Fiscal Year 2013/2014 Report run on 2/9/2016

Overview

The federal court's jurisdiction over the Katie A. lawsuit formally ended on December 1, 2014. The Katie A. v Bonta lawsuit Settlement Agreement outlined a series of actions that are intended to transform the way children and youth who are in foster care or who are at imminent risk of foster care placement receive access to mental health services consistent with a Core Practice Model (CPM) that creates a coherent and all-inclusive approach to service planning and delivery. The Settlement Agreement also specifies that children and youth who meet subclass criteria (as defined in the Settlement Agreement) are eligible to receive Intensive Care Coordination (ICC), Intensive Home Based Services (IHBS), and Therapeutic Foster Care (TFC) (once approved as a Medi-Cal service). County MHPs are required to provide ICC and IHBS services to subclass members. MHPs provide ICC and IHBS and claim federal reimbursement through the Short-Doyle/Medi-Cal (SDMC) claiming system.

The Department of Health Care Services' (DHCS) Mental Health Services Division (MHSD) Information Notice 13-11 instructed counties of the Short-Doyle/Medi-Cal (SDMC) system changes required to support the implementation of ICC and IHBS which included submitting claims with a Demonstration Project Identifier (DPI) of "KTA" and procedure codes (T1017, HK) for Intensive Care Coordination and (H2015, HK) for Intensive Home Based Services.

Purpose of Report

This report displays metrics associated with approved claims for services provided to the Katie A. subclass members. It will be updated monthly and posted during the third week of every month beginning in March 2014.

Some important objectives of the Katie A. Settlement Agreement are to collect existing data specific to the subclass in order to evaluate utilization and timely access to appropriate care and to post data that is useful to counties, stakeholders, and State departments in addressing the needs of subclass members. This report is one of many activities the State has undergone in order to achieve these objectives. Subject to some important limitations, this report provides information regarding the number of subclass members and their service utilization. It also includes service utilization by county and this assists in gauging counties' progress implementing ICC and IHBS.

While this report provides valuable information, it is important to note that there are factors, such as claim lag of up to 12 months, which must be considered. In addition, while this report provides information on a county by county basis, it does not provide information regarding the factors that lead to possible differences among counties in their implementation of ICC and IHBS and provision of other Specialty Mental Health Services (SMHS) to subclass members.

Report Highlights

- ▶ The number of subclass members for this reporting period is 11,792 (statewide) compared to 11,792 for the last reporting period.
- ► Total approved amount to date is \$102,333,555 (statewide) compared to \$102,333,555 for the last reporting period.
- ► The total amount of ICC minutes provided to subclass members to date is 12,984,983 (statewide) compared to 12,984,983 for the last reporting period.
- The total amount of IHBS minutes provided to subclass members to date is 14,489,714 (statewide) compared to 14,489,714 for the last reporting period.
- ▶ The number of subclass members that have received ICC to date is 6,798 (statewide) compared to 6,798 for the last reporting period.
- ▶ The number of subclass members that have received IHBS to date is 5,391 (statewide) compared to 5,391 for the last reporting period.
- ► The total number of counties with approved claims for ICC and/or IHBS is 44.
- ► The total number of counties using the KTA Demonstration Project Identifier is 48.

Katie A. Specialty Mental Health Services Report - Fiscal Year 2013/2014

Report run on 2/9/2016

Definitions

• Approved Service Claims: The total number of approved service lines adjudicated through the SDMC claiming system regardless of minutes or duplicate subclass member counts.

• Total Amount of Approved Katie A Services: The sum of all total approved amounts by the SDMC claiming system for claims with a DPI of "KTA" or claims billed with either Intensive Care Coordination or Intensive Home Based Services.

• Approved ICC & IHBS Minutes*: The total number of approved Intensive Care Coordination and Intensive Home Based Services minutes adjudicated through the SDMC claiming system.

• Unduplicated Katie A. Subclass Members: The total number of unique Katie A subclass members linked to claims adjudicated and approved through the SDMC claiming system in a particular month (bar graph charts) or for previous 12 months (county table).

• SMHS Provided to Katie A. Subclass Members: Any Specialty Mental Health Services adjudicated and approved through the SDMC claiming system with the "KTA" DPI or billed with either Intensive Care Coordination or Intensive Home Based Services.

* Please see Page 72 of the <u>MHSD Medi-Cal Billing Manual</u> for more information on SMHS procedures.

Notes Updated: August 18, 2014

1) Claims were being denied due to use of a secondary modifier with ICC and IHBS claims. These service modifiers indicated Telephone or Community. The claiming policy has been updated as follows: ICC and IHBS should be provided in the community and may be provided via telehealth and telephone in instances consistent with TCM and Mental Health Services. Activities unique to ICC and IHBS, such as the Children and Family Team, should be performed face to face as often as possible to address the needs of the child and achieve the level of intensity that these services require. A SDMC system change was implemented on 5/30/14 to correct this and Counties are in the process of submitting replacement claims.

2) There is typically claim lag between claim approval and the month of service, so the more recent month totals are typically less than older service month totals.

3) Not all counties have implemented the "KTA" claim indicator so their claims may be under reported for services other than ICC and IHBS.

4) County Table (pages 9 – 11) data elements have been suppressed or combined in county regions to protect client privacy. The OOC County Tables (formerly pages 12 – 14) have been removed to protect client privacy.

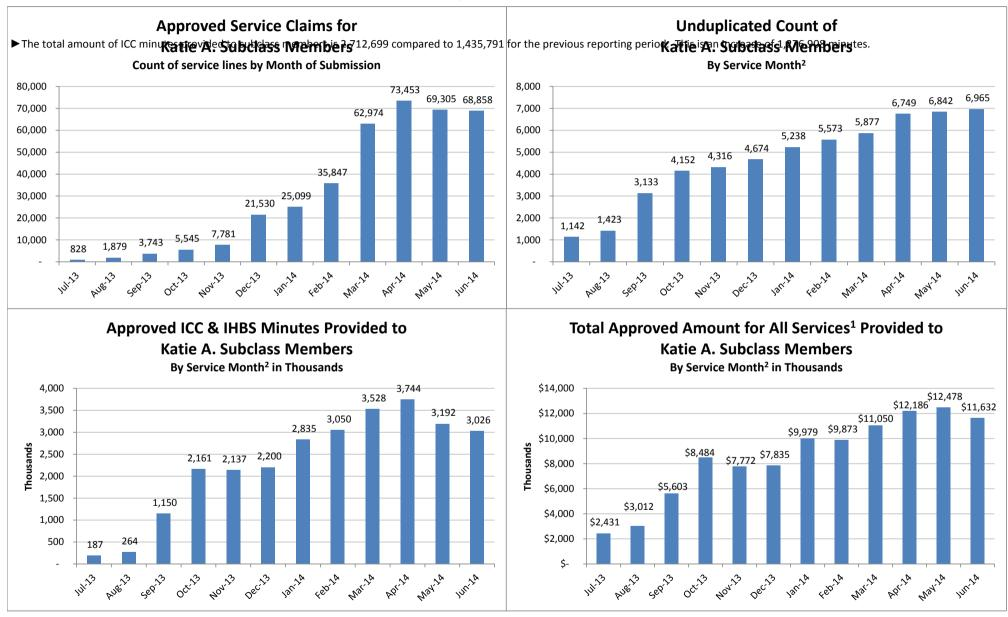
Please contact Medi-Cal County Claims Customer Service (MedCCC) at MedCCC@dhcs.ca.gov or 916-650-6525 for any questions regarding this report.

SMHS Provided to Katie A. Subclass Members by Month

Procedure Codes H2015 (IHBS)/T1017 (ICC), Modifier HK; And

Claims Submitted with DPI Element "KTA"

Report Run on 2/9/2016

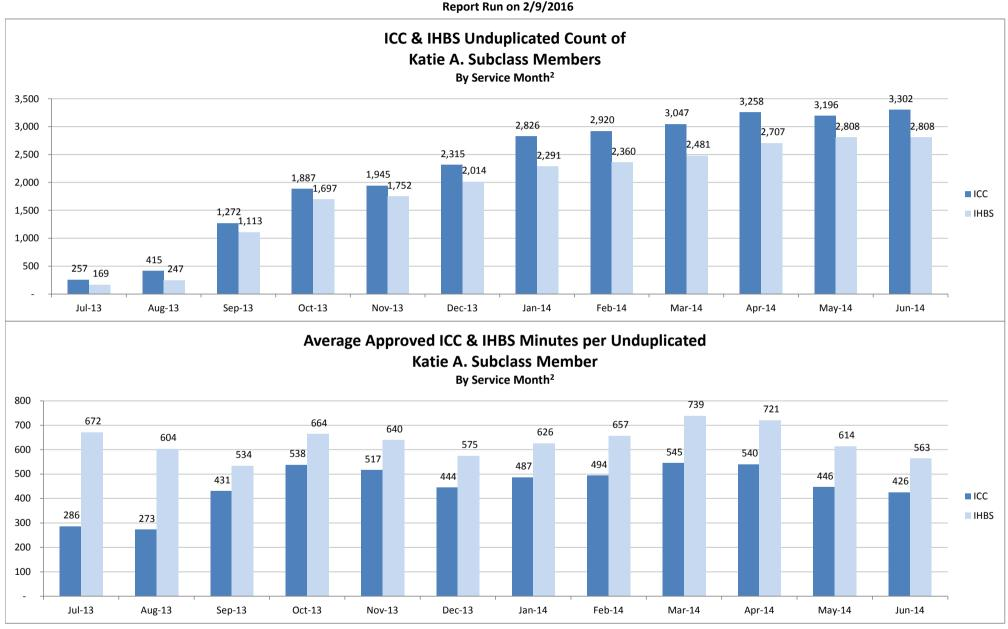


¹All services are defined as any services billed on a claim with a "KTA" Demonstration Project Identifier or ICC, IHBS services.

² Recent service months are affected by claim lag and, in general, do not represent the entire amount of services performed at the time this report is run. Please see the "Notes Updated" section on page 2 of this report for more information on claim lag or systemic issues that may be currently affecting claiming.

SMHS Provided to Katie A. Subclass Members by Month

Procedure Codes H2015 (IHBS)/T1017 (ICC), Modifier HK; And Claims Submitted with DPI Element "KTA"



¹All services are defined as any services billed on a claim with a "KTA" Demonstration Project Identifier or ICC, IHBS services.

² Recent service months are affected by claim lag and, in general, do not represent the entire amount of services performed at the time this report is run. Please see the "Notes Updated" section on page 2 of this report for more information on claim lag or systemic issues that may be currently affecting claiming.

SMHS Provided to Katie A. Subclass Members by Month

Procedure Codes H2015 (IHBS)/T1017 (ICC), Modifier HK; And Claims Submitted with DPI Element "KTA" Report Run on 2/9/2016

Supplemental Accessibility Tables

Table Name: Approved Service Claims for Katie A. Subclass Members, Count of service lines by Month of Submission

Jul-13	Aug-13	Sep-13	Oct-13	Nov-13	Dec-13	Jan-14	Feb-14	Mar-14	Apr-14	May-14	Jun-14
828	1,879	3,743	5,545	7,781	21,530	25,099	35,847	62,974	73,453	69,305	68,858

Table Name: Unduplicated Count of Katie A. Subclass Members, Count of service lines by Month of Submission, By Service Month²

J	ul-13	Aug-13	S	Sep-13	Oct-13	Nov-13	Dec-13	Jan-14	Feb-14	Mar-14	Apr-14	May-14	Jun-14
	1,142	1,	423	3,133	4,152	4,316	4,674	5,238	5,573	5,877	6,749	6,842	6,965

Table Name: Approved ICC & IHBS Minutes Provided to Katie A. Subclass Members, By Service Month²

Jul-13	Aug-13	Sep-13	Oct-13	Nov-13	Dec-13	Jan-14	Feb-14	Mar-14	Apr-14	May-14	Jun-14
187,356	263,768	1,150,375	2,160,539	2,137,470	2,200,124	2,835,031	3,050,416	3,527,756	3,744,426	3,191,698	3,025,739

Table Name: Total Approved Amount for All Services¹ Provided to Katie A. Subclass Members, By Service Month²

Jul-13	Aug-13	Sep-13	Oct-13	Nov-13	Dec-13	Jan-14	Feb-14	Mar-14	Apr-14	May-14	Jun-14
\$ 2,431,455	\$ 3,012,166	\$ 5,603,016	\$ 8,483,556	\$ 7,772,088	\$ 7,834,554	\$ 9,979,001	\$ 9,873,210	\$ 11,049,576	\$ 12,185,674	\$ 12,477,649	\$ 11,631,610

Table Name: ICC & IHBS Unduplicated Count of Katie A. Subclass Members, By Service Month²

	Jul-13	Aug-13	Sep-13	Oct-13	Nov-13	Dec-13	Jan-14	Feb-14	Mar-14	Apr-14	May-14	Jun-14
ICC	257	415	1,272	1,887	1,945	2,315	2,826	2,920	3,047	3,258	3,196	3,302
IHBS	169	247	1,113	1,697	1,752	2,014	2,291	2,360	2,481	2,707	2,808	2,808

Table Name: Average Approved ICC & IHBS Minutes per Unduplicated Katie A. Subclass Member, By Service Month²

	Jul-13	Aug-13	Sep-13	Oct-13	Nov-13	Dec-13	Jan-14	Feb-14	Mar-14	Apr-14	May-14	Jun-14
ICC	286	273	431	538	517	444	487	494	545	540	446	426
IHBS	672	604	534	664	640	575	626	657	739	721	614	563

¹All services are defined as any services billed on a claim with a "KTA" Demonstration Project Identifier or ICC, IHBS services.

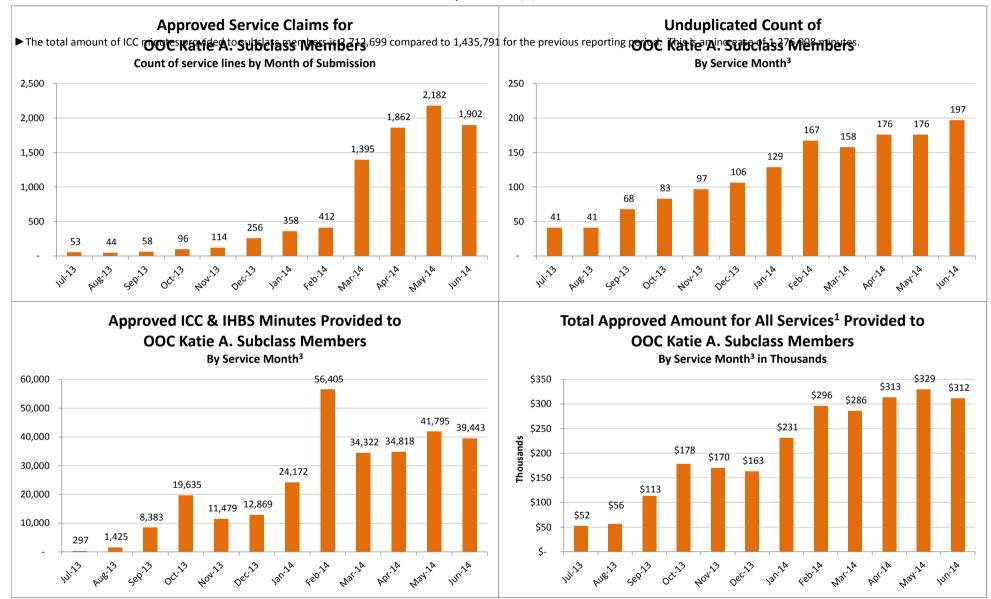
² Recent service months are affected by claim lag and, in general, do not represent the entire amount of services performed at the time this report is run. Please see the "Notes Updated" section on page 2 of this report for more information on claim lag or systemic issues that may be currently affecting claiming.

SMHS Provided to Katie A. Subclass Members Treated Out of County (OOC)¹ by Month

Procedure Codes H2015 (IHBS)/T1017 (ICC), Modifier HK; And

Claims Submitted with DPI Element "KTA"

Report Run on 2/9/2016



¹Out of County (OOC) is defined as a claim submitted for a Katie A. Subclass Member where the Medi-Cal county of responsibility differs from the county of service.

²All Services is defined as any services billed on a claim with a "KTA" Demonstration Project Identifier or ICC, IHBS services.

³ Recent service months are affected by claim lag and, in general, do not represent the entire amount of services performed at the time this report is run. Please see the "Notes Updated" section on page 2 of this report for more information on claim lag or systemic issues that may be currently affecting claiming.

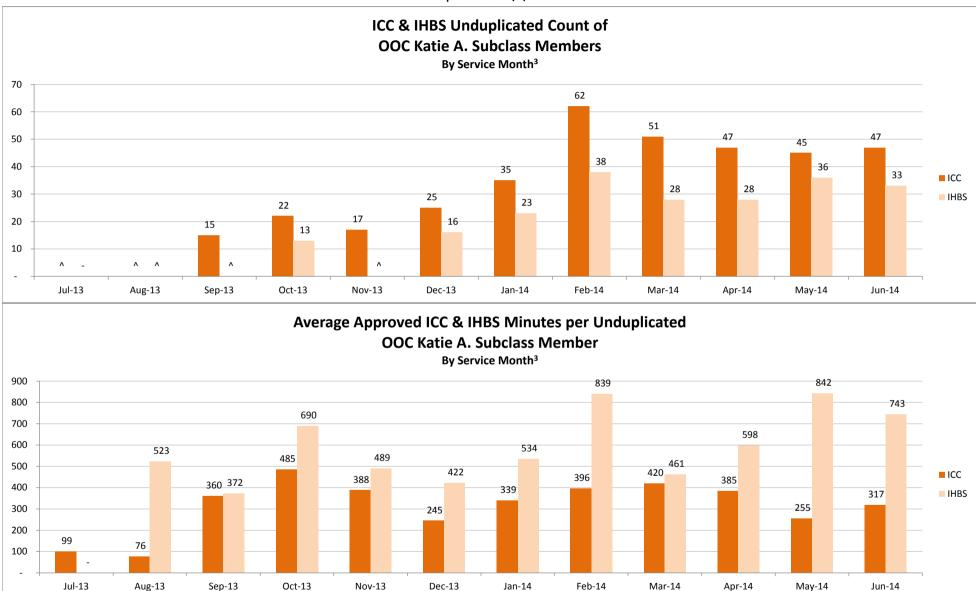
^ Data has been suppressed to protect patient privacy.

SMHS Provided to Katie A. Subclass Members Treated Out of County (OOC)¹ by Month

Procedure Codes H2015 (IHBS)/T1017 (ICC), Modifier HK; And

Claims Submitted with DPI Element "KTA"

Report Run on 2/9/2016



¹ Out of County (OOC) is defined as a claim submitted for a Katie A. Subclass Member where the Medi-Cal county of responsibility differs from the county of service.

² All Services is defined as any services billed on a claim with a "KTA" Demonstration Project Identifier or ICC, IHBS services.

³ Recent service months are affected by claim lag and, in general, do not represent the entire amount of services performed at the time this report is run. Please see the "Notes Updated" section on page 2 of this report for more information on claim lag or systemic issues that may be currently affecting claiming.

^ Data has been suppressed to protect patient privacy.

SMHS Provided to Katie A. Subclass Members Treated Out of County (OOC)¹ by Month

Procedure Codes H2015 (IHBS)/T1017 (ICC), Modifier HK; And

Claims Submitted with DPI Element "KTA"

Report Run on 2/9/2016

Supplemental Accessibility Tables

Table Name: Approved Service Claims for OOC Katie A. Subclass Members, Count of service lines by Month of Submission

Jul-13	Aug-13	Sep-13	Oct-13	Nov-13	Dec-13	Jan-14	Feb-14	Mar-14	Apr-14	May-14	Jun-14
53	44	58	96	114	256	358	412	1,395	1,862	2,182	1,902

Table Name: Unduplicated Count of OOC Katie A. Subclass Members, Count of service lines by Month of Submission, By Service Month³

Jul-13	}	Aug-13	Sep-13		Oct-13	Nov-13	Dec-13	Jan-14		Feb-14	Mar-14	Apr-14	May-14	Jun-14	
	41	4	L	68	83	97	10	5	129	167	158	176	176	19	97

Table Name: Approved ICC & IHBS Minutes Provided to OOC Katie A. Subclass Members, By Service Month³

Jul-13	Aug-13	Sep-13	Oct-13	Nov-13	Dec-13	Jan-14	Feb-14	Mar-14	Apr-14	May-14	Jun-14
297	1,425	8,383	19,635	11,479	12,869	24,172	56,405	34,322	34,818	41,795	39,443

Table Name: Total Approved Amount for All Services² Provided to OOC Katie A. Subclass Members, By Service Month³

J	ul-13		Aug-1	.3	Sep-	13	Oct-	13	Nov-	-13	Dec-	13	Jan-1	L4	Feb-	14	Mar-	14	Apr-1	L4	May	/-14	Jun-	14
	\$	52,482	\$	56,025	\$	113,193	\$	178,195	\$	170,271	\$	163,273	\$	231,212	\$	296,105	\$	285,855	\$	313,119	\$	329,312	\$	311,672

Table Name: ICC & IHBS Unduplicated Count of OOC Katie A. Subclass Members, By Service Month³

	Jul-13	Aug-13	Sep-13	Oct-13	Nov-13	Dec-13	Jan-14	Feb-14	Mar-14	Apr-14	May-14	Jun-14
ICC	^	^	15	22	17	25	35	62	51	47	45	47
IHBS	-	^	^	13	^	16	23	38	28	28	36	33

Table Name: Average Approved ICC & IHBS Minutes per Unduplicated OOC Katie A. Subclass Member, By Service Month³

	Jul-13	Aug-13	Sep-13	Oct-13	Nov-13	Dec-13	Jan-14	Feb-14	Mar-14	Apr-14	May-14	Jun-14
ICC	99	76	360	485	388	245	339	396	420	385	255	317
IHBS	-	523	372	690	489	422	534	839	461	598	842	743

¹ Out of County (OOC) is defined as a claim submitted for a Katie A. Subclass Member where the Medi-Cal county of responsibility differs from the county of service.

²All Services is defined as any services billed on a claim with a "KTA" Demonstration Project Identifier or ICC, IHBS services.

³ Recent service months are affected by claim lag and, in general, do not represent the entire amount of services performed at the time this report is run. Please see the "Notes Updated" section on page 2 of this report for more information on claim lag or systemic issues that may be currently affecting claiming.

^ Data has been suppressed to protect patient privacy.

Total Units of SMHS Provided to Katie A. Subclass Members by County of Service

For Service Months July 2013 - June 2014

Report Run o	n 2/9/2016

#	County Name	Unique Katie A. Subclass Members	Total Approved Amount	IHBS (Minutes)	ICC (Minutes)	Case Management/ Brokerage (Minutes)	Crisis Intervention (Minutes)	Medication Support Services (Minutes)	Mental Health Services (Minutes)	Crisis Stabilization (Hours)		Day Treatment Intensive (1/2 Day Increments)	Adult Residential Treatment Services (Days)	Crisis Residential Treatment Services (Days)	Hospital Inpatient (Days)	Hospital Inpatient Admin (Days)	Psychiatric Health Facility (Days)
1	Alameda*	444	\$ 9,798,592	99,503	121,731	229,236	11,845	65,028	3,006,573	755	۸	37,818	۸	۸	۸	-	^
2	Alpine	-	\$ -	-	-	-	-	-	-	-	-	-	-	-	-	-	-
3	Amador* Butte*	15 235	\$ 43,802 \$ 1,556,270	- 128,113	65,611	^ 8.347	^ 5.407	^ 36.405	9,876 433.319	-	-	-	-	-	-	-	-
4	Calaveras*^	235	\$ 1,550,270	120,113	05,011	8,347	5,407	30,405	433,319	~	~	~		-	-	-	~
6	Colusa*	18	\$ 45,648	-	٨	^		٨	19,703		-	-	-		-		-
7	Contra Costa*	262	\$ 5,308,786	85,135	125,998	187,474	17,379	94,559	1,352,120	1,106	۸	11,154	-	-	-	-	-
8	Del Norte*^																
9	El Dorado*	32		۸	22,185	2,901	-	-	7,983		-	-	-	-	-	-	-
10	Fresno*	407	\$ 4,252,126	728,250	271,869	91,102	12,525	40,845	592,449	۸		۸	-	-	-	-	۸
11	Glenn*	14		۸	4,940	^	-	^	28,343	-	-	-	-	-	-	-	-
12 13	Humboldt* Imperial	57 15		-	103,784 7,770	23,680	Λ	13,205	200,232	Λ	-	ĸ	-	-	-		-
13	Invo*^	15	Ş 40,247		7,770	-	-	-	-	-	-		-	-	-	-	-
15	Kern*	246	\$ 1,203,846	8,646	29,014	5,482	۸	22,184	339,400	289	۸	۸	-	-	۸	-	۸
16	Kings*	26	\$ 128,946	24,609	Λ	3,211	۸	^	25,147		-	-	-		-	-	-
17	Lake^																
18	Lassen*	12	\$ 43,287	-		^	^	^	^		-	۸	-	-	-	-	-
19	Los Angeles*	3,675	\$ 29,352,923	9,364,039	9,491,947	8,601	۸	31,825	575,409	-	-	-	-	-	-	-	-
20 21	Madera* Marin*	87		-	- 57,818	20,178 15,626	۸	2,630	44,237 45,984	-	-	-		-	-	-	-
21	Mariposa*^	42	\$ 501,804	~	57,818	15,626	-	~	45,984	A	-	-	-	-	-	-	-
23	Mendocino	70	\$ 271,757	52,635	71,192	-		-	-	-	-	-		-	-	-	
24	Merced*	67		-	10,520	8,579	۸	-	40,422		-	-	-	-	-	-	-
25	Modoc*^				,												
26	Mono*^																
27	Monterey	320	\$ 556,317	432,581	119,008	-	-	-	-	-	-	-	-	-	-	-	-
28	Napa*	18		-	-	3,500	^	^	15,283		-	-	-	-	-		-
29 30	Nevada* Orange*	47 958	\$ 348,241 \$ 7,073,486	26,941 161,530	25,058 379,892	22,939 349,628	43,800	138,858	69,065 1.574.427	-	-	-	-	-	-	-	-
30	Placer*	110	\$ 7,073,486 \$ 249,938	19,221	13,226	2,528	43,800	130,000	60.663	-		-	-		-	-	-
32	Plumas*^	110	ç 243,550	13,221	15,220	2,320			00,005								
33	Riverside*	1,211	\$ 2,997,994	250,142	163,398	262,241	3,554	55,633	1,534,017	۸	-	۸	-	-	-	-	-
34	Sacramento*	467	\$ 3,988,381	283,724	159,854	781,980	۸	113,149	1,924,754	-	-	-	-	-	-	-	-
35	San Benito*^																
36	San Bernardino*	320	\$ 2,251,355	414,812	196,440	51,834	۸	22,608	1,028,756	-	۸	۸	-	-	-	-	۸
37	San Diego*	796	\$ 9,790,474	249,920	434,517	17,625 118,994	3,744	129,729	1,383,686 1,152,789	775	142,702	10,614 22,536	-	-	۸	-	۸
38 39	San Francisco* San Joaquin*	354 395	\$ 10,872,114 \$ 1,539,563	1,542,761 92,443	727,160 113,224	118,994 64,033	2,754 3,227	37,727 21,333	1,152,789 279,264	-	~	^ 22,536	-	-		-	-
40	San Luis Obispo*	108	\$ 675,421	125,213	25,870	12,284		4,934	92,529	-	-	^	^	-	-	-	^
41	San Mateo*	106	\$ 2,123,268	52,538	21,197	50,878	۸	22,526	345,928	۸	۸	8,730	۸	-	-	-	-
42	Santa Barbara*	87	\$ 459,938	۸	18,098	39,672	۸	10,614	206,935	-	۸	-	-	۸	-	-	-
43	Santa Clara*^																
44	Santa Cruz*	68	\$ 878,046	73,285	33,200	23,843	^	^	211,004	-	^	^	-	-	-	-	-
45 46	Shasta* Sierra**	96		9,779	60,487	42,647	۸	30,161	202,659		۸	۸	-	-	-	-	-
46	Siskiyou*	- 54	Ŧ	3,278	- 12,884	- 5,953	-	-	- 34,821		-	-	-				-
47	Solano	35		37,229	15,850		-	··· ·	- 54,821	-	-	-	-	-	-	-	
49	Sonoma	-	\$ -	-	-	-	-	-	-	-	-	-	-	-	-	-	-
50	Stanislaus*	134	\$ 1,405,665	-	-	36,655	4,777	10,590	573,468	-	-	۸	-	-	-	-	-
51	Sutter***	-	\$ -	-	-	-	-	-	-	-	-	-	-	-	-	-	-
52	Tehama	-	\$ -	-		-	-	-	-	<u> </u>	-	-	-	-	-	-	-
53	Trinity*	58	\$ 238,675	-	-	4,816	^	۸	95,214	-	-	-	-	-	-	-	-
54 55	Tulare* Tuolomne*^	151	\$ 743,496	73,792	32,667	57,390	Λ	19,390	120,867	-	-	-	-		-	-	-
55	Ventura*	60	\$ 322,113	24,655	21,996	6,211	۸	۸	82,295			_			_		
57	Yolo*^	00	y 522,115	24,000	21,550	0,211			02,233		-						
58	Sutter/Yuba*	36	\$ 222,980	-	-	26,901	۸	7,476	26,857	-	-	-	-	-	-	-	٨
	Statewide^^	11,792	\$ 102,333,555	14,489,714	12,984,983	2,600,016	128,379	952,908	17,790,473	3,926	168,240	110,353	۸	^	160	-	586

* Counties currently submitting claims with the 'KTA' Demonstration Project Identifier.

** Sierra - There is no data listed for Sierra County (Code 46) because Placer County (Code 31) acts as the MHP for both counties and submits service claims for Medi-Cal beneficiaries in both counties.

*** Sutter - There is no data listed for Sutter County (Code 51) because Sutter/Yuba is a combined MHP pursuant to the joint powers agreement between those two counties. All Medi-Cal specialty mental health services claims for Medi-Cal beneficiaries in both counties are submitted under Yuba County's code (Code 58).

^ Data in the cells have been suppressed to protect patient privacy.

^^ The Statewide totals shown reflect the actual Statewide totals and incorporates any County data that may have been suppressed.

Total Approved Amounts of SMHS Provided to Katie A. Subclass Members by County of Service

For Service Months July 2013 - June 2014 Report Run on 2/9/2016

		Unique Katie A.	Total Approved	IHBS	ICC	Case Management/	Crisis Intervention	Medication Support	Mental Health	Crisis Stabilization	Day Rehabilitation	Day Treatment	Adult Residential	Crisis Residential	Hospital Inpatient	Hospital Inpatient	Psychiatric Health
#	County Name	Subclass Members	Amount	INDS		Brokerage	Crisis intervention	Services	Services		Day Kenabilitation	Intensive	Treatment Services	Treatment Services	Hospital Inpatient	Admin	Facility
1	Alameda*	444	\$ 9,798,592	\$ 259,797	\$ 246,046	\$ 413,170	\$ 38,548	\$ 270,304	\$ 6,987,508	\$ 129,751	^	\$ 887,955	٨	۸	٨	Ś	^
2	Alpine	-	\$ -	\$ -	\$ -	\$ -	\$ -	\$ -	\$ 0,507,500 \$ -	\$ <u>125,751</u>	\$ -	\$ -	\$ -	\$-	\$ -	ş -	\$ -
3	Amador*	15		\$ -	^	۸	^	۸	\$ 25,776	\$ -	\$ -	\$ -	\$ -	\$ -	\$ -	\$ -	\$ -
4	Butte*	235	\$ 1,556,270	\$ 219,584	\$ 108,806	\$ 13,900	\$ 17,258	\$ 154,440	\$ 856,455	۸	۸	۸	\$-	\$-	\$-	\$-	۸
5	Calaveras*^	10	¢ 45.640	¢			¢		\$ 41.806	ć	<i>*</i>	<i>č</i>	ć	ć	<i>k</i>	<i>k</i>	¢
6 7	Colusa* Contra Costa*	18 262	\$ 45,648 \$ 5,308,786	\$ 220,129	\$ 200,932	\$ 370,921	\$ 54,300	\$ 425,517		\$ 97,268	> - ^	\$ 445,263	\$ - \$	\$ - \$	\$ - ¢	\$ - ¢	\$ - \$ -
8	Del Norte*^	202	\$ 5,506,780	Ş 220,123	\$ 200,952	Ş 570,521	Ş 54,500			Ş 57,200		Ş 443,203		- Ç	- ب	_ ب	- <u>-</u>
9	El Dorado*	32	\$ 72,465	۸	\$ 45,880	\$ 6,003	\$-	\$-	\$ 16,976	\$-	\$-	\$-	\$-	\$-	\$-	\$-	\$-
10	Fresno*	407		\$ 1,823,841	\$ 527,295		\$ 52,826			۸	\$-	۸	\$ -	\$ -	\$ -	\$-	^
11	Glenn*	14			\$ 9,141	^	\$ -	^	\$ 59,021		\$ -	\$ -	\$ -	\$ -	\$ -	\$ -	\$ -
12 13	Humboldt*	57 15		<u>ې -</u>	\$ 158,118 \$ 19,668		۸ ذ	\$ 53,811	\$ 506,210		\$ - \$ -	۸ ذ	\$ - \$ -	\$ -	\$ -	\$ -	ş - \$ -
13	Imperial Inyo*^	15	y 40,247		÷ 19,008		- ب	- -		- -	- ب	- ب	- ب	- ب	- ب	- ب	- <u>-</u>
15	Kern*	246	\$ 1,203,846	\$ 21,480	\$ 58,416	\$ 10,217	۸	\$ 106,530	\$ 868,274	\$ 27,254	۸	۸	\$ -	\$ -	۸	\$ -	۸
16	Kings*	26			۸	\$ 5,732	۸	^	\$ 55,706	\$ -	\$ -	\$ -	\$ -	\$-	\$-	\$-	\$-
17	Lake^																
18 19	Lassen*	12	\$ 43,287 \$ 29,352,923	\$ -	\$ - \$ 12,587,433	^ \$ 11,597	^	^ \$ 87,239	^ \$ 851,598	Ŷ	\$ -	^	Ş -	<u></u> -	\$ -	\$ -	\$ -
20	Los Angeles* Madera*	3,675 87		\$ 15,811,726	\$ 12,587,433 \$ -	\$ 11,597	^	\$ 87,239 \$ 11,370			\$ - \$ -	\$ - \$	Ŧ	\$ - \$ -	\$ - \$ -	\$ - \$	\$ - \$ -
20	Marin*	42		,	\$ 131,665		\$ -	^ 11,570	\$ 176,918		\$ -		\$ -	\$ -	\$ -	\$ -	\$ -
22	Mariposa*^		+		+	÷,	· T		+		- -	т	T	Ť	· ·	· ·	
23	Mendocino	70		\$ 132,421	\$ 139,336		\$-	\$-	\$-	Ŷ	\$-	\$-	\$-	\$-	\$-	\$-	\$ -
24	Merced*	67	\$ 286,575	\$-	\$ 46,067	\$ 37,400	۸	\$-	\$ 202,514	\$-	\$-	\$-	\$-	\$-	\$-	\$-	\$ -
25	Modoc*^																
26 27	Mono*^ Monterey	320	\$ 556,317	\$ 244,419	\$ 311,898	Ś	Ś.	Ś .	Ś.	Ś.	\$ -	ć .	\$ -	ć .	ć .	Ś.	Ś -
28	Napa*	18			\$ -	\$ 15,785	×	Л	\$ 43,302	Ŧ	\$ -		\$ -	\$ -	ş \$ -	ş \$-	ş \$-
29	Nevada*	47		\$ 67,271	\$ 48,084		۸	^	\$ 173,791		\$ -	\$ -	\$ -	\$ -	\$ -	\$ -	\$ -
30	Orange*	958		\$ 313,005	\$ 812,517		\$ 236,974				\$-	\$-	\$-	۸	\$ -	\$-	\$ -
31	Placer*	110	\$ 249,938	\$ 34,109	\$ 27,132	\$ 12,124	۸	۸	\$ 175,910	\$ -	\$-	\$ -	\$-	\$ -	\$-	\$-	\$ -
32 33	Plumas*^ Riverside*	1,211	\$ 2,997,994	\$ 355,807	\$ 194,198	\$ 307,932	\$ 5,640	\$ 179,266	\$ 1,882,742	^	ć	•	ć	ć	ć	ć	ć
34	Sacramento*	467	\$ 2,997,994 \$ 3,988,381	\$ 359,740	\$ 200,893		\$ 5,040 ^	\$ 179,266		ś.	\$ -	ś.	\$ - \$	\$ -	\$ = \$ _	\$ - \$	
35	San Benito*^	407	<i>ç</i> 5,566,561	<i>Ş</i> 333,740	200,055	<i>Ş</i> 055,715			<i>\$ 2,210,000</i>	Ŷ	. .	Ý	Ŷ	Ŷ	Ý	Ý	ý.
36	San Bernardino*	320	\$ 2,251,355	\$ 406,892	\$ 203,198	\$ 73,856	^	\$ 59,642	\$ 1,443,920	\$ -	٨	۸	\$-	\$-	\$-	\$-	۸
37	San Diego*	796	\$ 9,790,474	\$ 674,714	\$ 898,410	\$ 36,244	\$ 15,032	\$ 631,779		\$ 39,329	\$ 3,265,737	\$ 374,745	\$ -	\$ -	۸	\$-	۸
38	San Francisco*	354			\$ 1,613,429		\$ 14,659			\$ -	^	\$ 832,667	\$ -	\$ -	\$ -	\$ -	\$ -
39 40	San Joaquin* San Luis Obispo*	395 108			\$ 201,459 \$ 73,626		\$ 13,274	\$ 111,580 \$ 18,296		\$ - ¢	\$ - \$ -	^	\$ - ^	\$ - ¢	\$ - \$ -	> - ¢	\$ -
40	San Mateo*	108			\$ 73,626 \$ 51,468		^	\$ 167,487		> - ^	<u>ې</u>	\$ 624,973	۸ ۸	\$ -	\$ -	\$ -	\$ -
42	Santa Barbara*	87		^ 157,055	\$ 24,821		۸	\$ 37,548		\$ -	۸	\$ -	\$-	Х	\$ -	\$ -	\$ -
43	Santa Clara*^																(
44	Santa Cruz*	68			\$ 82,521		^	^	\$ 475,512		۸	۸	\$ -	\$ -	\$ -	\$ -	\$ -
45	Shasta*	96		\$ 31,321	\$ 123,844 \$ -	\$ 109,404	^	\$ 95,113	\$ 463,481		۸ د	۸ د	\$ - \$ -	Ş -	Ş -	Ş -	\$ -
46 47	Sierra** Siskiyou*	- 54		\$- \$7,573	\$ - \$ 35,420	\$ - \$ 15,398	> - ¢	\$ - ^	\$ 84,113	Ŧ	\$ - \$	\$ - \$ -	\$ - \$ -	> - \$	\$ - \$ -	> - ¢	\$ - \$ -
47	Solano	35			\$ 56,461		\$ -				\$ -	\$ -	\$ -	- \$-	\$ -	\$ -	\$ -
49	Sonoma	-				\$ -	\$ -	\$ -	\$ -		\$ -	\$ -	\$ -	\$ -	\$ -	\$ -	\$ -
50	Stanislaus*	134	\$ 1,405,665	Ŧ	\$ -	\$ 86,350	\$ 16,112	\$ 46,846	, , , , ,		\$ -	۸	\$ -	\$ -	\$ -	\$ -	\$ -
51	Sutter***	-	Ŧ			\$ -	\$ -	\$ -			\$ -	\$ -	\$ -	\$ -	\$ -	\$ -	\$ -
52	Tehama Teinitut	- 58	Ŷ	τ		\$ - \$ 9,694	\$ -	Ş -	\$ - \$ 216,835		\$ - \$ -	\$ - \$ -	\$ - \$ -	\$ -	\$ - \$ -	Ş -	\$ - \$ -
53 54	Trinity* Tulare*	151		\$ 186,388	\$ - \$ 60,122		^	\$ 73,106			s -		\$ - \$ -			> - \$ -	
55	Tuolomne*^	1.51	ç 743,490	ý 100,588	÷ 00,122	÷ 100,090		÷ 73,±00	y 314,121	· ·	· ·	· ·	· ·	-	· ·	-	· · ·
56	Ventura*	60	\$ 322,113	\$ 58,709	\$ 40,066	\$ 11,291	۸	۸	\$ 207,954	\$ -	\$ -	\$ -	\$ -	\$ -	\$ -	\$ -	\$ -
57	Yolo*^																
58	Sutter/Yuba*	36		\$ -	\$ -	\$ 72,633	^	\$ 47,154		-	\$ -	\$ -	\$-	\$-	\$ -	\$ -	^
S	tatewide^^	11,792	\$ 102,333,555	\$ 26,880,018	\$ 19,389,751	\$ 4,493,299	\$ 528,149	\$ 4,040,381	\$ 38,321,447	\$ 402,655	\$ 3,806,188	\$ 3,739,072	۸	۸	\$ 211,326	Ş -	\$ 452,419

* Counties currently submitting claims with the 'KTA' Demonstration Project Identifier.

** Sierra - There is no data listed for Sierra County (Code 46) because Placer County (Code 31) acts as the MHP for both counties and submits service claims for Medi-Cal beneficiaries in both counties.

*** Sutter - There is no data listed for Sutter County (Code 51) because Sutter/Yuba is a combined MHP pursuant to the joint powers agreement between those two counties. All Medi-Cal specialty mental health services claims for Medi-Cal beneficiaries in both counties are submitted under Yuba County's code (Code 58).

^ Data in the cells have been suppressed to protect patient privacy.

^^ The Statewide totals shown reflect the actual Statewide totals and incorporates any County data that may have been suppressed.

Unique Katie A. Subclass Member Count by Type of SMHS Provided by County of Service

For Service Months July 2013 - June 2014 Report Run on 2/9/2016

#	County Name	Unique Katie A. Subclass Members	Total Approved Amount	IHBS Subclass Member Count	ICC Subclass Member Count	Case Management/ Brokerage Subclass Member Count	Crisis Intervention Subclass Member Count	Medication Support Services Subclass Member Count	Mental Health Services Subclass Member Count	Crisis Stabilization Subclass Member Count	Day Rehabilitation Subclass Member Count	Day Treatment Intensive Subclass Member Count	Adult Residential Treatment Services Subclass Member Count	Crisis Residential Treatment Services Subclass Member Count	Hospital Inpatient Subclass Member Count	Hospital Inpatient Admin Subclass Member Count	Psychiatric Health Facility Subclass Member Count
1	Alameda*	444	\$ 9,798,592	53	55	242	40	139	418	41	۸	42	۸	۸	۸	-	۸
2	Alpine Amador*	- 15	\$ 43,802	-	-	-	^	-	- 14	-	-	-	-	-	-		-
4	Butte*	235		- 61	104			54	208	-	-	-	-	-	-	-	-
5	Calaveras*^	233	\$ 1,550,270	10	104	45	15		200						-	-	
6	Colusa*	18	\$ 45,648	-	٨	٨		٨	18	-	-	-	-	-	-		-
7	Contra Costa*	262		40	190	146	26	92	188	29	۸	17	-	-	-	-	-
8	Del Norte*^																
9	El Dorado*	32		۸	20			-	16		-	-	-	-	-	-	-
10	Fresno*	407		162	168		42		349		-	۸	-	-	-	-	٨
11	Glenn*	14		۸	12		-	۸	14		-	-	-	-	-	-	-
12	Humboldt*	57		-	30			32	54		-	۸	-	-	-	-	-
13 14	Imperial Inyo*^	15	\$ 40,247	~ ~	13	-	-	-	-	-	-	-	-	-	-	-	-
14	Kern*	246	\$ 1.203.846	17	117	37	۸	112	230	19	۸	۸	-		۸		٨
15	Kings*	240	\$ 128,946	17	^	19		112	230	- 19	-	-	-	-	-	-	-
17	Lake^	20		14		15			24								
18	Lassen*	12	\$ 43,287	-	-	٨	۸	٨	٨	-	-	۸	-	-	-	-	-
19	Los Angeles*	3,675		3,267	3,296	48	۸	80	168	-	-	-	-	-	-	-	-
20	Madera*	87		-	-	63		20	84		-	-	-	-	-	-	-
21	Marin*	42	\$ 501,804	۸	21	33	-	۸	39	۸	-	-	-	-	-	-	-
22	Mariposa*^	70	Å 074 757	51	60												
23 24	Mendocino Merced*	70 67	\$ 271,757 \$ 286,575	51	<u>68</u> 29		-	-	- 59	-	-	-	-	-	-	-	-
24	Modoc*^	0/	\$ 280,575	-	29	39	~	-	29	-	-	-	-	-	-	-	-
26	Mono*^																
27	Monterey	320	\$ 556,317	203	230	-	-	-	-	-	-	-	-	-	-	-	-
28	Napa*	18		-	-	14	۸	۸	15	-	-	-	-	-	-	-	-
29	Nevada*	47		26	41			۸	41		-	-	-	-	-	-	-
30	Orange*	958		113	307		124		930	۸	-	-	-	٨	-	-	-
31	Placer*	110	\$ 249,938	17	33	22	^	۸	109	-	-	-	-	-	-	-	-
32 33	Plumas*^ Riverside*	1,211	\$ 2,997,994	167	220	370	16	412	981	^	-	٨	-	-			
34	Sacramento*	467	\$ 3,988,381	151	213			209	451				-	-	-	-	-
35	San Benito*^		+ 0,000,000														
36	San Bernardino*	320	\$ 2,251,355	176	204	53	۸	109	281	-	٨	۸	-	-	-	-	۸
37	San Diego*	796		211	450				599	38	277			-	۸	-	۸
38	San Francisco*	354		224	230		12		210	-	۸	20	-	-	-	-	-
39	San Joaquin*	395		107	178		17		338	-	-	^ ^	-	-	-	-	-
40	San Luis Obispo* San Mateo*	108 106	\$ 675,421 \$ 2,123,268	47	64 51			30 61	93 94		-	^ 15		-	-	-	~
41	Santa Barbara*	87		^ 21	39			28	<u> </u>		A .	- 15		-			
42	Santa Clara*^	37	+ + + + + + + + + + + + + + + + + + + +			00		20	00								
44	Santa Cruz*	68	\$ 878,046	43	48	36	۸	٨	46	-	۸	٨	-	-	-	-	-
45	Shasta*	96	\$ 969,696	20	69	77	۸	54	85	-	۸	۸	-	-	-	-	-
46	Sierra**	-		-	-	-	-	-		-	-	-	-	-	-	-	-
47	Siskiyou*	54		16	35		-	۸	49	-	-	-	-	-	-	-	-
48 49	Solano	35		17	35		-	-	-	-	-	-	-	-	-	-	-
49 50	Sonoma Stanislaus*	- 134	Ŷ	-	-	- 59	- 15	- 62	- 119	-	-	-		-	-	-	-
50	Sutter***	-		-	-	- 59	- 15	02	-	-	-			-	-		-
52	Tehama	- 1	\$ -	-	-	-	-	-	-	-	-	-	-	-	-	-	-
53	Trinity*	58	\$ 238,675	-	-	42	^	٨	55	-	-	-	-	-	-	-	-
54	Tulare*	151	\$ 743,496	60	125	136	۸	64	136	-	-	-	-	-	-	-	-
55	Tuolomne*^																
56 57	Ventura*	60	\$ 322,113	37	38	29	۸	٨	49		-	-	-	-	-	-	-
57	Yolo*^ Sutter/Yuba*	36	\$ 222,980	-	-	31	^	19	33	-	-	-	-	-	-		^
	Statewide^^	11,792		5,391	6,798		436		6,745		312		^	^	25		24
		==,,,,,,=	,,	-,001	2,7.56	2,005		_)	2), 13		911	100					

* Counties currently submitting claims with the 'KTA' Demonstration Project Identifier.

** Sierra - There is no data listed for Sierra County (Code 46) because Placer County (Code 31) acts as the MHP for both counties and submits service claims for Medi-Cal beneficiaries in both counties.

*** Sutter - There is no data listed for Sutter County (Code 51) because Sutter/Yuba is a combined MHP pursuant to the joint powers agreement between those two counties. All Medi-Cal specialty mental health services claims for Medi-Cal beneficiaries in both counties are submitted under Yuba County's code (Code 58).

^ Data in the cells have been suppressed to protect patient privacy.

^^ The Statewide totals shown reflect the actual Statewide totals and incorporates any County data that may have been suppressed.

Query Data Used: • Data Source: Data is pulled from the SDMCP2_ODS database, Claim_DPI & mv_eob tables. Data Extracted: 1. Service Month = The first day of the month when the date of service start date occurred. For example - if the date of service start date was "9/21/13", this would be changed to "9/1/13". This is done to track the Month & Year as well as facilitate exporting data into Excel and converting to a "Sep 2013" Date format. 2. Submission Month = The first day of the month when the claim was accepted into the SDMC system (Date Created field). This data follows the same Date format methodology used in item #1 above. 3. Submitting County Code = The county of service that billed the claim. 4. **County Of Responsibility** = The county that established Medi-Cal eligibility for the Katie A subclass member. 5. Client Index Number = The beneficiary's Client Index Number billed on the claim. 6. **Service ID =** The procedure code billed on the claim. 7. **Procedure Modifier1** = The modifier used in conjunction with the procedure code billed on the claim. 8. **SEL Quantity =** The number of units billed on the claim. 9. Service Line Count = Number of unique services paid for in a warrant. 10. CWunits of Time = The time frequency associated with the procedure & modifier billed (i.e. minutes, hours, days). 11. FFP Approved Amount = The sum of the Claim FFP Approved Amounts in a warrant. 12. Demonstration Project Identifier = The field that is used to flag the claim for services provided to Katie A subclass beneficiary ("KTA").

Query Methodology:

The SDMC II database is queried for service lines from approved claims that are claimed with the following Electronic Data Interchange Health Care Claim Transaction Set (837) data elements:

• A Demonstration Project Identifier (DPI) set to "KTA", or

• Healthcare Common Procedure Coding System (HCPCS) codes for Intensive Care Coordination (ICC) or Intensive Home Based Services (IHBS).

The query filters out voided, replaced, and denied claims. This data is then grouped and totaled by the Submission Month or Service Month for the bar graphs on the "Graphs" worksheet. It is also grouped by county and totaled year-to-date in the "County Table" worksheet.