Medi-Cal Tribal and Indian Health Program Designee Annual Meeting May 2, 2019

Alani Jackson, MPA
Chief, Medi-Cal Dental Services Division
Department of Health Care Services

Medi-Cal Dental Update

- Medi-Cal Dental Program Overview
- Medi-Cal Dental Updates
 - Dental Transformation Initiative
 - ➤ Proposition 56
 - Supplemental Payments
 - Loan Repayment Program
 - ➤ Provider Handbook Updates
 - ➤ Smile, California

Medi-Cal Dental Program Overview

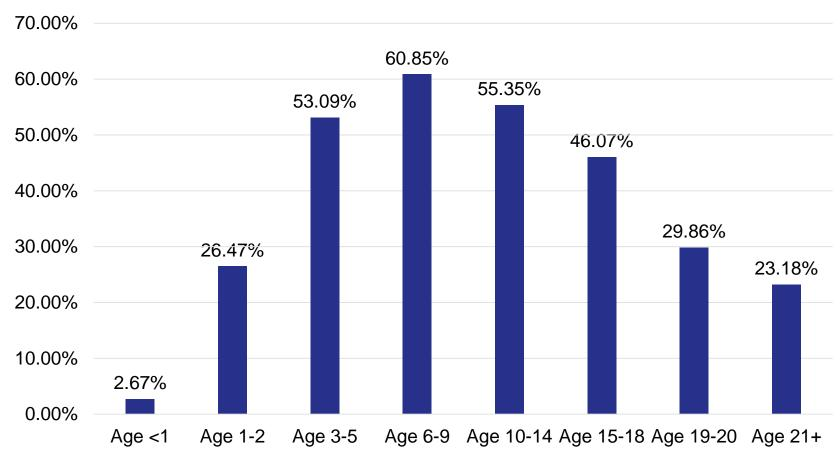
- Total Medi-Cal population Approximately 13.3 million members statewide who were enrolled in the same dental plan for at least three continuous months during Calendar Year (CY) 2018.
- Total dental program budget Approximately \$2 billion based on the current State budget.
- Two delivery systems: fee-for-service (FFS) (all 58 counties) and dental managed care (DMC):
 - Sacramento County Geographic Managed Care (GMC) 75% DMC/25% FFS
 - Los Angeles County Prepaid Health Plans (PHP) 12% DMC/88% FFS

Medi-Cal Beneficiary Enrollment CY 2018*					
	Children <21	Adults 21+	All Ages		
Statewide	5,759,649	7,575,821	13,335,470		
Sacramento - GMC	226,191	265,487	491,678		
Los Angeles - PHP	181,650	295,800	477,450		
FFS	5,351,808	7,014,534	12,366,342		

^{*}Beneficiaries who were enrolled in the same dental plan for at least three continuous months in a measure year (CY 2018).

Data Source: DHCS Data Warehouse MIS/DSS as of April 2019

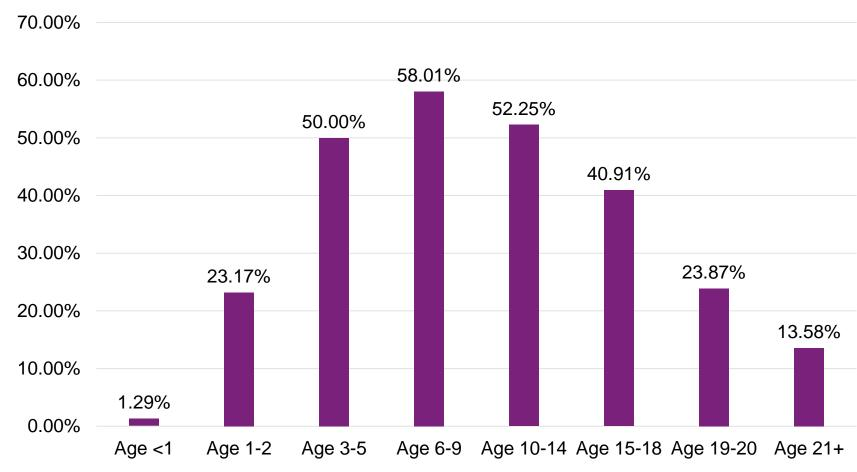
Statewide Medi-Cal Annual Dental Visit % for All Ages Including SNCs CY 2018



Percentage of Beneficiaries who were enrolled in the same Medi-Cal Dental Plan for at least three months during a measure year that received any dental service including dental visits at Safety Net Clinics (SNCs)

Data source: DHCS Data Warehouse MIS/DSS as of April 2019

Statewide Medi-Cal Preventive Dental Services Utilization for All Ages Including SNC CY 2018



Percentage of Beneficiaries who were enrolled in the same Medi-Cal Dental Plan for at least three months during a measure year that received any preventive dental service including dental visits at Safety Net Clinics (SNCs)

Data source: DHCS Data Warehouse MIS/DSS as of April 2019

Adult Dental Utilization – Pre & Post Restoration

Statewide Adults Age 21	CY 2017 Pre Restoration	CY 2018 Post Restoration
Annual Dental Visit	21.60%	23.18%
Preventive Dental Services Utilization	12.50%	13.58%
Dental Exams Utilization	16.72%	18.58%
Diagnostic Services Utilization	19.09%	20.56%
Dental Treatment Utilization	13.03%	15.22%

Data Source: DHCS Data Warehouse (MIS/DSS) as of April 2019 Note: All measures include services in dental offices and SNCs

Domain 1: Increase Preventive Services Utilization for Children

Domain Goal

 Increase statewide proportion of children ages 1-20 enrolled in Medi-Cal who receive a preventive dental service by 10 percentage points over a five-year period.

Domain 1 Participation

Domain 1: Increase Preventive Services Utilization for Children

- Clinic providers must complete and submit an Opt-In form available on the Domain 1 webpage and submit it to <u>DTI@dhcs.ca.gov</u>.
- Providers can opt-in at any time.
- Paper claims must include CDT codes and are accepted on an ongoing basis. Providers should mail completed proprietary forms to DENTI-CAL P.O. Box 13189
 Sacramento, CA 95813.
- Electronic Data Interchange (EDI) claim submissions are accepted on an ongoing basis. However, the deadline for EDI submissions to receive credit for the July 2019 payment is June 21, 2019.

Domain 1: Increase Preventive Services Utilization for Children

- The preventive dental service utilization rate for children ages 1-20 increased by 7.48 percentage points from CY 2014 to CY 2017.
- The number of Medi-Cal dentists providing preventive dental services to at least ten children ages 1-20 increased by 7.17 percent from CY 2014 to CY 2017.
- Domain 1 Payments as of August 2018:
 - PY 1 \$46.5 million in incentive payments.
 - PY 2 \$52.3 million for PY 2.
- January 2019 payment was delayed is scheduled to issue early June 2019. Next semiannual payment is scheduled at end of July 2019.
- 235 SNCs are currently participating.

Domain 2: Caries Risk Assessment and Disease Management

Domain Goals

- Diagnose Early Childhood Caries (ECC) by utilizing Caries Risk Assessments (CRA) to treat it as a chronic disease.
- Introduce a model in **pilot** counties, for providers that opt-in, that proactively prevents and mitigates oral disease through the delivery of preventative services in lieu of more invasive and costly procedures (restorative services).
- Identify the effectiveness of CRA and treatment plans for children ages 6 and under.

Domain 2: Caries Risk Assessment and Disease Management

 Contra Costa* 12. Mendocino 	. Santa	Clara*
---	---------	--------

Domain 2: Caries Risk Assessment and Disease Management

Incentive Payments as of April 16, 2019: \$7.7 million

PY1 (2017): \$2 million

PY2 (2018): \$4 million

PY3 (2019): \$1.7 million

Highlights:

 Since the Domain 2 expansion on January 1, 2019, we have seen the provider opt-in increase from 210 (December 2018) to 1,113 as of April 16, 2019. (430% increase).

Domain 3: Increase Continuity of Care

Domain Goal

- Increase continuity of care for beneficiaries ages 20 and under for 2, 3, 4, 5, and 6 year continuous periods.
- Claims data for pilot counties will determine the number of beneficiaries who received an examination each year from the same service office location for two (2), three (3), four (4), five (5) and six (6) year continuous periods.

Domain 3: Increase Continuity of Care

- Alameda
- 2. Butte*
- 3. Contra Costa*
- 4. Del Norte
- 5. El Dorado
- 6. Fresno
- 7. Imperial*
- 8. Kern
- 9. Madera
- 10. Marin
- 11. Merced*
- 12. Modoc

- 13. Monterey*
- 14. Napa
- 15. Nevada
- 16. Orange*
- 17. Placer
- 18. Riverside
- 19. San Bernardino*
- 20. San Diego
- 21. San Francisco*
- 22. San Joaquin
- 23. San Luis Obispo
- 24. San Mateo*

- 25. Santa Barbara*
- 26. Santa Clara*
- 27. Santa Cruz
- 28. Shasta
- 29. Solano*
- 30. Sonoma
- 31. Stanislaus
- 32. Sutter*
- 33. Tehama*
- 34. Tulare*
- 35. Ventura*
- 36. Yolo

^{*}New expansion counties as of January 1, 2019 (from 17 to 36 counties)

Domain 3: Increase Continuity of Care

Findings

- From CY 2015 to CY 2017, across the 17 original pilot counties, the percentage of children zero through 20 receiving three-year continuity of care from the same service office location increased by 2.6 percentage points.
- Domain 3 Payments as of July 2018:
 - PY 1 \$9.8 million to 711 dental service office locations
 - PY 2 \$11.9 million to 742 dental service office locations.
- As of Jan. 1, 2019, expanded from 17 to 36 counties.
- Six SNCs have opted in from expansion counties, bringing the total from 68 to 74 clinics.

Domain 4: Local Dental Pilot Programs (LDPPs)

13 Approved Projects

- 1. Alameda County
- 2. CA Rural Indian Health Board, 9. Sacramento County (includes Inc. (CRIHB)
- 3. CA State University, Los Angeles 10. San Luis Obispo County
- 4. First 5 San Joaquin
- 5. First 5 Riverside (includes San Bernardino County)
- 6. Fresno County
- 7. Humboldt County

- 8. Orange County
- **Amador County)**
- 11. San Francisco City and County Department of Public Health
- 12. Sonoma County
- 13. University of California, Los Angeles

As of April 19, 2019: LDPPs have received \$18.5 million (PY1 (2017): \$7.2 million and PY 2 (2018) \$11.3 million)

 For information on the project or to submit questions/concerns regarding DTI, send email to: DTI@dhcs.ca.gov

 DHCS Webpage dedicated to DTI publications and public information: http://www.dhcs.ca.gov/provgovpart/Pages/DTI.aspx

Proposition 56 Tobacco Tax Funds

Proposition 56 Student Loan Repayment

- SB 856 (Budget Act, Ch. 30, Statutes of 2018) increased allocated funds from \$140M up to \$210M and extended payments for FY 2018-2019
- \$30 million dental loan repayment program with the Prop 56 funds – up to \$300k across approximately 20 providers per year, administered by Physicians for a Healthy California.
- Application period commenced April 1st and closes May 3rd for the first year.
- Eligibility criteria and other information can be found at CalHealthCares.org.

Provider Handbook Updates

- DHCS worked closely with Tribal Health and the CA Primary Care Association to clarify Provider Handbook language regarding quality of care and documentation requirements for all clinics who render dental services to Medi-Cal members.
- Stay tuned!

Ready, Set... Smile, California!

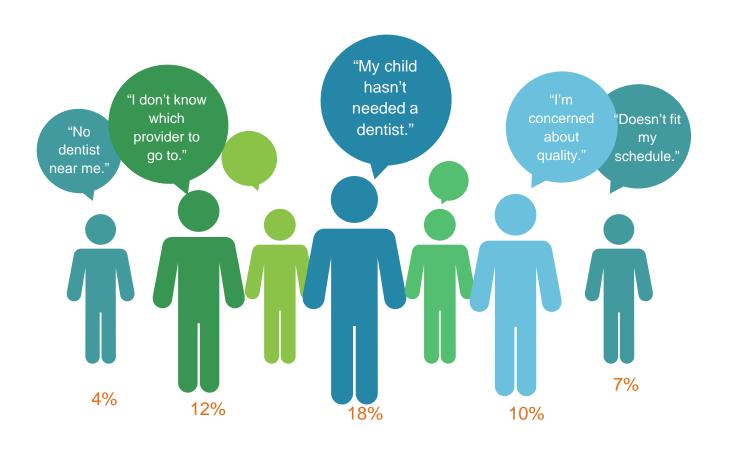


www.smilecalifornia.org

A Shared Vision of Success



Barriers that Matter Most



Campaign Design

Awareness

Activation

Access

AWARENESS

Raise beneficiary awareness about Medi-Cal dental, educate beneficiaries about their benefits and inform beneficiaries how to use those benefits.

ACTIVATION

Work with communities to identify and help reduce barriers to utilization and proper oral health care in the community.

ACCESS

Enroll new providers, drive inactive providers to increase the number of beneficiaries they treat, and recruit providers to support outreach efforts and promote campaign messages.

SmileCalifornia.org

About Provides an overview of Medi-Cal Dental



Covered Services

Available services by age group



Dental Visits

Set expectations for dental visits at every age



Oral Health

Offers oral hygiene tips and resources







Videos

All of the site information in short video format



Find a Dentist

Links to denti-cal.ca.gov to use dental directory



Members

Campaign materials and links to helpful resources



Partners & Providers

Campaign materials and links to helpful resources

Partner Materials



Stay Updated!



- Be sure you are signed up to receive Smile Alerts!
- Send an email to: hello@smilecalifornia.org

Questions?

