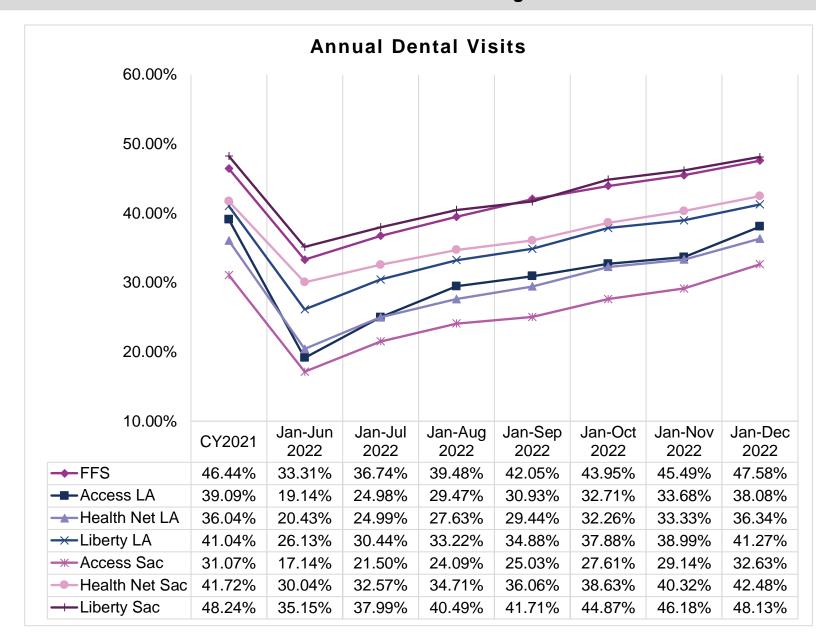


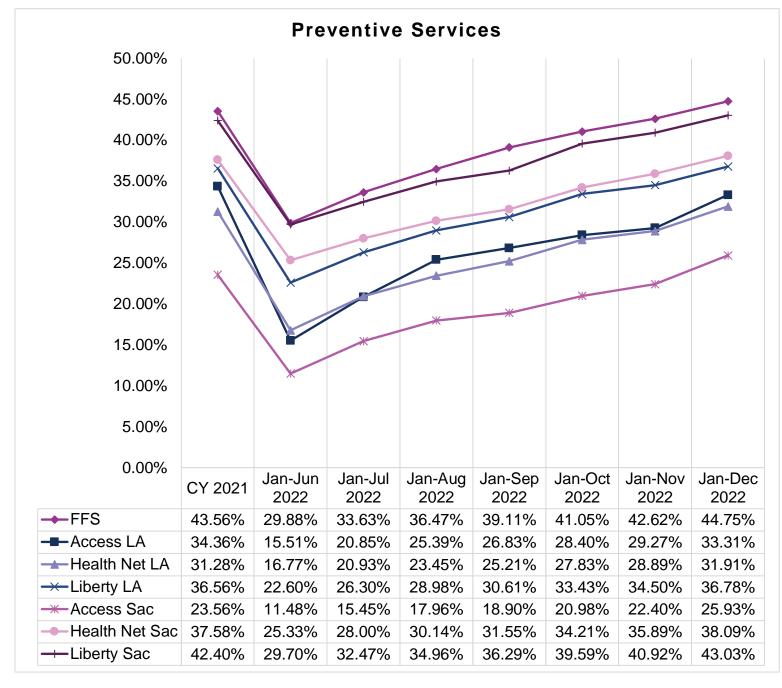
Dental Fee-For-Service (FFS) and Dental Managed Care (DMC) Performance Fact Sheet (April 2023)

Dental Utilization in Children Ages 0-20



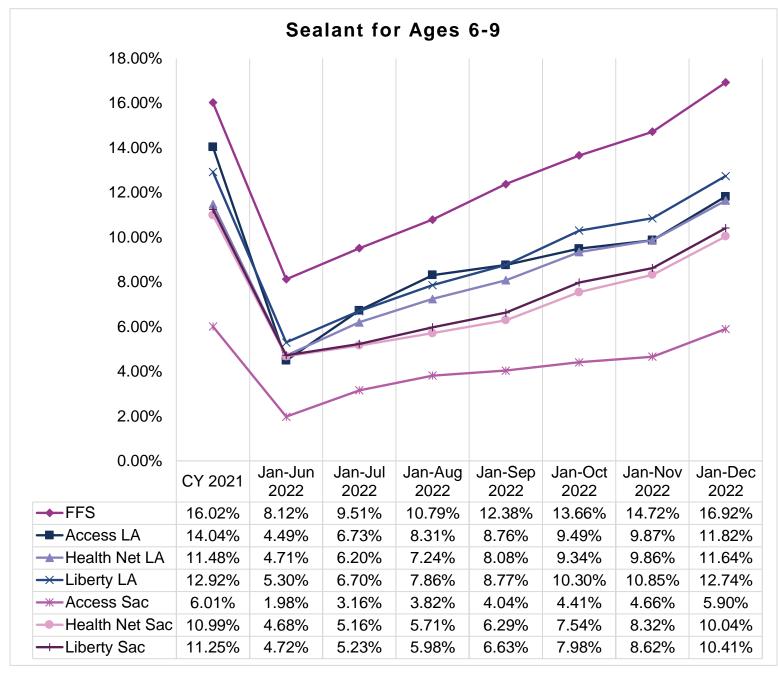
- Numerator: Number of members in the denominator who received any dental service (Current Dental Terminology (CDT) D0100-D9999 or Current Procedural Terminology (CPT) 99188), including dental encounters at safety net clinics (SNCs).
- o **Denominator:** Number of members with at least 90 days continuous enrollment in the same plan during the measurement period.
- Note that CY 2023 is not available until the May 2023 update to allow for the claims run-out and calculating the number of members with at least 90 days continuous enrollment in CY 2023.





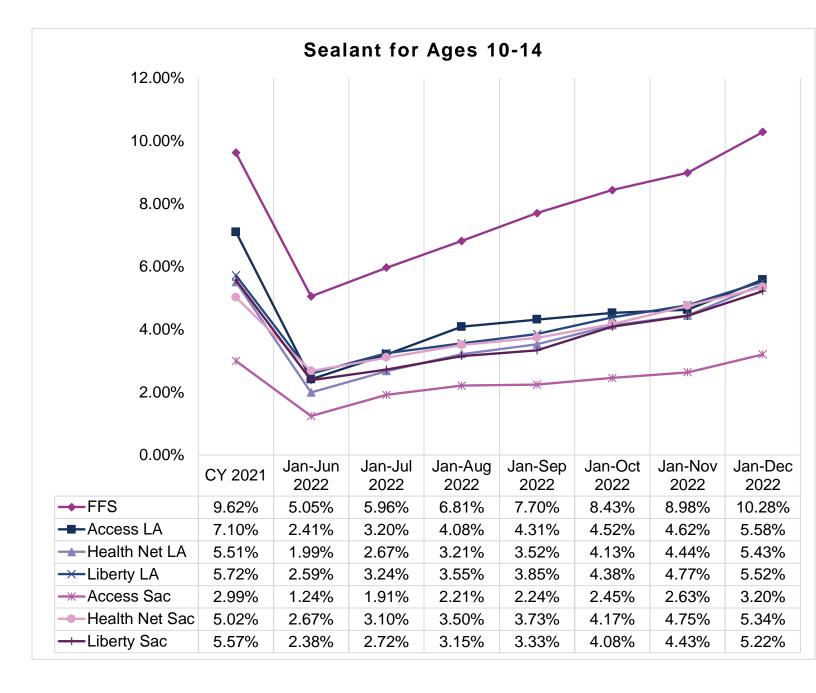
- Numerator: Number of members in the denominator who received any preventive dental service (CDT D1000-D1999 or CPT Code 99188), including dental encounters at SNCs.
- o **Denominator:** Number of members with at least 90 days continuous enrollment in the same plan during the measurement period.
- Note that CY 2023 is not available until the May 2023 update to allow for the claims run-out and calculating the number of members with at least 90 days continuous enrollment in CY 2023.





- Numerator: Number of members in the denominator who received a dental sealant (D1351) on a permanent first molar, including dental encounters at SNCs.
- o **Denominator:** Number of members ages 6-9 with at least 90 days continuous enrollment in the same plan during the measurement period.
- Note that CY 2023 is not available until the May 2023 update to allow for the claims run-out and calculating the number of members with at least 90 days continuous enrollment in CY 2023.

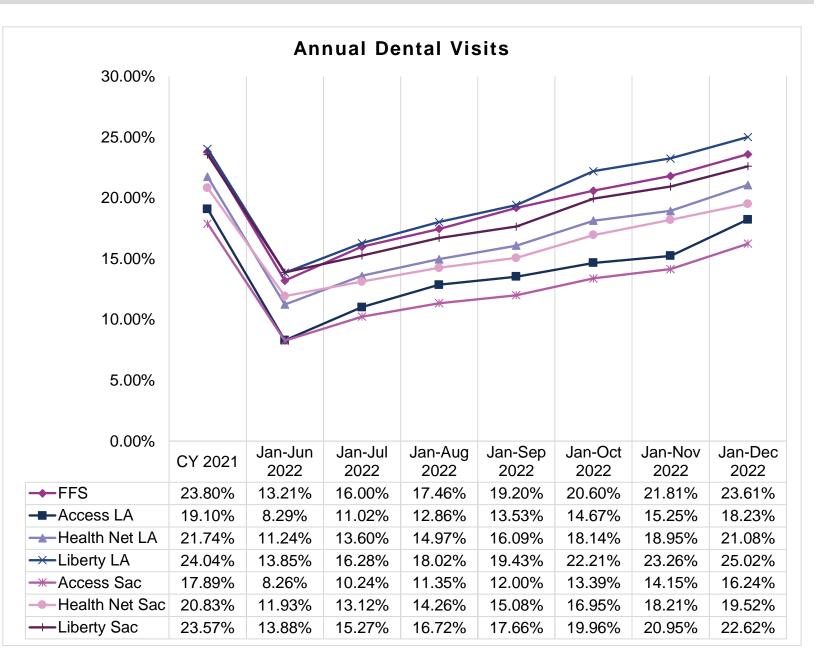




- Numerator: Number of members in the denominator who received a dental sealant (D1351) on a permanent second molar, including dental encounters at SNCs.
- Denominator: Number of members ages 10-14 with at least 90 days continuous enrollment in the same plan during the measurement period.
- Note that CY 2023 is not available until the May 2023 update to allow for the claims run-out and calculating the number of members with at least 90 days continuous enrollment in CY 2023.

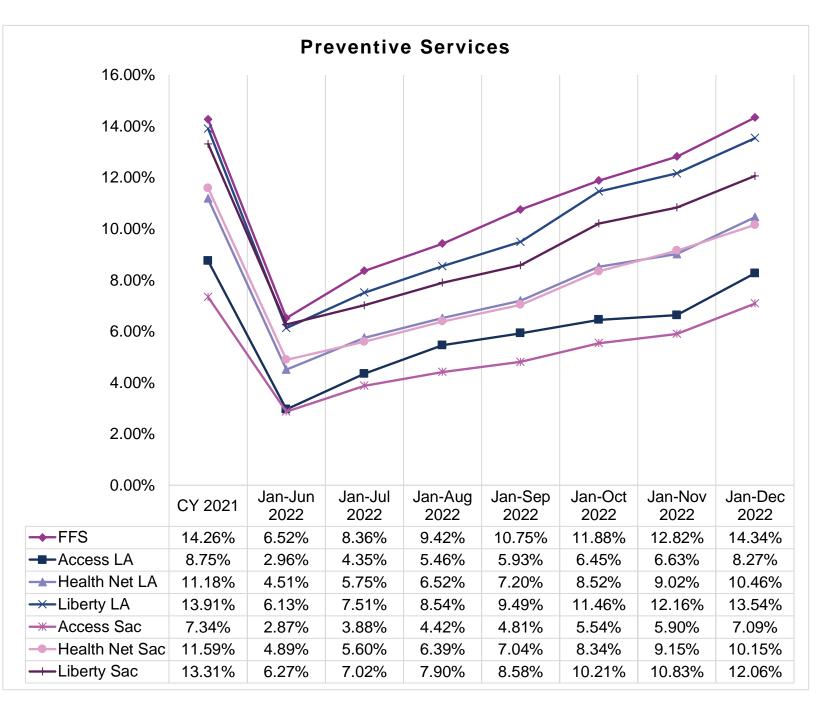


Dental Utilization in Adults Ages 21+



- Numerator: Number of members in the denominator who received any dental service (CDT D0100-D9999), including dental encounters at SNCs.
- o **Denominator:** Number of members with at least 90 days continuous enrollment in the same plan during the measurement period.
- Note that CY 2023 is not available until the May 2023 update to allow for the claims run-out and calculating the number of members with at least 90 days continuous enrollment in CY 2023.





- Numerator: Number of members in the denominator who received any preventive dental service (CDT D1000-D1999), including dental encounters at SNCs.
- o **Denominator:** Number of members with at least 90 days continuous enrollment in the same plan during the measurement period.
- Note that CY 2023 is not available until the May 2023 update to allow for the claims run-out and calculating the number of members with at least 90 days continuous enrollment in CY 2023.



FFS and DMC Performance Fact Sheet (April 2023)

Data Source for all the Charts: FFS claims processed through the California Dental Medicaid Management Information System (CD-MMIS); DMC claims received via encounter data submission from the DMC plans; CPT 99188 and SNC claims processed through the California Medicaid Management Information System (CA-MMIS) as of April 4, 2023.

Rendering Provider Data February 2023

Los Angeles and surrounding counties

3	9	
Category	Count	Percentage
FFS Only	5,951	83%
FFS and DMC	1,094	15%
DMC Only	112	2%
Total Unduplicated Providers	7,157	100%

Sacramento and surrounding counties

Category	Count	Percentage
FFS Only	154	31%
FFS and DMC	240	48%
DMC Only	101	20%
Total Unduplicated Providers	495	100%

Data Source: Count of providers enrolled in February 2023 who also provided services within the last year in dental offices or SNCs within Los Angeles, Sacramento, and surrounding counties (Orange, Riverside, San Bernardino, Ventura, Yolo, Placer, and El Dorado). FFS provider counts provided by the Administrative Services Organization (ASO) and Provider Application and Validation for Enrollment (PAVE); DMC provider counts provided by DMC plans. Providers are matched with claims for dates of services between March 1, 2022, and February 28, 2023, as of April 19, 2023, to identify the county the providers served.