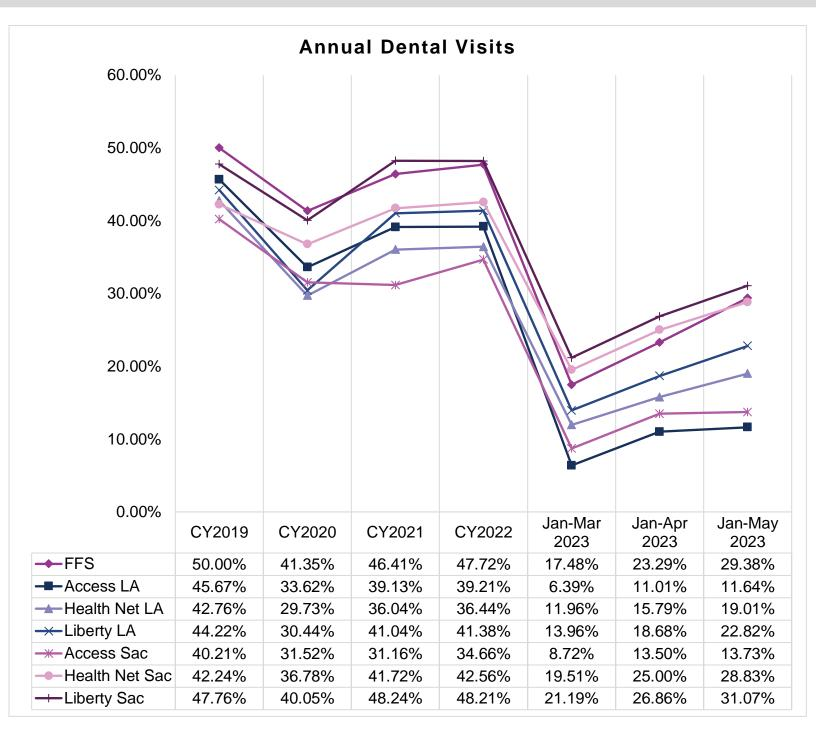
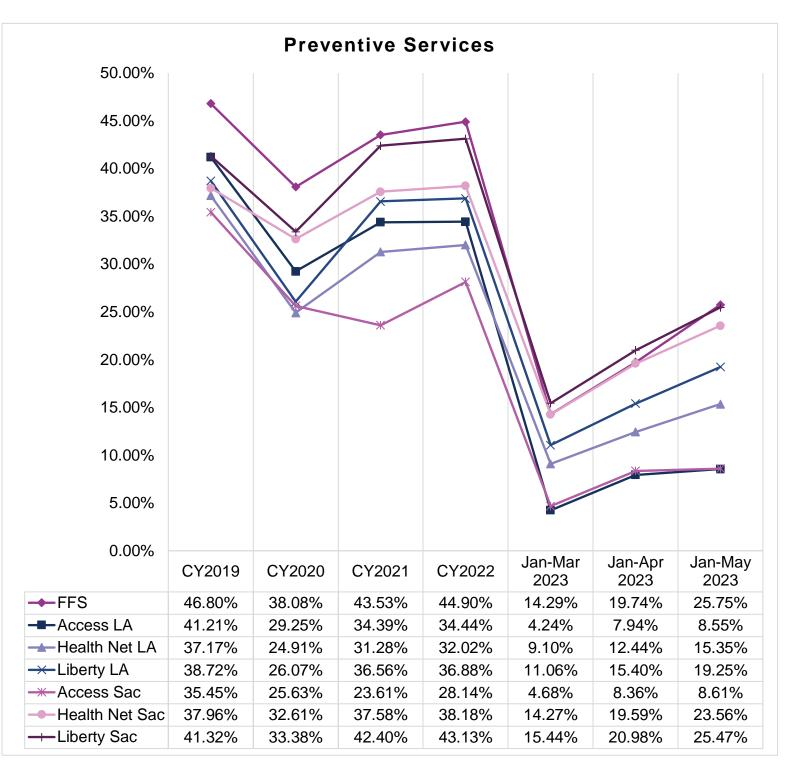


Dental Utilization in Children Ages 0-20



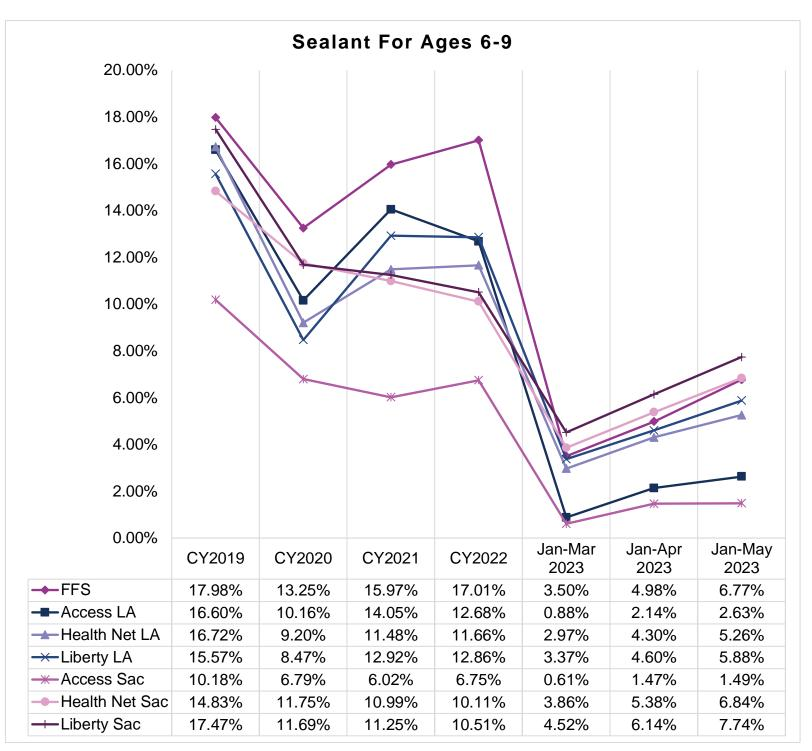
- Numerator: Number of members in the denominator who received any dental service (Current Dental Terminology (CDT) D0100-D9999 or Current Procedural Terminology (CPT) 99188), including dental encounters at safety net clinics (SNCs).
- **Denominator:** Number of members with at least 90 days continuous enrollment in the same plan during the measurement period.





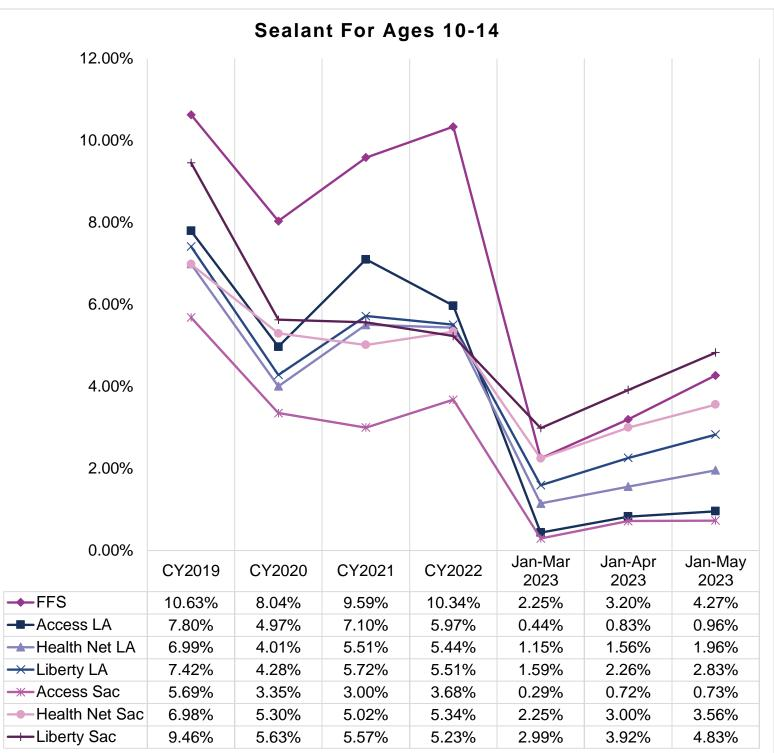
- **Numerator:** Number of members in the denominator who received any preventive dental service (CDT D1000-D1999 or CPT Code 99188), including dental encounters at SNCs.
- **Denominator:** Number of members with at least 90 days continuous enrollment in the same plan during the measurement period.





- **Numerator:** Number of members in the denominator who received a dental sealant (D1351) on a permanent first molar, including dental encounters at SNCs.
- **Denominator:** Number of members ages 6-9 with at least 90 days continuous enrollment in the same plan during the measurement period.

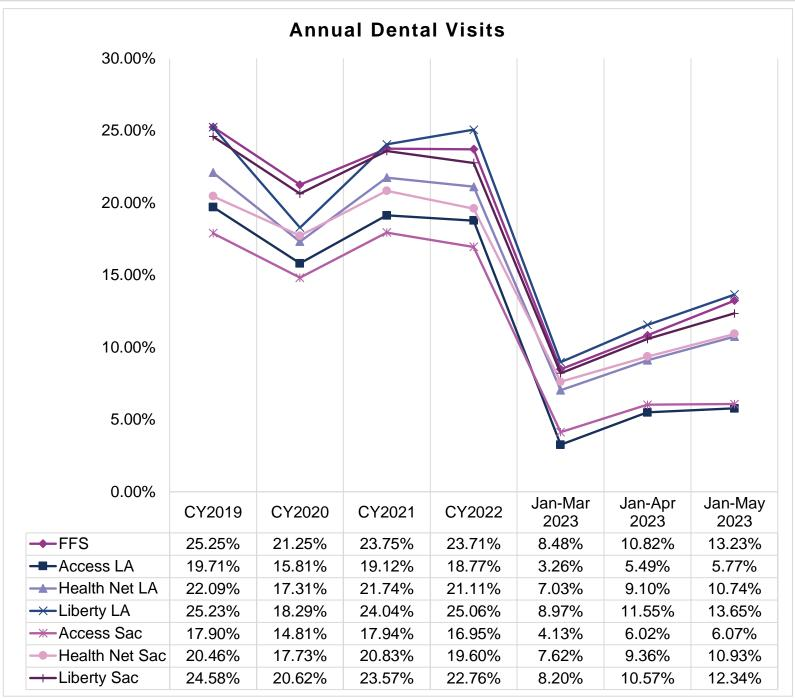




- **Numerator:** Number of members in the denominator who received a dental sealant (D1351) on a permanent second molar, including dental encounters at SNCs.
- **Denominator:** Number of members ages 10-14 with at least 90 days continuous enrollment in the same plan during the measurement period.

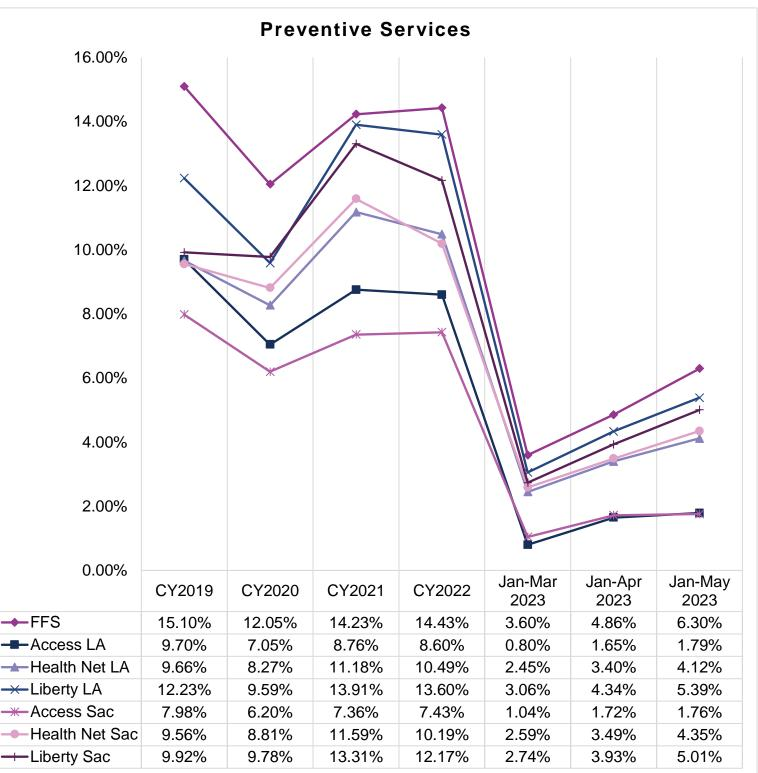






- Numerator: Number of members in the denominator who received any dental service (CDT D0100-D9999), including dental encounters at SNCs.
- **Denominator:** Number of members with at least 90 days continuous enrollment in the same plan during the measurement period.





- **Numerator:** Number of members in the denominator who received any preventive dental service (CDT D1000-D1999), including dental encounters at SNCs.
- **Denominator:** Number of members with at least 90 days continuous enrollment in the same plan during the measurement period.



Data Source for all the Charts: FFS claims processed through the California Dental Medicaid Management Information System (CD-MMIS); DMC claims received via encounter data submission from the DMC plans; CPT 99188 and SNC claims processed through the California Medicaid Management Information System (CA-MMIS) as of July 7, 2023.

Rendering Provider D	Data May	2023
-----------------------------	----------	------

Los Angeles and surrounding countles			
Category	Count	Percentage	
FFS Only	6,014	83%	
FFS and DMC	1,100	15%	
DMC Only	113	2%	
Total Unduplicated Providers	7,227	100%	

Los Angeles and surrounding counties

Sacramento and surrounding counties

Category	Count	Percentage	
FFS Only	158	31%	
FFS and DMC	246	48%	
DMC Only	106	21%	
Total Unduplicated Providers	510	100%	

Data Source: Count of providers enrolled in May 2023 who also provided services within the last year in dental offices or SNCs within Los Angeles, Sacramento, and surrounding counties (Orange, Riverside, San Bernardino, Ventura, Yolo, Placer, and El Dorado). FFS provider counts provided by the Administrative Services Organization (ASO) and Provider Application and Validation for Enrollment (PAVE); DMC provider counts provided by DMC plans. Providers are matched with claims for date of services between June 1, 2022 and May 31, 2023, as of July 17, 2023, to identify the county the providers served.