California Department of Health Care Services



Dual Eligible Special Needs Plan (D-SNP) Performance Monitoring Dashboard Report – Quarter Two 2023

Released May 2024

Program Background: Medi-Medi Plans are for members with both Medicare and Medi-Cal, and the plan coordinates all benefits and services across Medicare and Medi-Cal. Medi-Medi Plans provide unified member materials, grievance and appeals, and administration of benefits. These plans are also known as Exclusively Aligned Enrollment (EAE) Dual-Eligible Special Needs Plans (D-SNPs). Cal MediConnect (CMC) demonstration plans transitioned members on January 1, 2023 to Medi-Medi Plans in Los Angeles, Orange, Riverside, San Bernardino, San Diego, San Mateo, and Santa Clara counties.

Non-EAE D-SNPs are a type of Medicare Advantage plan for dually eligible members that coordinate all Medicare and Medi-Cal benefits. These plans usually do not have an affiliated Medi-Cal plan in the member's county, and the member is enrolled in a separate Medi-Cal managed care plan.

For more background and information about DHCS' D-SNP policy, please visit <u>Dual Eligible Special Needs Plans in</u> California.

Quarterly Release Notes:

- Overall Medi-Medi Plan enrollment continues to show a significant increase, from 111,285 CMC members in Quarter 4 2022, to 234,581 Medi-Medi Plan members in quarter 2 of 2023. From Quarter 1 to Quarter 2, enrollment in non EAE D-SNPs remained stable.
- Compared to non-EAE D-SNP members, Medi-Medi Plan members in Quarter 2 are more likely to be Hispanic, with 43% of MMP members reporting Hispanic ethnicity, compared 28% of non EAE D-SNP members. This observation is consistent with findings from Quarter 1.
- DHCS is analyzing results from Care Coordination measures. The next dashboard publication (Q3 data) will have Q1- Q3 care coordination measures, as well as Q2 and Q3 LTSS measures.



Detailed Measure Information:

This dashboard provides select data and measures on key aspects of D-SNPs in California. The dashboard presents the most current data available, for measures that may be either quarterly or annually published. Therefore, the reporting time periods for each metric reported may vary in future releases as some measures are quarterly and some annual. For quarter two of 2023, all figures represent current quarter data. Subsequent dashboard updates will publish additional Care Coordination measures as well as annual measures.

• Enrollment and Demographics: Figures 1-6

The enrollment and demographic figures display metrics for both Medi-Medi Plans and non-EAE D-SNPs. Figure 1 displays both current D-SNP and historical CMC enrollment for comparison purposes. CMC enrollment will be included in the first three releases of the D-SNP dashboard (quarters one through three of 2023). Given the organizational differences, data for Medi-Medi Plans and non-EAE D-SNPs are displayed separately. Enrollment and demographic data are a point-in-time view of the D-SNP population. The data comes from the DHCS data warehouse and the Medi-Cal Management Information System/Decision Support System (MIS/DSS).

Plan Key:

Plan Organization Name	Plan Abbreviation on Dashboard	Plan Type
Aetna Medicare	Aetna	Medi-Medi Plan and Non-EAE D-SNP
Alignment Health Plan	Alignment	Non-EAE D-SNP
Anthem Blue Cross of California Partnership	Anthem	Medi-Medi Plan and Non-EAE D-SNP
Plan/Anthem Blue Cross Life & Health		
Insurance Company		
Humana (Arcadian)	Arcadian	Non-EAE D-SNP
Blue Shield of California Promise Health	Blue Shield	Medi-Medi Plan and Non-EAE D-SNP
Bright HealthCare/Brand New Day/Central	Bright	Non-EAE D-SNP
Health Plan	_	
CalOptima	CalOptima	Medi-Medi Plan
Chinese Community Health Plan	CCHP	Non-EAE D-SNP
Community Health Group	CHG	Medi-Medi Plan



Plan Organization Name	Plan Abbreviation on Dashboard	Plan Type	
Health Plan of San Mateo	HPSM	Medi-Medi Plan	
Imperial Health Plan of California	Imperial	Non-EAE D-SNP	
Inland Empire Health Plan	IEHP	Medi-Medi Plan	
Kaiser Permanente	Kaiser	Medi-Medi Plan and Non-EAE D-SNP	
L.A. Care Health Plan	L.A. Care	Medi-Medi Plan	
Molina Healthcare	Molina	Medi-Medi Plan and Non-EAE D-SNP	
Santa Clara Family Health Plan	SCFHP	Medi-Medi Plan	
United Health Care	United	Non-EAE D-SNP	
Wellcare by Healthnet	Wellcare	Medi-Medi Plan and Non-EAE D-SNP	

Note: DHCS reports separate data for plans with both a Medi-Medi Plan and a Non-EAE D-SNP.

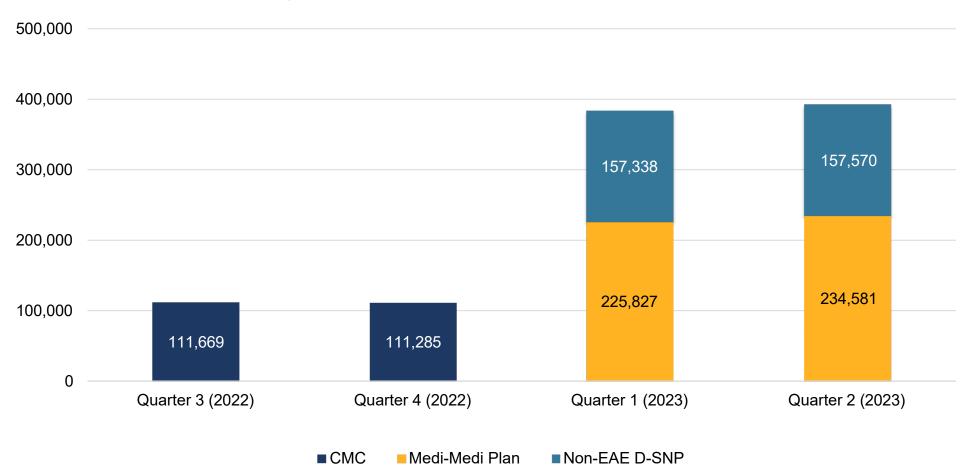
Comparison with CMC

Information on CMC plan performance is from the Cal MediConnect Dashboard/D-SNP Dashboard published in June 2023. Additional information on the Cal MediConnect Dashboard can be found here: https://www.dhcs.ca.gov/Pages/Cal MediConnectDashboard.aspx.



Figure 1: D-SNP Plan Enrollment--See metric summary for additional information

Figure 1: D-SNP Plan Enrollment for Quarter 2, 2023

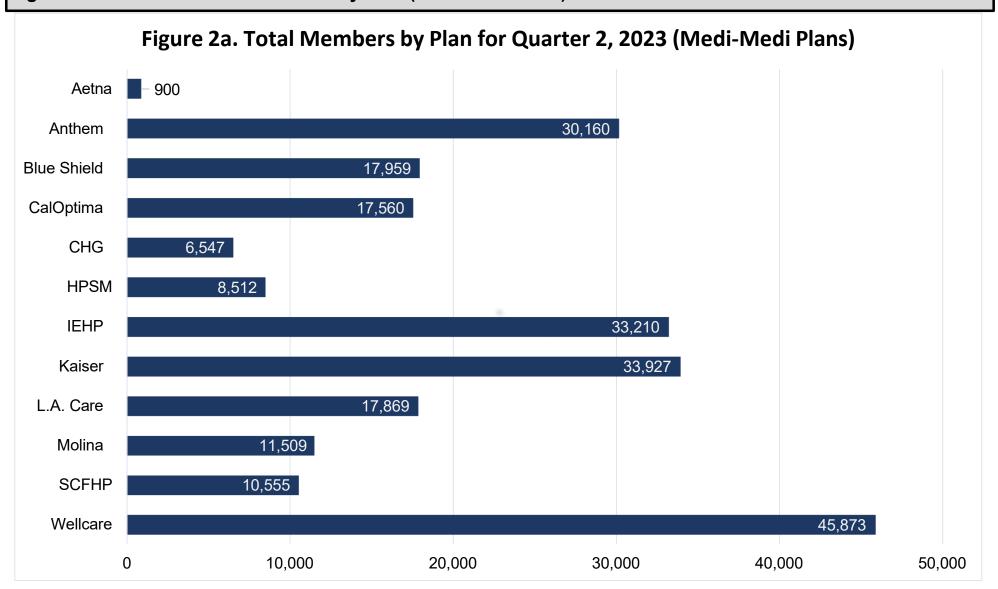


Data Source: Medi-Cal Eligibility Data System (MEDS) Data in the DHCS Medi-Cal Management Information System/Decision Support System (MIS/DSS); Data is as of the 1st day of the last month of each quarter.

Note: MMP and non-EAE total enrollment in Quarter 1 of 2023 may not match a prior report due to data refresh. For purposes of this report, the most recent total enrollment data is used. Therefore, there may be differences in totals when compared with a prior report



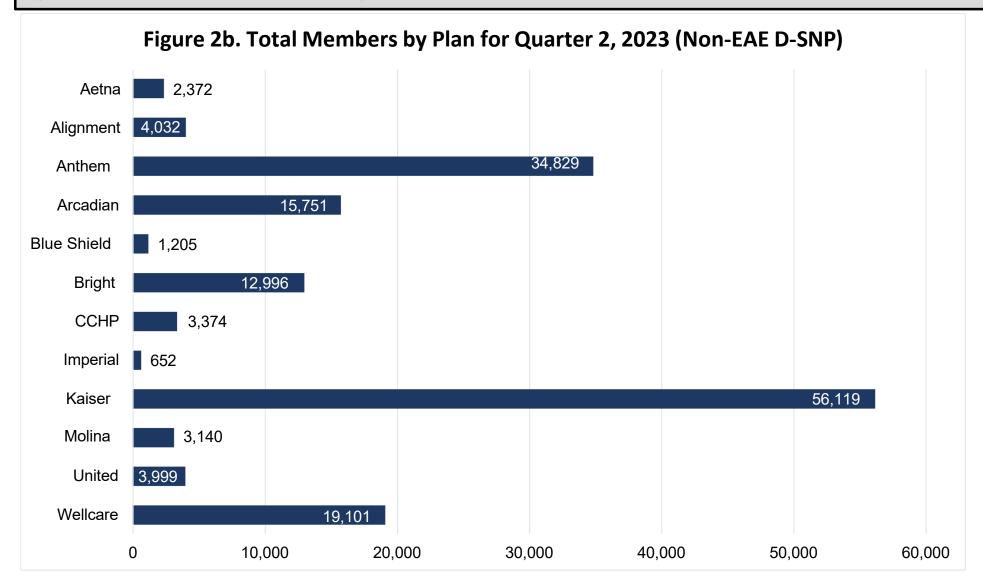
Figure 2a: Total Number of Members by Plan (Medi-Medi Plans)



Data Source: Medi-Cal Eligibility Data System (MEDS) Data in the DHCS Medi-Cal Management Information System/Decision Support System (MIS/DSS); Data is as of the 1st day of the last month of each quarter.



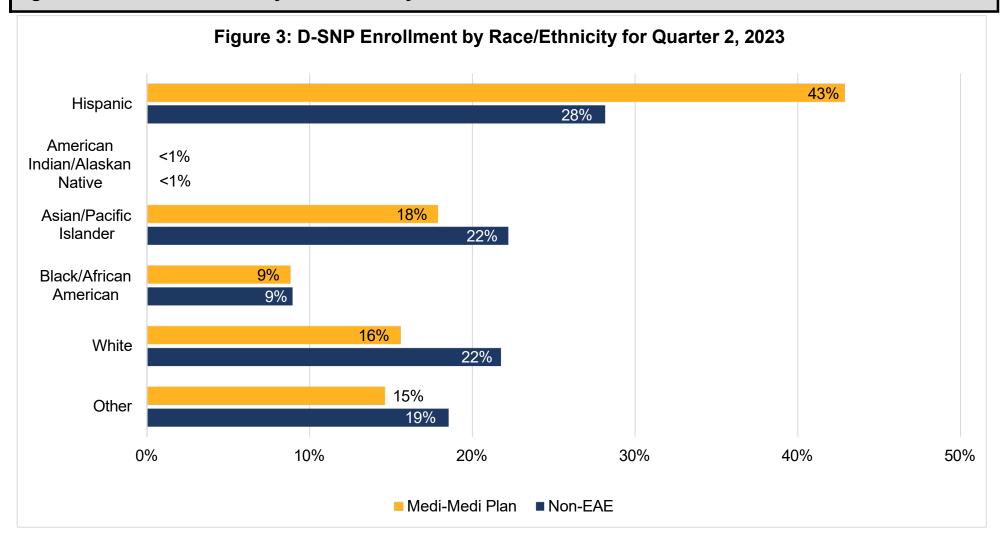
Figure 2b: Total Number of Members by Plan (Non-EAE D-SNP)



Data Source: Medi-Cal Eligibility Data System (MEDS) Data in the DHCS Medi-Cal Management Information System/Decision Support System (MIS/DSS); Data is as of the 1st day of the last month of each quarter.



Figure 3: D-SNP Enrollment by Race/Ethnicity

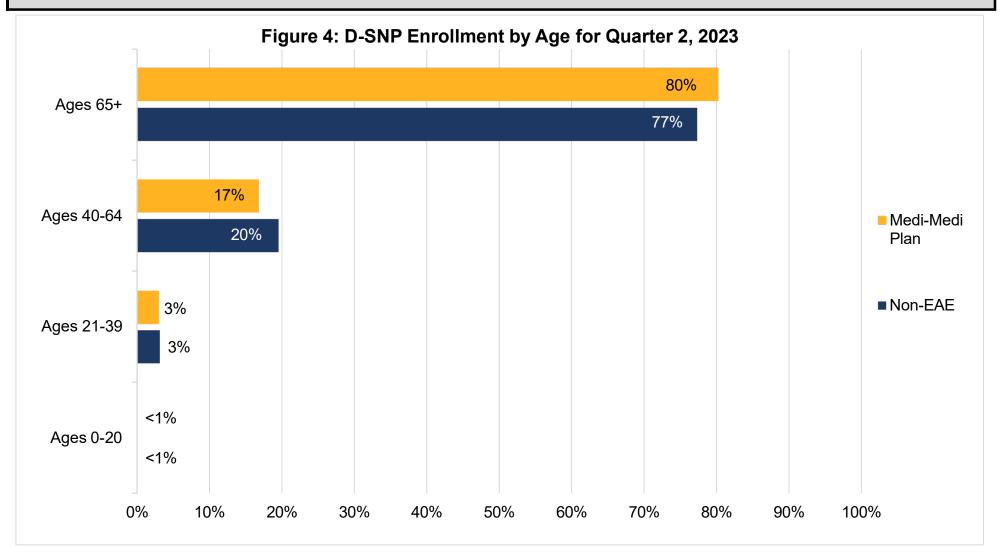


Data Source: Medi-Cal Eligibility Data System (MEDS) Data in the DHCS Medi-Cal Management Information System/Decision Support System (MIS/DSS); Data is as of the 1st day of the last month of each quarter.

Note: American Indian/Alaskan Native has a low number of members reporting. For more information please refer to the de-identification guidelines for low numbers.



Figure 4: D-SNP Enrollment by Age

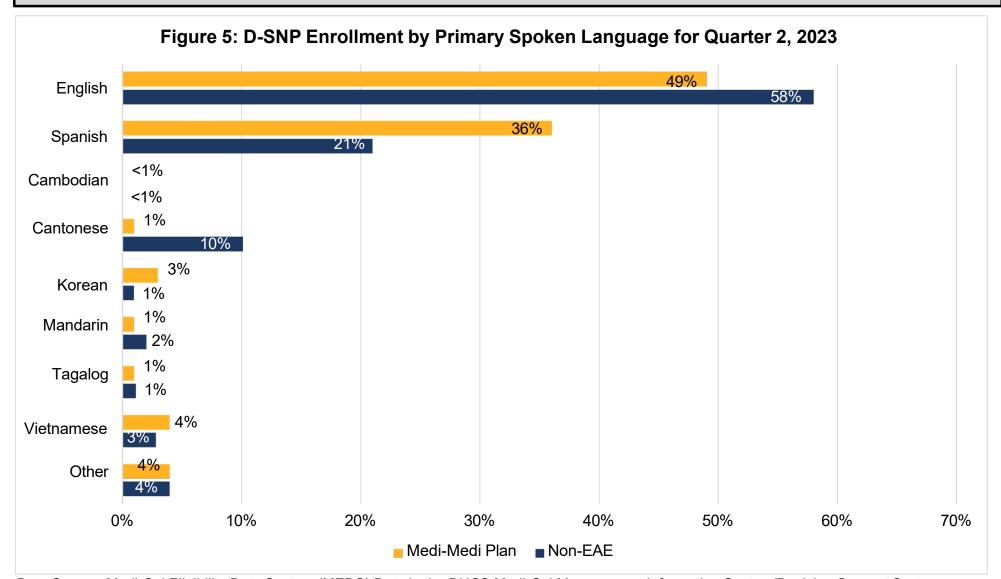


Data Source: Medi-Cal Eligibility Data System (MEDS) Data in the DHCS Medi-Cal Management Information System/Decision Support System (MIS/DSS); Data is as of the 1st day of the last month of each quarter.

Note: Age groups 0-20 has a low number of members reporting. For more information please refer to the de-identification guidelines for low numbers.



Figure 5: D-SNP Enrollment by Primary Spoken Language

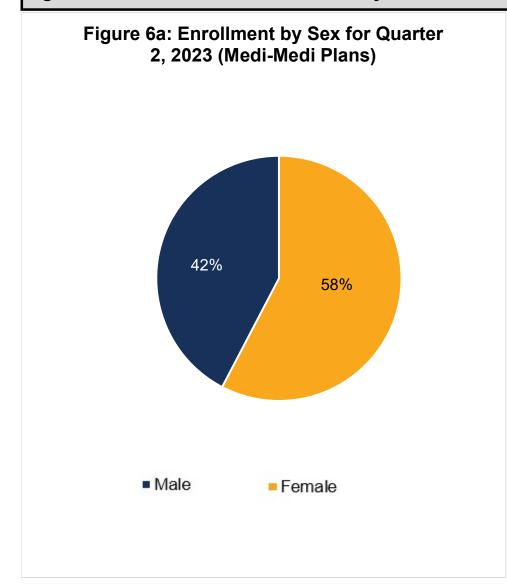


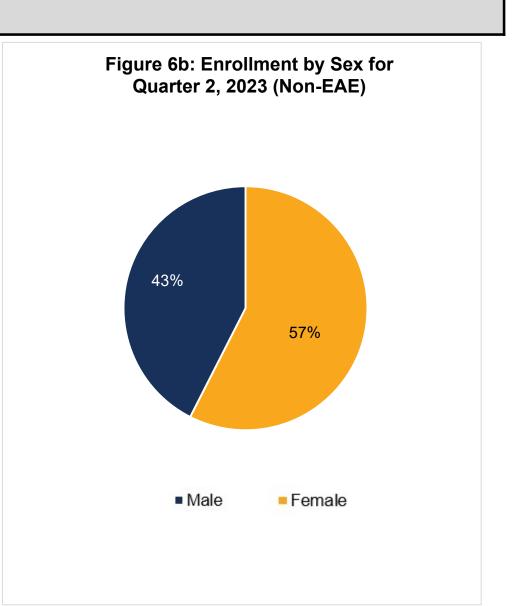
Data Source: Medi-Cal Eligibility Data System (MEDS) Data in the DHCS Medi-Cal Management Information System/Decision Support System (MIS/DSS); Data is as of the 1st day of the last month of each quarter.

Note: Other is a roll-up of several representative categories of primary spoken language. Details are available upon request.



Figures 6a and 6b: D-SNP Enrollment by Sex





Data Source: Medi-Cal Eligibility Data System (MEDS) Data in the DHCS Medi-Cal Management Information System/Decision Support System (MIS/DSS); Data is as of the 1st day of the last month of each quarter.



Appendix A: Total Members by Plan for Quarter 1, 2023 (Non-EAE D-SNP)

DSNP Plan Name	Count
Aetna	2,244
Alignment	3,813
Anthem	34,514
Arcadian	15,338
Blue Shield	1,219
Bright	13,482
CCHP	3,380
Imperial	662
Kaiser	55,888
Molina	3,225
United	4,172
Well-Care	19,401

Note: Total Enrollment numbers for United Healthcare plans in Quarter 1 were revised to 4,172. Use this table to compare this quarter to previous quarters. Quarter 1 – 'Figure 2b' Data Extraction Date: 12/20/2023 from the DHCS Management Information System/Decision Support System (MIS/DSS) data warehouse.



Appendix B: D-SNP Enrollment by Primary Spoken Language for Quarter 1, 2023

Language	Quarter 1 Published Data using prior methodology (Medi-Medi)	Quarter 1 Data using current methodology (Medi- Medi)	Quarter 1 Published Data using prior methodology (Non- EAE)	Quarter 1 Data using current methodology (Non-EAE)
English	51%	47%	51%	59%
Spanish	39%	36%	22%	21%
Cantonese	2%	2%	10%	9%
Farsi	Less than 1%	-	Less than 1%	-
Mandarin	2%	2%	2%	2%
Tagalog	2%	2%	1%	1%
Vietnamese	5%	5%	3%	3%
Cambodian	-	1%	-	Less than 1%
Korean	-	3%	-	1%
Other*	1%	4%	1%	4%

Note: A new methodology has been adopted for language reporting as of this reporting cycle. This table compares the previously reported Quarter 1 data with the same data as it is now calculated using the new methodology. Quarter 2 data in this report has been prepared using the new methodology. Going forward, the new methodology will be used. *New reporting categories include the following: American Sign Language, Arabic, Armenian, Cambodian, Cantonese, English, Farsi, French, Hebrew, Hindi, Hmong, Ilocano, Italian, Japanese, Lao, Mien, No Response—client declined to state, No Valid Data Reported (MEDS generated), Other Chinese Languages, Other Non-English, Other Sign Language, Polish, Portuguese, Punjabi, Russian, Samoan, Thai, Turkish, and Unknown

_