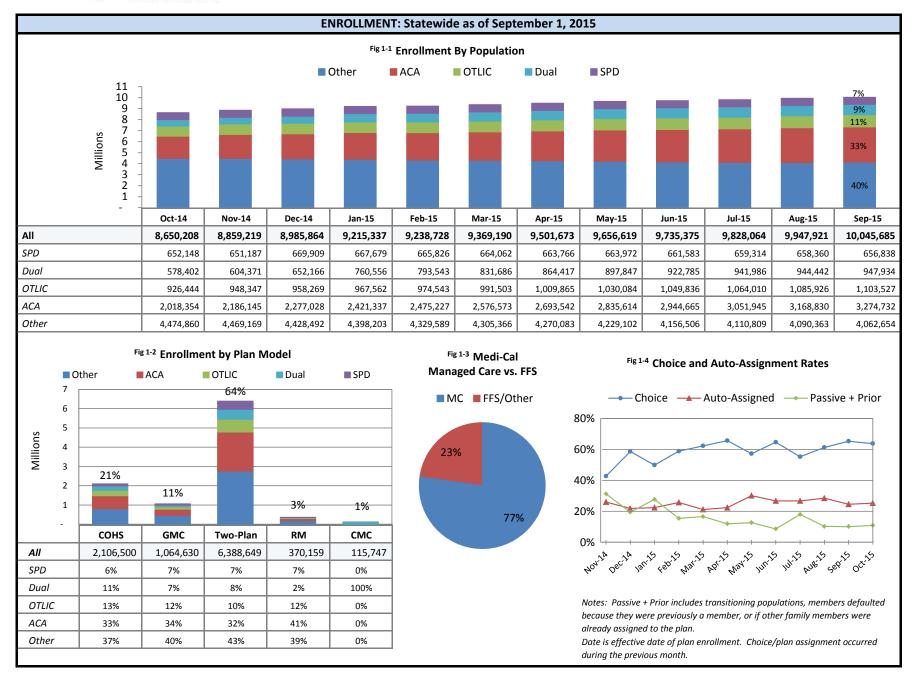
Medi-Cal Managed Care Performance Dashboard

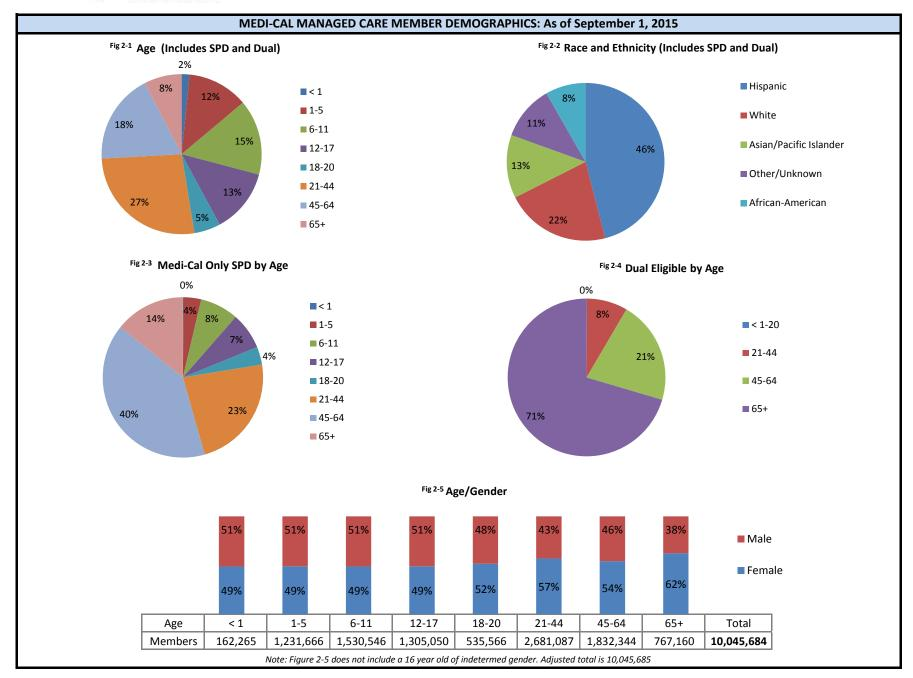


March 16, 2016 Release

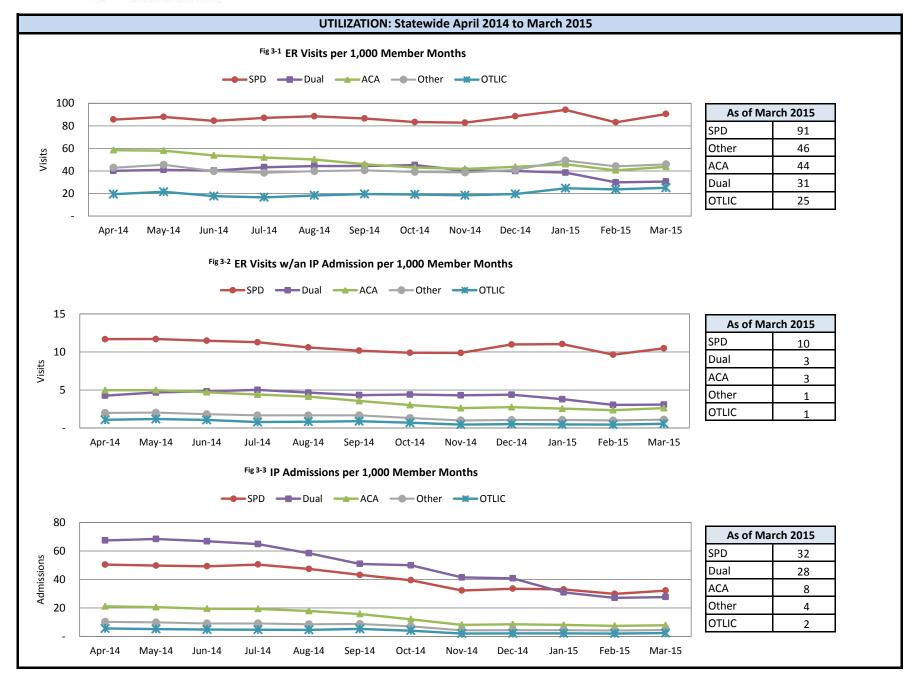




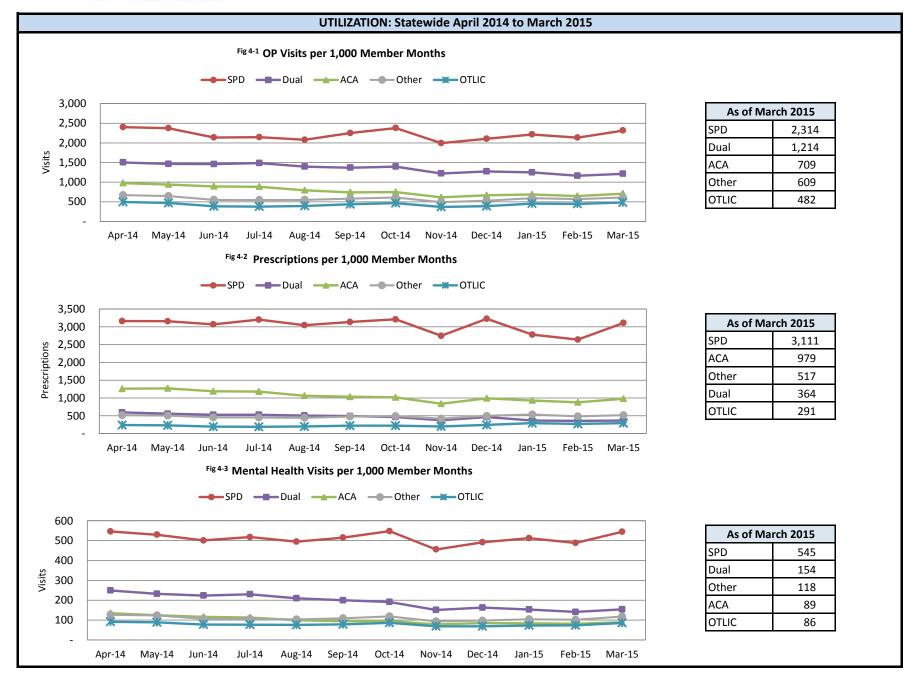




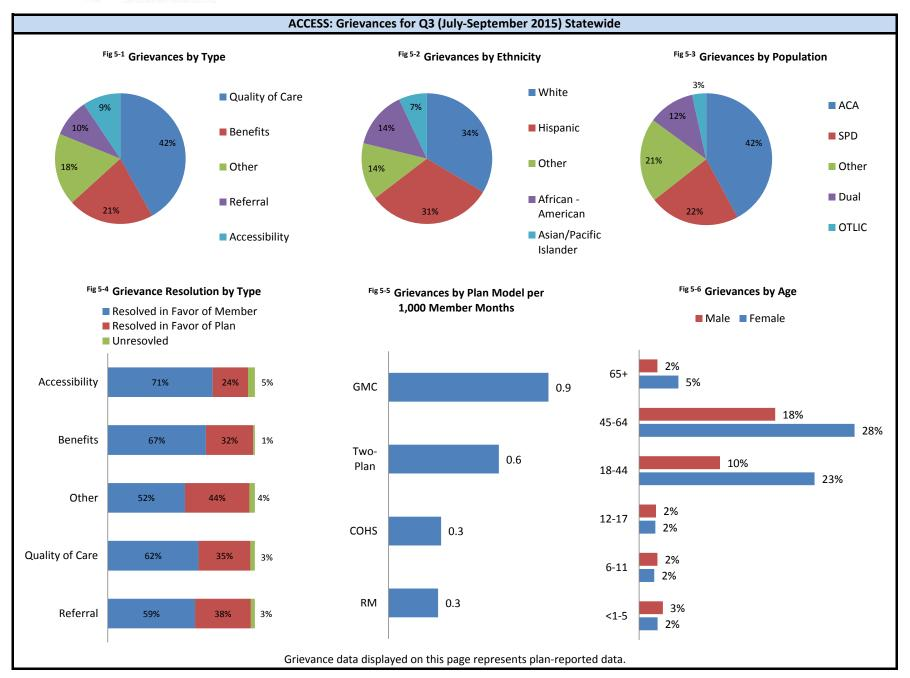












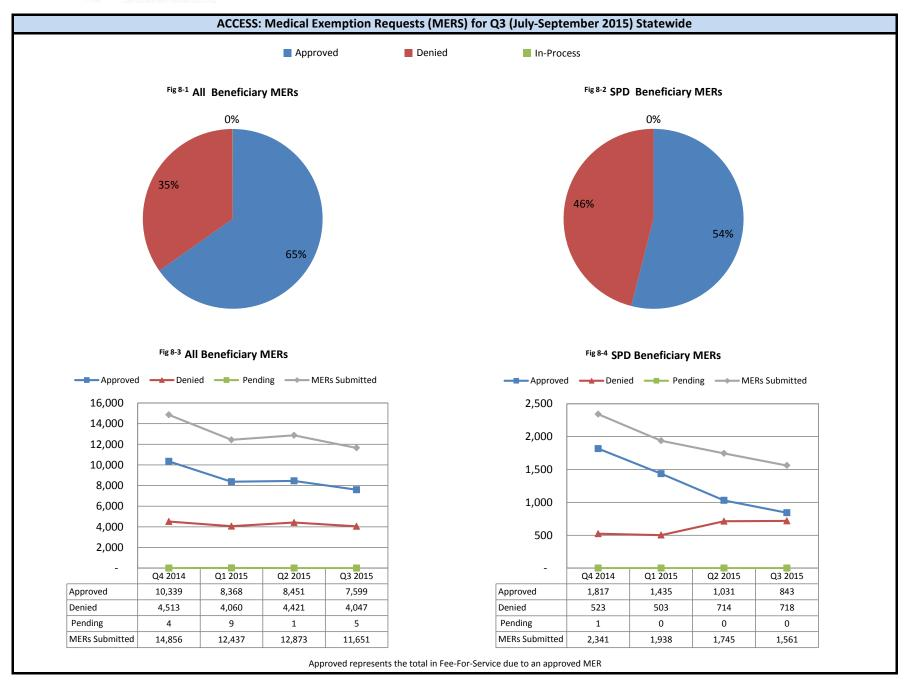






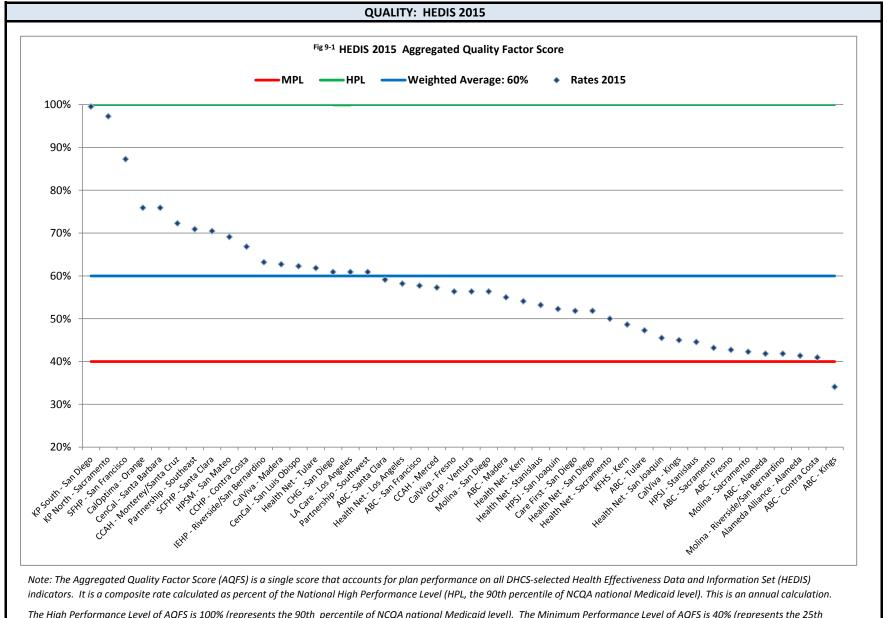








Medi-Cal Managed Care Performance Dashboard Released December 15, 2015



The High Performance Level of AQFS is 100% (represents the 90th percentile of NCQA national Medicaid level). The Minimum Performance Level of AQFS is 40% (represents the 25th percentile of NCQA national Medicaid level). The statewide weighted average is 60%.



Medi-Cal Managed Care Performance Dashboard Glossary

Population Aid Code Groups

Affordable Care Act (ACA): This population consists of the following Adult Expansion aid codes: M1, M2, M3, M4, L1 and 7U. Data for this population is Medi-Cal coverage only and does not include Medicare coverage.

Dual: This population consists of any Medi-Cal eligible member who has active Medicare coverage. Active Medicare coverage means one or more of the following Medicare portions are active: Part A, B, or D.

Optional Targeted Low Income Children (*OTLIC*): This population consists of the following OTLIC aid codes: 5C, 5D, E2, E5, E6, E7, H1, H2, H3, H4, H5, M5, T0, T1, T2, T3, T4, T5, T6, T7, T8, and T9. Data for this population is Medi-Cal coverage only and does not include Medicare coverage.

Medi-Cal only Seniors and Persons with Disabilities (*SPD*): This population consists of the following SPD aid codes: 10, 13, 14, 16, 17, 1E, 1H, 20, 23, 24, 26, 27, 2E, 2H, 36, 60, 63, 64, 66, 67, 6A, 6C, 6E, 6G, 6H, 6J, 6N, 6P, 6R, 6V, 6W, 6X, 6Y, C1, C2, C3,C4,C7, C8, D2, D3, D4, D5, D6, and D7. Data for this population is Medi-Cal coverage only and does not include Medicare coverage.

Other Populations (*Other*): This population consists of all other aid codes not mentioned above. Data for this population is Medi-Cal coverage only and does not include Medicare coverage.

Utilization Measures for Certified Eligible Managed Care Members

Emergency Room (ER) Visits: This measure captures the number of ER visits per month. A visit consists of a provider, member and date of service. This measure is displayed per 1,000 member months.



Medi-Cal Managed Care Performance Dashboard Glossary

Emergency Room (ER) Visits with an Inpatient (IP) Admission: This measure captures the number of ER visits that resulted in an inpatient admission per month. An admission consists of a member and date of admission to a facility. This measure is displayed per 1,000 member months.

Inpatient (IP) Admissions: This measure captures the number of Inpatient Admissions per month. An admission consists of a member and date of admission to a facility. This measure is displayed per 1,000 member months.

Outpatient (OP) Visits: This measure captures the number of OP visits per month. A visit consists of a provider, member and date of service. This measure is displayed per 1,000 member months.

Prescriptions: This measure captures the number of prescriptions per month. A prescription consists of a National Drug Code, member, and date of service. This measure is displayed per 1,000 member months.

Mental Health Visits: This measure captures the number of visits per month related to outpatient mental health services as defined by Healthcare Effectiveness Data and Information Set specifications. A visit consists of a provider, member and date of service. This measure is displayed per 1,000 member months.