# Katie A. Specialty Mental Health Services Report - 12 Month Rolling Report run on 1/11/2018

#### Overview

The Katie A. v Bonta lawsuit Settlement Agreement – in place since December 2011 - outlines a series of actions that are intended to transform the way children and youth who are in foster care or who are at imminent risk of foster care placement receive access to mental health services consistent with a Core Practice Model (CPM) that creates a coherent and all-inclusive approach to service planning and delivery. The Settlement Agreement also specifies that children and youth who meet subclass criteria (as defined in the Settlement Agreement) are eligible to receive Intensive Care Coordination (ICC), Intensive Home Based Services (IHBS), and Therapeutic Foster Care (TFC) (once approved as a Medi-Cal service). County MHPs are required to provide ICC and IHBS services to subclass members. MHPs provide ICC and IHBS and claim federal reimbursement through the Short-Doyle/Medi-Cal (SDMC) claiming system.

The Department of Health Care Services' (DHCS) Mental Health Services Division (MHSD) Information Notice 13-11 instructed counties of the Short-Doyle/Medi-Cal (SDMC) system changes required to support the implementation of ICC and IHBS which included submitting claims with a Demonstration Project Identifier (DPI) of "KTA" and procedure codes (T1017, HK) for Intensive Care Coordination and (H2015, HK) for Intensive Home Based Services.

#### **Purpose of Report**

This report displays metrics associated with approved claims for services provided to the Katie A. subclass members. It will be updated monthly and posted during the second week of every month beginning in March 2014.

Some important objectives of the Katie A. Settlement Agreement are to collect existing data specific to the subclass in order to evaluate utilization and timely access to appropriate care and to post data that is useful to counties, stakeholders, and State departments in addressing the needs of subclass members. This report is one of many activities the State has undergone in order to achieve these objectives. Subject to some important limitations, this report provides information regarding the number of subclass members and their service utilization. It also includes service utilization by county and this assists in gauging counties' progress implementing ICC and IHBS.

While this report provides valuable information, it is important to note that there are factors, such as claim lag of up to 12 months, which must be considered. In addition, while this report provides information on a county by county basis, it does not provide information regarding the factors that lead to possible differences among counties in their implementation of ICC and IHBS and provision of other Specialty Mental Health Services (SMHS) to subclass members.

# **Report Highlights**

- ▶ The number of subclass members for this reporting period is 21,383 (statewide).
- ► Total approved amount to date is \$175,436,215 (statewide).
- ▶ The total amount of ICC minutes provided to subclass members to date is 23,292,669 (statewide).
- ► The total amount of IHBS minutes provided to subclass members to date is 23,960,814 (statewide).
- ▶ The number of subclass members that have received ICC to date is 15,259 (statewide).

# Katie A. Specialty Mental Health Services Report - 12 Month Rolling

#### Report run on 1/11/2018

- ▶ The number of subclass members that have received IHBS to date is 10,414 (statewide).
- ▶ The total number of counties with approved claims for ICC and/or IHBS is 51.
- ▶ The total number of counties using the KTA Demonstration Project Identifier is 48.

#### **Definitions**

- Approved Service Claims: The total number of approved service lines adjudicated through the SDMC claiming system regardless of minutes or duplicate subclass member counts.
- Total Amount of Approved Katie A Services: The sum of all total approved amounts by the SDMC claiming system for claims with a DPI of "KTA" or claims billed with either Intensive Care Coordination or Intensive Home Based Services.
- Approved ICC & IHBS Minutes\*: The total number of approved Intensive Care Coordination and Intensive Home Based Services minutes adjudicated through the SDMC claiming system.
- **Unduplicated Katie A. Subclass Members:** The total number of unique Katie A subclass members linked to claims adjudicated and approved through the SDMC claiming system in a particular month (bar graph charts) or for previous 12 months (county table).
- **SMHS Provided to Katie A. Subclass Members:** Any Specialty Mental Health Services adjudicated and approved through the SDMC claiming system with the "KTA" DPI or billed with either Intensive Care Coordination or Intensive Home Based Services.
- \* Please see Page 72 of the MHSD Medi-Cal Billing Manual for more information on SMHS procedures.

#### Notes Updated: May 31, 2018

- 1) Claims were being denied due to use of a secondary modifier with ICC and IHBS claims. These service modifiers indicated Telephone or Community. The claiming policy has been updated as follows: ICC and IHBS should be provided in the community and may be provided via telehealth and telephone in instances consistent with TCM and Mental Health Services. Activities unique to ICC and IHBS, such as the Children and Family Team, should be performed face to face as often as possible to address the needs of the child and achieve the level of intensity that these services require. A SDMC system change was implemented on 5/30/14 to correct this and Counties are in the process of submitting replacement claims.
- 2) There is typically claim lag between claim approval and the month of service, so the more recent month totals are typically less than older service month totals.
- 3) Not all counties have implemented the "KTA" claim indicator so their claims may be under reported for services other than ICC and IHBS.
- 4) County Table (pages 9 11) data elements have been suppressed or combined in county regions to protect client privacy. The OOC County Tables (formerly pages 12 14) have been removed to protect client privacy.
- 5) As of 3/1/2016 the query methodology was updated to search for "HK" modifiers (which indicate ICC and IHBS services) in 837 claim file primary, secondary and tertiary modifier positions. Previously, only the primary modifier position was queried for "HK" modifiers.
- 6) The "Approved Service Claims for Katie A. Subclass Members Count of service lines by Month of Submission" (page 3) are zero in July 2016. This submission rate is due to instructions that were provided to the counties and providers to delay submission of claims until new rate tables were approved. In July 2016, counties and providers did not submit claims from July 1st to July 16th. The delay in claim submissions has no impact on services provided to clients.

Please contact Medi-Cal County Claims Customer Service (MedCCC) at MedCCC@dhcs.ca.gov or 916-650-6525 for any questions regarding this report.

# Katie A. Specialty Mental Health Services Report - 12 Month Rolling

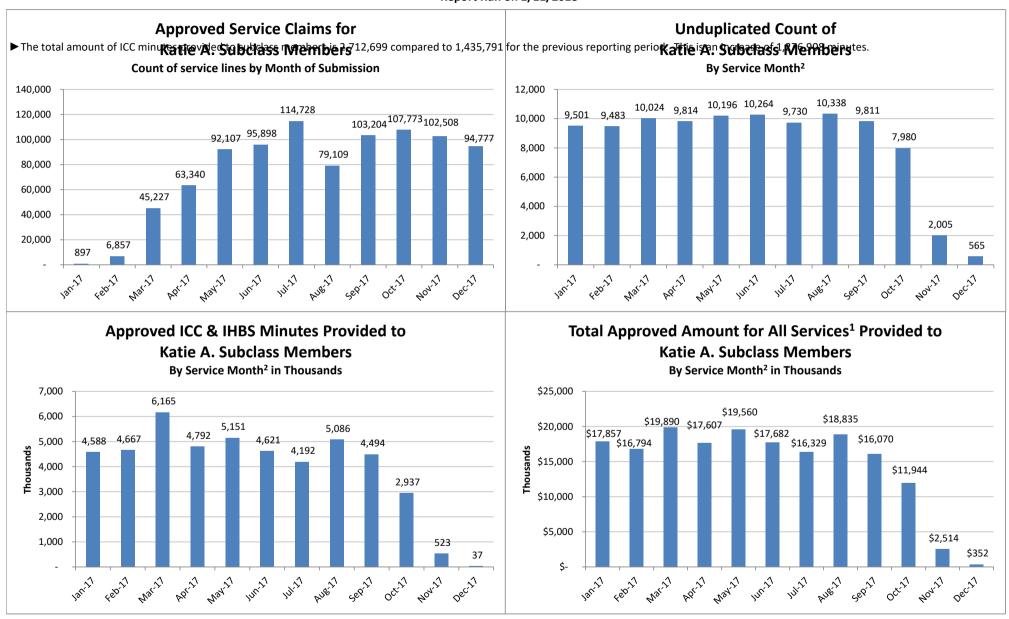
# Report run on 1/11/2018

7) Children that are not part of the Katie A. Subclass might be included in this report due to a small amount of queried SMHS claims for ICC and IHBS services that do not have a Katie A DPI. Per MHSUDS Information Notice # 16-004 dated February 5, 2016 – "... neither membership in the Katie A. class or subclass is a prerequisite to receiving medically necessary ICC and IHBS services, and therefore a child need not have an open child welfare services case to be considered for receipt of these services."

# SMHS Provided to Katie A. Subclass Members by Month

Procedure Codes H2015 (IHBS)/T1017 (ICC), Modifier HK; And Claims Submitted with DPI Element "KTA"

Report Run on 1/11/2018



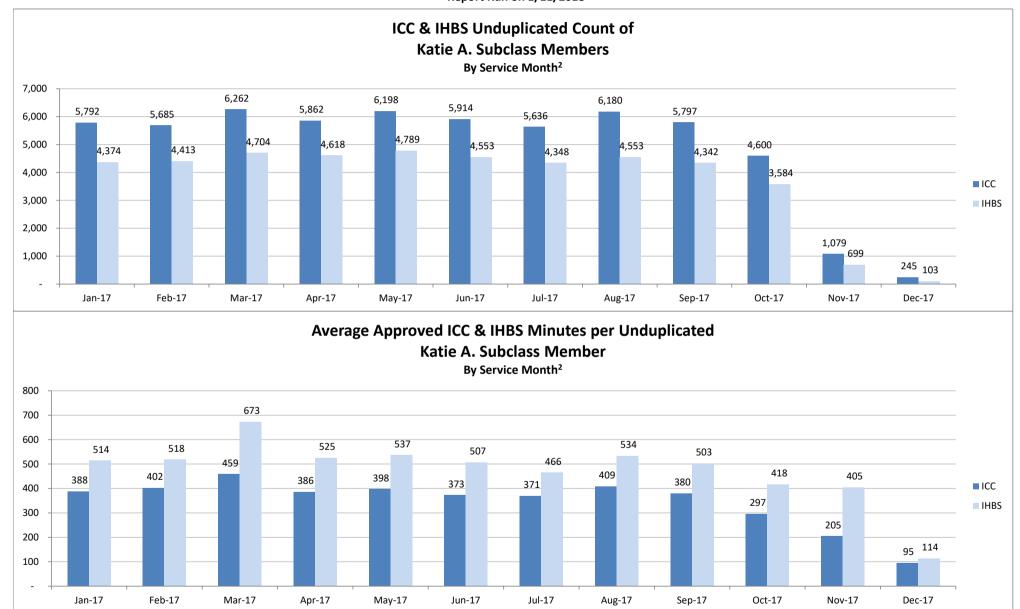
<sup>&</sup>lt;sup>1</sup> All services are defined as any services billed on a claim with a "KTA" Demonstration Project Identifier or ICC, IHBS services.

<sup>&</sup>lt;sup>2</sup> Recent service months are affected by claim lag and, in general, do not represent the entire amount of services performed at the time this report is run. Please see the "Notes Updated" section on page 2 of this report for more information on claim lag or systemic issues that may be currently affecting claiming.

# SMHS Provided to Katie A. Subclass Members by Month

Procedure Codes H2015 (IHBS)/T1017 (ICC), Modifier HK; And Claims Submitted with DPI Element "KTA"

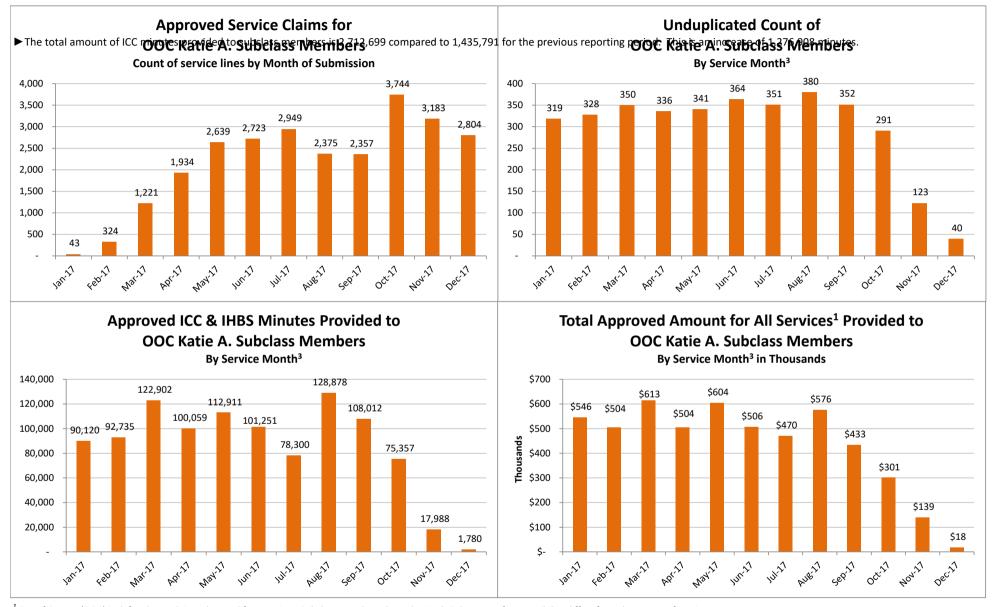
Report Run on 1/11/2018



<sup>&</sup>lt;sup>1</sup> All services are defined as any services billed on a claim with a "KTA" Demonstration Project Identifier or ICC, IHBS services.

<sup>&</sup>lt;sup>2</sup> Recent service months are affected by claim lag and, in general, do not represent the entire amount of services performed at the time this report is run. Please see the "Notes Updated" section on page 2 of this report for more information on claim lag or systemic issues that may be currently affecting claiming.

# SMHS Provided to Katie A. Subclass Members Treated Out of County (OOC)<sup>1</sup> by Month Procedure Codes H2015 (IHBS)/T1017 (ICC), Modifier HK; And Claims Submitted with DPI Element "KTA" Report Run on 1/11/2018



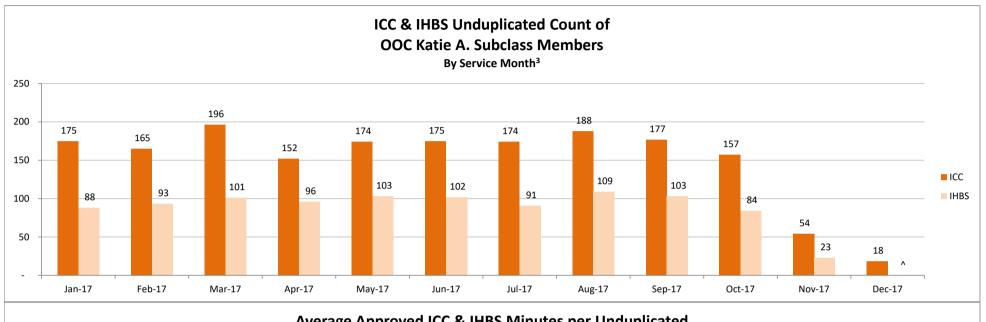
<sup>&</sup>lt;sup>1</sup>Out of County (OOC) is defined as a claim submitted for a Katie A. Subclass Member where the Medi-Cal county of responsibility differs from the county of service.

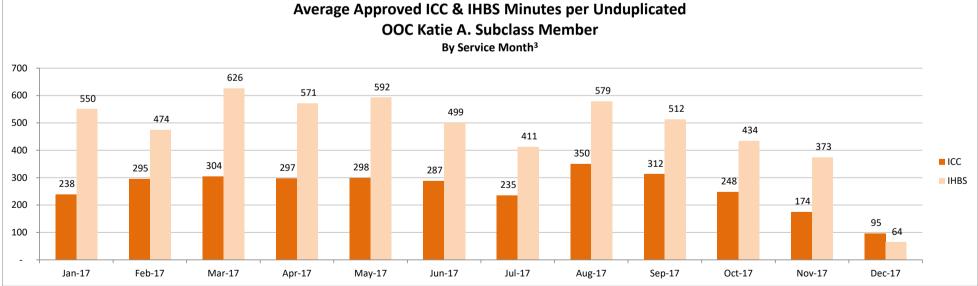
<sup>&</sup>lt;sup>2</sup> All Services is defined as any services billed on a claim with a "KTA" Demonstration Project Identifier or ICC, IHBS services.

<sup>&</sup>lt;sup>3</sup> Recent service months are affected by claim lag and, in general, do not represent the entire amount of services performed at the time this report is run. Please see the "Notes Updated" section on page 2 of this report for more information on claim lag or systemic issues that may be currently affecting claiming.

<sup>^</sup> Data has been suppressed to protect patient privacy.

# SMHS Provided to Katie A. Subclass Members Treated Out of County (OOC)<sup>1</sup> by Month Procedure Codes H2015 (IHBS)/T1017 (ICC), Modifier HK; And Claims Submitted with DPI Element "KTA" Report Run on 1/11/2018





<sup>&</sup>lt;sup>1</sup>Out of County (OOC) is defined as a claim submitted for a Katie A. Subclass Member where the Medi-Cal county of responsibility differs from the county of service.

<sup>&</sup>lt;sup>2</sup> All Services is defined as any services billed on a claim with a "KTA" Demonstration Project Identifier or ICC, IHBS services.

<sup>&</sup>lt;sup>3</sup> Recent service months are affected by claim lag and, in general, do not represent the entire amount of services performed at the time this report is run. Please see the "Notes Updated" section on page 2 of this report for more information on claim lag or systemic issues that may be currently affecting claiming.

<sup>^</sup> Data has been suppressed to protect patient privacy.

#### Total Units of SMHS Provided to Katie A. Subclass Members by County of Service

For Service Months January 2017 - December 2017 Report Run on 1/11/2018

1 Alameda 2 Alpine 3 Amador 4 Butte* 5 Calavera: 6 Colusa*. 7 Contra Cos 8 Del Norte 9 El Doradc 10 Fresno* 11 Glenn* 12 Humbold 13 Imperial 14 Inyo* 15 Kern* 16 Kings* 17 Lake 18 Lassen* 19 Los Angele 20 Madera 21 Marin* 22 Maripose 23 Mendoci 24 Merced 25 Modoc* 26 Mono^ 27 Montere 28 Napa* 29 Nevada* 30 Orange* 31 Placer* 32 Plumas* 33 Riverside 34 Sacramen* 35 San Benitd 36 San Bernatd	25 26 201 4 34 409 4 27 5 38 513 666 6 7 99 122 297 63 35 5 6,584 173 88 8 4 28 0 124	\$ 92, \$ 1,235, \$ 307, \$ 8,624, \$ 335, \$ 340, \$ 3,995, \$ 162, \$ 2,610, \$ 62, \$ 1,943, \$ 235, \$ 147, \$ 62,830, \$ 442, \$ 903, \$ 442, \$ 903, \$ 1899,	21	464,929 15,566 58,927 9,692 499,981 7,750 4,310 3,826 29,104 131,158 1,833 ^ 51,571 11,586 39,846	75,749	9,532 3,993 5,596 5,689 6 5,689	37,060 A 22,758 A 40,989 A A 36,754 A 37,326 18,972 43,043	1,592,440 309,136 16,836 1,501,308 24,365 58,565 860,558 21,693 336,828 80,569	79,889 	1,071 - 2,183	^ -	^		-	^ ·	· · · · · · · · · · · · · · · · · · ·	- - - - - 189
3 Amador 4 Butte* 5 Calavera: 6 Colusa* 7 Contra Cos 8 Del Norte 9 El Dorade 10 Fresno* 11 Glenn* 12 Humbold 13 Imperial 14 Inyo* 15 Kern* 16 Kings* 17 Lake 18 Lassen* 19 Los Angele 20 Madera 21 Marin* 22 Mariposa 23 Mendoci 24 Merced 25 Modoc* 26 Mono* 27 Montere 28 Napa* 30 Orange* 31 Placer* 32 Plumas* 33 Riverside 34 Sacrament 35 San Benitt	201 * 34 * 34 * 409 * 27 * 388 * 999 * 12 * 999 * 12 * 12 * 135 * 63 * 153 * 88 * 28 * 28 * 154 * 156 * 159	\$ 1,235, \$ 307, \$ 8,624, \$ 335, \$ 3400, \$ 162, \$ 2,610, \$ 671, \$ 62, \$ 1,943, \$ 235, \$ 147, \$ 62,830, \$ 442, \$ 903, \$ 1899,	62 169,721 55 6,786 41 351,147 43 115,591 31 68,769 28 ^ 32 16,646 83 357,453 62 41,798 80 93,935 21 12,449 08 26,400 74 11,082,014 30 - 57 55,913 26 ^	58,927 9,692 499,981 7,750 4,310 3,826 29,104 131,158 1,833 ^ 51,571 11,586 39,846	5,937 11,184 302,654 2,336 27,310 345,844 ^ 61,405 ^ 40,145 4,667	5,596 ^ - 2,768 - 5,689 ^ 5,052	22,758 40,989 40,989 36,754 737,326 18,972	309,136 16,836 1,501,308 24,365 58,565 860,558 21,693 336,828	522,183 - - - 275,492	1,071	- - - -	- - - ^	-	-	^ -	- - - - - -	- - - - - 189
4 Butte* 5 Calavera: 6 Colusa*. 7 Contra Cos 8 Del Norte 9 El Dorado 10 Fresno* 11 Glenn* 12 Humbold 13 Imperial 14 Inyo* 15 Kern* 16 Kings* 17 Lake 18 Lassen* 19 Los Angele 20 Madera 21 Marin* 22 Mariposa 23 Mendoci 24 Merced 25 Modoc* 26 Mono^ 27 Montere 28 Napa* 29 Nevada' 30 Orange' 31 Placer* 32 Plumas* 33 Riverside 34 Sacramen' 34 Sacramen' 35 San Benitk	201 * 34 * 34 * 409 * 27 * 388 * 999 * 12 * 999 * 12 * 12 * 135 * 63 * 153 * 88 * 28 * 28 * 154 * 156 * 159	\$ 1,235, \$ 307, \$ 8,624, \$ 335, \$ 3400, \$ 162, \$ 2,610, \$ 671, \$ 62, \$ 1,943, \$ 235, \$ 147, \$ 62,830, \$ 442, \$ 903, \$ 1899,	62 169,721 55 6,786 41 351,147 43 115,591 31 68,769 28 ^ 32 16,646 83 357,453 62 41,798 80 93,935 21 12,449 08 26,400 74 11,082,014 30 - 57 55,913 26 ^	58,927 9,692 499,981 7,750 4,310 3,826 29,104 131,158 1,833 ^ 51,571 11,586 39,846	5,937 11,184 302,654 2,336 27,310 345,844 ^ 61,405 ^ 40,145 4,667	5,596 ^ - 2,768 - 5,689 ^ 5,052	22,758 40,989 40,989 36,754 737,326 18,972	309,136 16,836 1,501,308 24,365 58,565 860,558 21,693 336,828	522,183 - - - 275,492	1,071	- - - -	- - - ^	-	-	- - - - -	-	
5 Calavera: 6 Colusa*. 6 Colusa*. 7 Contra Cos 8 Del Norte 9 El Dorade 10 Fresno*. 11 Glenn* 12 Humbold 13 Imperial 14 Inyo*. 15 Kern* 16 Kings* 17 Lake 18 Lassen*. 19 Los Angele 20 Madera 21 Marin* 22 Mariposa 23 Mendoci 24 Merced 25 Modoc* 26 Mono^ 27 Montere 28 Napa* 29 Nevada' 30 Orange* 31 Placer* 32 Plumas* 33 Riverside 34 Sacrament 35 San Benitt	* 34  * 409  * 27  * 38  513  666  * 159  122  297  63  35  * 6,584  173  888  * 28  0 124	\$ 307, \$ 8,624, \$ 335, \$ 340, \$ 162, \$ 2,610, \$ 62, \$ 1,943, \$ 235, \$ 147, \$ 62,830, \$ 903, \$ 442, \$ 903,	55 6,786 41 351,147 43 115,591 31 68,769 28 ^ 32 16,646 83 357,453 62 41,798 80 93,935 21 12,449 08 26,400 74 11,082,014 30 - 57 55,913 26 ^	9,692 499,981 7,750 4,310 3,826 29,104 131,158 1,833 ^ 51,571 11,586 39,846 11,567,898 26,931	11,184 302,654 2,336 27,310 345,844 ^ 61,405 ^ 40,145 4,667	5,596 ^ - 2,768 - 5,689 ^ 5,052	40,989 ^ 36,754 ^ 37,326 18,972	16,836 1,501,308 24,365 58,565 860,558 21,693 336,828	522,183 - - - 275,492	-	^	- - - ^	-	-	^	- - - -	- - - - 189
6 Colusa* 7 Contra Cos 8 Del Norte 9 El Dorade 10 Fresno* 11 Glenn* 12 Humbold 13 Imperial 14 Inyo* 15 Kern* 16 Kings* 17 Lake 18 Lassen* 19 Los Angele 20 Madera 21 Marin* 22 Maripose 23 Mendoci 24 Merced 25 Modoc* 26 Mono* 27 Montere 28 Napa* 30 Orange* 31 Placer* 32 Plumas* 33 Riverside 34 Sacrament 35 San Benitt	* 409  * 277  * 38  513  666  * 159  * 99  121  227  63  35  * 6,584  173  88  * 28  0 124	\$ 8,624, \$ 335, \$ 340, \$ 3,995, \$ 162, \$ 671, \$ 672, \$ 1,943, \$ 235, \$ 147, \$ 62,830, \$ 442, \$ 903, \$ 189, \$ 460,	41 351,147 43 115,591 31 68,769 28 ^ 32 16,646 83 357,453 62 41,798 75 ^ 80 93,935 21 12,449 08 26,400 74 11,082,014 30 - 57 55,913 26 ^	499,981 7,750 4,310 3,826 29,104 131,158 1,833 ^ 51,571 11,586 39,846 11,567,898 26,931	302,654 2,336 27,310 345,844 ^ 61,405 ^ 40,145 4,667	2,768 - 5,689 ^ ^	36,754 37,326 18,972	1,501,308 24,365 58,565 860,558 21,693 336,828	- - 275,492 -	-	-	- - ^	-	- - - -	- - - -	-	- - - - 189
8 Del Norte 9 El Dorade 10 Fresno* 11 Glenn* 12 Humbold 13 Imperial 14 Inyo* 15 Kern* 16 Kings* 17 Lake 18 Lassen* 19 Los Angele 20 Madera 21 Marins* 22 Mariposa 23 Mendoci 24 Merced 25 Modoc* 26 Mono^ 27 Montere 28 Napa* 29 Nevada 30 Orange* 31 Placer* 32 Plumas* 33 Riverside 34 Sacrament 35 San Benitt	* 27 * 38 5133 666 * 1599 122 2977 63 355 * 6,584 11733 888 * 28 0 124	\$ 335, \$ 340, \$ 3,995, \$ 162, \$ 2,610, \$ 671, \$ 62, \$ 1,943, \$ 235, \$ 147, \$ 62,830, \$ 903, \$ 442, \$ 903, \$ 189,	43 115,591 31 68,769 28 ^ 32 16,646 83 357,453 62 41,798 75 ^ 80 93,935 21 12,449 08 26,400 74 11,082,014 30 - 57 55,913 26 ^	7,750 4,310 3,826 29,104 131,158 1,833 ^ 51,571 11,586 39,846 11,567,898 26,931	2,336 27,310 345,844 ^ 61,405 ^ 40,145 4,667	2,768 - 5,689 ^ ^	36,754 37,326 18,972	24,365 58,565 860,558 21,693 336,828	- - 275,492 -	-	- - -	- - ^	-		^ - - -	- - -	- - - 189
9 El Dorade 10 Fresno* 11 Glenn* 12 Humbold 13 Imperial 14 Inyo* 15 Kern* 16 Kings* 17 Lake 18 Lassen* 19 Los Angele 20 Madera 21 Marin* 22 Maripose 23 Mendoci 24 Merced 25 Modoc* 26 Mono^ 27 Montere 28 Napa* 30 Orange* 31 Placer* 32 Plumas* 33 Riverside 34 Sacrament 35 San Benitt	* 38 513 513 513 513 514 515 514 515 515 515 515 515 515 515	\$ 340, \$ 3,995, \$ 162, \$ 2,610, \$ 671, \$ 62, \$ 1,943, \$ 235, \$ 147, \$ 62,830, \$ 903, \$ 442, \$ 903, \$ 189, \$ 460,	31 68,769 28 ^ 32 16,646 83 357,453 62 41,798 75 ^ 80 93,935 21 12,449 08 26,400 74 11,082,014 30 - 57 55,913 26 ^	4,310 3,826 29,104 131,158 1,833 ^ 51,571 11,586 39,846	27,310 345,844 ^ 61,405 ^ 40,145 4,667	2,768 - 5,689 ^ ^	36,754 ^ 37,326 18,972	58,565 860,558 21,693 336,828	-	- - 2,183 -		-		-	- - -	- - -	- - 189
10 Fresno* 11 Glenn* 12 Humbold 13 Imperial 14 Inyo* 15 Kern* 16 Kings* 17 Lake 18 Lassen* 19 Los Angele 20 Madera 21 Marin* 22 Maripose 23 Mendoci 24 Merced* 25 Modoc* 26 Mono^ 27 Montere 28 Napa* 29 Nevada* 30 Orange* 31 Placer* 32 Plumas* 33 Riverside 34 Sacrament 35 San Benitt	\$133 666  * 1599  999  12  297  633  35  * 6,584  173  888  * 28  0 124	\$ 3,995, \$ 162, \$ 2,610, \$ 671, \$ 62, \$ 1,943, \$ 235, \$ 147, \$ 6,2830, \$ 442, \$ 903, \$ 189, \$ 460,	28	3,826 29,104 131,158 1,833 ^ 51,571 11,586 39,846 11,567,898	345,844 ^ 61,405 ^ 40,145 4,667	5,689 ^ 5,052	36,754 ^ 37,326 18,972	860,558 21,693 336,828	-	- 2,183 - ^	-	-	-	-	- -	-	189
11 Glenn* 12 Humbold 13 Imperial 14 Inyo* 15 Kern* 16 Kings* 17 Lake 18 Lassen* 19 Los Angele 20 Madera 21 Marin* 22 Maripose 23 Mendoci 24 Merced* 25 Modoc* 26 Mono^ 27 Montere 28 Napa* 29 Nevada* 30 Orange* 31 Placer* 32 Plumas* 33 Riverside 34 Sacrament 35 San Benitt	666  * 159  999  122  297  63  35  * 6,584  173  88  * 28  0 124	\$ 162, \$ 2,610, \$ 671, \$ 62, \$ 1,943, \$ 235, \$ 147, \$ 62,830, \$ 442, \$ 903, \$ 189,	32 16,646 83 357,453 62 41,798 75 ^ 80 93,935 21 12,449 08 26,400 74 11,082,014 30 - 57 55,913 26 ^	29,104 131,158 1,833 ^ 51,571 11,586 39,846 11,567,898 26,931	61,405 ^ 40,145 4,667	5,689 ^ 5,052	37,326 18,972	21,693 336,828	-	2,183 - ^	-	-	-	-	-	-	189
12 Humbold 13 Imperial 14 Inyo* 15 Kern* 16 Kings* 17 Lake 18 Lassen* 19 Los Angele 20 Madera 21 Marin* 22 Maripose 23 Mendoci 24 Merced 25 Modoc* 26 Mono^ 27 Montere 28 Napa* 30 Orange* 31 Placer* 32 Plumas* 33 Riverside 34 Sacrament 35 San Benitt	* 159 99 122 297 63 35 * 6,584 173 88 * 28 0 124	\$ 2,610, \$ 671, \$ 62, \$ 1,943, \$ 235, \$ 147, \$ 62,830, \$ 442, \$ 903, \$ 189, \$ 460,	83 357,453 62 41,798 75 ^ 80 93,935 21 12,449 08 26,400 74 11,082,014 30 - 57 55,913 26 ^	131,158 1,833 ^ 51,571 11,586 39,846 11,567,898 26,931	40,145 4,667	^ ^ 5,052	37,326 18,972	336,828	^	^	-	-		-	-		
13 Imperial 14 Inyo* 15 Kern* 16 Kings* 17 Lake 18 Lassen* 19 Los Angele 20 Madera 21 Marin* 22 Maripose 23 Mendoci 24 Merced 25 Modoc' 26 Mono^ 27 Montere 28 Napa* 29 Nevada 30 Orange' 31 Placer* 32 Plumas* 33 Riverside 34 Sacrameni 35 San Benitt	99 99 12 12 297 63 35 5* 6,584 173 888 * 28 0 124 1566	\$ 671, \$ 62, \$ 1,943, \$ 235, \$ 147, \$ 62,830, \$ 442, \$ 903, \$ 189, \$ 460,	62 41,798 75 ^ 80 93,935 21 12,449 08 26,400 74 11,082,014 30 - 57 55,913 26 ^	1,833 ^ 51,571 11,586 39,846 11,567,898 26,931	40,145 4,667	^ ^ 5,052	18,972		-			Λ	Λ.		۸	-	_
14 inyo* 15 Kern* 16 Kings* 17 Lake 18 Lassen* 19 Los Angele 20 Madera 21 Marin* 22 Maripose 23 Mendoci 24 Merced 25 Modoc* 26 Mono^ 27 Montere 28 Napa* 29 Nevada' 30 Orange' 31 Placer* 32 Plumas* 33 Riverside 34 Sacrament 35 San Benitt	12 297 63 35 5* 6,584 173 88 * 28 0 124	\$ 62, \$ 1,943, \$ 235, \$ 147, \$ 62,830, \$ 442, \$ 903, \$ 189, \$ 460,	75	11,567,898 26,931	40,145 4,667 -	5,052	-	۸		_	-	-	-	-	_	-	-
16 Kings* 17 Lake 18 Lassen* 19 Los Angele 20 Madera 21 Marin* 22 Maripose 23 Mendoci 24 Merced 25 Modoc* 26 Mono^ 27 Montere 28 Napa* 29 Nevada 30 Orange* 31 Placer* 32 Plumas* 33 Riverside 34 Sacrament 35 San Benitt	63 35 5* 6,584 173 888 * 28 0 1244	\$ 235, \$ 147, \$ 62,830, \$ 442, \$ 903, \$ 189, \$ 460,	21 12,449 08 26,400 74 11,082,014 30 - 57 55,913 26 ^	11,586 39,846 11,567,898 26,931	4,667		43,043		-	-	-	-	-	-	-	-	
17 Lake 18 Lassen* 19 Los Angele 20 Madera 21 Marin* 22 Maripose 23 Mendoci 24 Merced 25 Modoc' 26 Mono^ 27 Montere 28 Napa* 29 Nevada' 30 Orange' 31 Placer* 32 Plumas* 33 Riverside 34 Sacrament 35 San Benitt	35 S* 6,584 173 88 * 28 0 124 156	\$ 147, \$ 62,830, \$ 442, \$ 903, \$ 189, \$ 460,	08 26,400 74 11,082,014 30 - 57 55,913 26 ^	39,846 11,567,898 26,931	-	۸	,015	439,043	114,540	501	=	=	-	-	=	=	-
18 Lassen* 19 Los Angele 20 Madera 21 Marin* 22 Maripose 23 Mendoci 24 Merced 25 Modoc* 26 Mono^ 27 Montere 28 Napa* 30 Orange* 31 Placer* 32 Plumas* 33 Riverside 34 Sacrament 35 San Benitt	s* 6,584 173 88 * 28 0 124	\$ 62,830, \$ 442, \$ 903, \$ 189, \$ 460,	74 11,082,014 30 - 57 55,913 26 ^	11,567,898 26,931	-		۸	30,022	^	-	-	-	-	-	-	-	-
19 Los Angele 20 Madera 21 Marin* 22 Maripose 23 Mendocit 24 Merced 25 Modoc* 26 Mono^ 27 Montere 28 Napa* 29 Nevada 30 Orange* 31 Placer* 32 Plumas* 33 Riverside 34 Sacrament 35 San Benitz	\$ 6,584 173 88 * 28 0 124	\$ 442, \$ 903, \$ 189, \$ 460,	30 - 57 55,913 26 ^	26,931	424	-	-	-	-	-	-	-	-	-	-	-	-
20 Madera 21 Marin* 22 Maripose 23 Mendoci 24 Merced 25 Modoc' 26 Mono^ 27 Montere 28 Napa* 29 Nevada 30 Orange' 31 Placer* 32 Plumas* 33 Riverside 34 Sacrament 35 San Benitz	* 173 88 * 28 0 124 156	\$ 442, \$ 903, \$ 189, \$ 460,	30 - 57 55,913 26 ^	26,931		79,600	456,917	6,620,026	799,106		7,374	10,116					
21         Marin*           22         Mariposa           23         Mendoci           24         Merced           25         Modoc*           26         Mono*           27         Montere           28         Napa*           29         Nevada*           30         Orange*           31         Pleas*           32         Plumas*           33         Riverside           34         Sacrament           35         San Benitt	* 28 0 124 156	\$ 903, \$ 189, \$ 460,	57 55,913 26 ^		63,531	/9,600 ^	3,615	116,705	799,106	-	7,374	10,116		-	-	-	
22 Mariposa 23 Mendocir 24 Merced 25 Modoc' 26 Mono^ 27 Montere 28 Napa* 29 Nevada' 30 Orange' 31 Placer* 32 Plumas* 33 Riverside 34 Sacrameni 35 San Beniti	* 28 10 124 156	\$ 189, \$ 460,	26 ^	89,091	20,495	۸	۸ ۵٫015	60,077	۸	۸	-	-	-	-	-	-	-
24 Merced 25 Modoc* 26 Mono^ 27 Montere 28 Napa* 29 Nevada* 30 Orange* 31 Placer* 32 Plumas* 33 Riverside 34 Sacrament 35 San Benitt	156			4,767	۸	۸	۸	31,389	-	-	-	-	-	-	-	-	-
25 Modoc* 26 Mono^ 27 Montere 28 Napa* 29 Nevada* 30 Orange* 31 Placer* 32 Plumas* 33 Riverside 34 Sacrament 35 San Benitz		4 750	08 82,828	125,389	-	=	-	-	-	-	-	=	-	-	-	-	-
26 Mono^ 27 Montere 28 Napa* 29 Nevada 30 Orange' 31 Placer* 32 Plumas* 33 Riverside 34 Sacrameni 35 San Benitz				51,475	20,345	۸	1,353	118,933	-	-	-	-	-	-	-	-	-
27 Montere 28 Napa* 29 Nevada' 30 Orange' 31 Placer* 32 Plumas* 33 Riverside 34 Sacrament 35 San Benitz	16	\$ 32,		-	۸	-	۸	8,937	-	-	-	-	-	-	-	-	-
28         Napa*           29         Nevada'           30         Orange'           31         Placer*           32         Plumas*           33         Riverside           34         Sacrament           35         San Benito	y 284	\$ 1,048,	20 137,706	281,732													
29         Nevada           30         Orange'           31         Placer*           32         Plumas*           33         Riverside           34         Sacramen'           35         San Benito	31			24,847	3,749	^	^	31,214	-	۸ -	-	-	-	-	-	-	-
30 Orange 31 Placer* 32 Plumas* 33 Riverside 34 Sacrament 35 San Benito				18,477	27,730	-	۸	72,691	-	-	-	-	-	-	-	-	-
32 Plumas* 33 Riverside 34 Sacrament 35 San Benito	1,382			560,659	183,957	36,043	103,229	1,068,214	190,870	326	-	-	-	۸	-	-	-
33 Riverside 34 Sacrament 35 San Benito	143	\$ 700,	58 106,715	75,687	6,937	=	٨	39,303	۸	-	-	=	-	-	-	-	-
34 Sacrament 35 San Benito																	ļ
35 San Benito				1,334,329	373,457	5,807	133,919	1,197,777	578,505	۸	-	۸	-	-	-	-	-
		\$ 3,346,	13 523,963	746,504	625,334	2,744	112,937	1,275,195	٨	-	-	-	-	-	-	-	-
		\$ 11,298,	05 2,413,194	2,069,327	268,590	18,567	126,603	2,894,790	1,095,971	157	۸	٨	_	۸	۸	_	٨
37 San Diego				1,866,725	23,717	3,495	99,852	616,182	244.134	810	82.530	۸	-	-	99	-	-
38 San Franci				276,876	-	-	-	-	-	-	-	-	-	-	-	-	-
39 San Joaqu				226,525	59,897	10,655	33,981	478,466	32,868	۸	-	۸	-	۸	-	-	٨
40 San Luis Obi		+		301,525	18,501	4,864	26,688	269,970	30,997	-	-	۸	-	-	-	-	۸
41 San Mate 42 Santa Barba				16,629 307.412	41,659 31.107	1,121 8.774	21,711 23,243	174,564	56,943	۸	۸	۸	۸	-	-	-	-
42 Santa Barba 43 Santa Clar				1,203,142	31,107	8,774	23,243	223,836		-	-			-	-	-	-
44 Santa Cru				38,262	^	-		۸		-	-		-	-	-	-	
45 Shasta*				67,904	35,469	۸	12,548	156,665	۸	-	-	-	-	-	-	-	-
46 Sierra**	-	\$	-	-	-	=	-	-	-	=	=	=	-	-	=	=	-
47 Siskiyou				8,568	1,466	^	۸	19,090	-	-	-	-	-	-	-	-	_
48 Solano*	193			139,728	21,899	۸	8,665	297,613	۸	۸	۸	۸	-	-	-	-	۸
49 Sonoma 50 Stanislau				104,577 87,307	32,316	12,502	8,304	294,884	- ^	-	-	^	-	-	=	-	-
50 Stanislau: 51 Sutter**		\$ 1,733,	195,592	87,307	32,316	12,502	8,304	294,884	,	-	-	,	-	-	-	-	
52 Tehama		\$ 11,	65 -	6,132	-	-	-	-	-	-	-	-		-	-	-	
53 Trinity*	17			-	۸	۸	٨	34,631	-	-	-	-	-	-	-	-	-
54 Tulare*	159	\$ 1,010,		73,437	56,304	2,656	13,272	193,161	۸	-	=	=	-	-	=	=	-
55 Tuolomn				3,597	^	^	۸	29,963	-	-	-	-	-	-	-	-	
56 Ventura	* 19			188,939	115,180	^	25,037	609,461	34,315	-	-	-	-	-	-	-	
57 Yolo* 58 Sutter/Yuk	* 19 * 319			27,522 35.477	5,949 16.154	^	2,325	70,964 34,383	۸	-	-	-	-	-	-	-	-
Statewide^^	.* 19 * 319 85		15 23,960,814		3,067,947	237,502	1,478,006	22,339,836	4,342,760	6,568	93,696	47,688		-	148	^	654

<sup>\*</sup> Counties currently submitting claims with the 'KTA' Demonstration Project Identifier.

<sup>\*\*</sup> Sierra - There is no data listed for Sierra County (Code 46) because Placer County (Code 31) acts as the MHP for both counties and submits service claims for Medi-Cal beneficiaries in both counties.

<sup>\*\*\*</sup> Sutter - There is no data listed for Sutter County (Code 51) because Sutter/Yuba is a combined MHP pursuant to the joint powers agreement between those two counties. All Medi-Cal specialty mental health services claims for Medi-Cal beneficiaries in both counties are submitted under Yuba County's code (Code 58).

<sup>^</sup> Data in the cells have been suppressed to protect patient privacy.

<sup>^^</sup> The Statewide totals shown reflect the actual Statewide totals and incorporates any County data that may have been suppressed.

#### Total Approved Amounts of SMHS Provided to Katie A. Subclass Members by County of Service

For Service Months January 2017 - December 2017 Report Run on 1/11/2018

#	County Name	Unique Katie A. Subclass Members	Total Approved Amount	IHBS	ICC	Case Management/ Brokerage	Crisis Intervention	Medication Support Services	Mental Health Services	Therapeutic Behavioral Services		Day Rehabilitation	Day Treatment Intensive	Adult Residential Treatment Services	Crisis Residential Treatment Services	Hospital Inpatient	Hospital Inpatient Admin	Psychiatric Health Facility
1	Alameda*	482	\$ 7,133,320	\$ 552,255	\$ 991,243	\$ 162,940	\$ 30,815	\$ 176,089	\$ 4,305,179	\$ 218,361	\$ 126,532	^	^	^	۸	۸	^	^
2	Alpine	-	\$ -	\$ -	\$ -	Ş -	\$ -	Ş -	Ş -	Ş -	Ş -	Ş -	\$ -	Ş -	\$ -	\$ -	\$ -	Ş -
3	Amador* Butte*	25	\$ 92,121	^ 207.004	\$ 29,493 \$ 108.452	^ 11.150	\$ -	^ 00.055	s 647.187	\$ - ^	۸ -	\$ -	\$ -	T	\$ - \$ -	т	\$ -	\$ - \$ -
5	Calaveras*	201 34	\$ 1,235,162 \$ 307,755	\$ 287,894 \$ 13,327	\$ 108,452	\$ 11,459 \$ 26,038	\$ 13,932	\$ 98,056	\$ 647,187	^	ć	\$ -	\$ -		\$ -	Y	\$ -	\$ -
6	Colusa*^	34	\$ 507,755	3 13,327	\$ 22,170	\$ 20,056		••	\$ 41,210		· -	, -		-	ş -	, -	, -	ş -
7	Contra Costa*	409	\$ 8,624,241	\$ 1,065,461	\$ 1,029,504	\$ 638.809	\$ 25,887	\$ 222,254	\$ 4,418,881	\$ 1,027,551	\$ 120,235	۸	۸	\$ -	\$ -	٨	\$ -	\$ -
8	Del Norte*	27	\$ 335,643	\$ 249,707	\$ 13,404	\$ 4.121	۸ کارگری	۸ ۸	\$ 54.031	\$ -	\$ -	Ś -	\$ -	Š -	\$ -	Ś -	Ś -	\$ -
9	El Dorado*	38	\$ 340,131	\$ 146,916	\$ 9,267	\$ 58,534	\$ -	۸	\$ 123,602	\$ -	\$ -	\$ -	\$ -	\$ -	\$ -	\$ -	\$ -	\$ -
10	Fresno*	513	\$ 3,995,728	۸	\$ 7,764	\$ 709,710	\$ 12,583	\$ 192,395	\$ 2,250,230	\$ 547,030	\$ 113,516	\$ -	۸	\$ -	\$ -	\$ -	\$ -	\$ 157,828
11	Glenn*	66	\$ 162,932	\$ 43,706	\$ 58,162	۸	\$ -	٨	\$ 56,563	\$ -	\$ -	\$ -	\$ -	\$ -	\$ -	\$ -	\$ -	\$ -
12	Humboldt*	159	\$ 2,610,283	\$ 888,357	\$ 291,164	\$ 135,187	\$ 21,814	\$ 155,366	\$ 921,899	۸	۸	\$ -	۸	۸	\$ -	٨	\$ -	۸
13	Imperial*	99	\$ 671,962	\$ 175,409	\$ 5,787	^	۸	\$ 148,150	\$ 339,583	\$ -	\$ -	\$ -	\$ -	\$ -	\$ -	\$ -	\$ -	\$ -
14	Inyo*	12	\$ 62,375	^ 242 == :	^	\$ -	^	Ş -	^	\$ -	\$ -	\$ -	Ş -	\$ -	Ş -	\$ -	\$ -	\$ -
15	Kern*	297	\$ 1,943,380	\$ 213,774	\$ 91,526	\$ 80,584 \$ 9.097	\$ 16,769	\$ 191,594	\$ 1,078,851	\$ 229,584	\$ 40,698	\$ -	\$ -	\$ -	\$ - \$ -	\$ -	\$ - \$ -	\$ -
16 17	Kings* Lake	63	\$ 235,521 \$ 147,908	\$ 29,254 \$ 64,429	\$ 20,333 \$ 83,479	\$ 9,097	ć	ć	\$ 76,418	ć	ė -	\$ -	è -	ė -	ė -	ė -	ė -	ė -
18	Lake Lassen*^	35	J 147,908	<del>3 04,429</del>	3 65,479	- پ	٠ -	٠ -		- د	, -			, -	· -	, -	-	· -
19	Los Angeles*	6,584	\$ 62.830.874	\$ 24,434,914	\$ 19,701,778	\$ 223,500	\$ 219,467	\$ 1.911.424	\$ 13,995,579	\$ 1,886,236	Ś -	\$ 142,387	\$ 315,588	Ś -	Ś -	Ś -	Ś -	\$ -
20	Madera*	173	\$ 442,930	\$ -	\$ 52,476	\$ 123,885	۸ کان	\$ 16,376	\$ 249,636	\$ -	\$ -	\$ -	\$ -	\$ -	\$ -	\$ -	\$ -	\$ -
21	Marin*	88	\$ 903,557	\$ 179,925	\$ 345,872	\$ 54,181	۸	^	\$ 286,540	^	^	\$ -	\$ -	\$ -	\$ -	\$ -	\$ -	\$ -
22	Mariposa*	28	\$ 189,826	٨	\$ 14,587	^	۸	٨	\$ 123,040	\$ -	\$ -	\$ -	\$ -	\$ -	\$ -	\$ -	\$ -	\$ -
23	Mendocino	124	\$ 460,908	\$ 193,738	\$ 267,170	\$ -	\$ -	\$ -	\$ -	\$ -	\$ -	\$ -	\$ -	\$ -	\$ -	\$ -	\$ -	\$ -
24	Merced*	156	\$ 756,124	\$ 246,397	\$ 100,738	\$ 40,027	۸	\$ 6,316			\$ -	7	\$ -	7	\$ -		\$ -	\$ -
25	Modoc*	16	\$ 32,233	\$ -	\$ -	۸	\$ -	۸	\$ 27,349	\$ -	\$ -	\$ -	\$ -	\$ -	\$ -	\$ -	\$ -	\$ -
26	Mono^							_		4	_			_			_	
27	Monterey	284	\$ 1,048,120 \$ 317,664	\$ 422,884	\$ 625,237 \$ 83,248	\$ 19.098	۰ ۸	\$ - ^	\$ 138.539	\$ -	\$ - ^	\$ -	\$ -	\$ -	\$ -	\$ -	\$ -	\$ - \$ -
28 29	Napa* Nevada*	31 42	\$ 317,664	\$ 44,202	\$ 83,248 \$ 37,136	\$ 19,098 \$ 56.422	ć	^	\$ 138,539 \$ 187,198	\$ -	ć	Ÿ	\$ - \$ -	\$ -	7	7	\$ - \$ -	\$ -
30	Orange*	1,382	\$ 6,872,485	\$ 955,090	\$ 1,124,722	\$ 457,609	\$ 186,933	\$ 461,915	\$ 3,194,688	\$ 445,298	\$ 35,234	\$ -	\$ -	\$ -	۰ ۸	\$ -	\$ -	\$ -
31	Placer*	143	\$ 700,258	\$ 342,451	\$ 219,995	\$ 11.093	\$ 180,933	۸ 401,913	\$ 99.293	γ 443,236	\$ 33,234	\$ -	\$ -	\$ -	\$ -	\$ -	\$ -	\$ -
32	Plumas*^	2.0	, , , , , , ,	7 012,102	7	+	7		+ 55/255		7	- <b>-</b>	•	· ·		•	•	T
33	Riverside*	2,337	\$ 9,020,052	\$ 2,154,028	\$ 2,054,591	\$ 871,531	\$ 19,107	\$ 694,964	\$ 2,200,048	\$ 994,978	۸	\$ -	۸	\$ -	\$ -	\$ -	\$ -	\$ -
34	Sacramento*	618	\$ 3,346,313	\$ 594,930	\$ 628,026	\$ 485,877	\$ 6,530	\$ 245,773	\$ 1,348,490	۸	\$ -	\$ -	\$ -	\$ -	\$ -	\$ -	\$ -	\$ -
35	San Benito*^																	
36	San Bernardino*	1,563	\$ 11,298,705	\$ 2,807,395	\$ 1,909,865	\$ 480,456	\$ 61,008	\$ 445,750	\$ 3,799,751		\$ 6,495	۸	۸	\$ -	۸	٨	\$ -	۸
37	San Diego*	1,543	\$ 10,378,679	\$ 1,733,614	\$ 3,793,621	\$ 42,570	\$ 14,648	\$ 475,148	\$ 1,531,992	\$ 553,150	\$ 78,818	\$ 1,919,950	^	\$ -	\$ -	\$ 149,622	\$ -	\$ -
38	San Francisco	204	\$ 7,891,695	\$ 6,307,090	\$ 1,584,605	\$ -	\$ -	\$ -	\$ -	\$ -	\$ -	\$ -	\$ -	\$ -	\$ -	\$ -	\$ -	\$ -
39 40	San Joaquin* San Luis Obispo*	584 313	\$ 2,387,307 \$ 4,077,342	\$ 271,376 \$ 2,124,269	\$ 420,763 \$ 808,240	\$ 114,848 \$ 67,934	\$ 29,225 \$ 11,501	\$ 175,030 \$ 126,248	\$ 1,181,768 \$ 815,227		ć	\$ -	^	\$ -	ć	\$ -	\$ -	^
41	San Luis Obispo* San Mateo*	102	\$ 4,077,342 \$ 1,919,395	\$ 2,124,269	\$ 808,240	\$ 67,934 \$ 118,288	\$ 11,501	\$ 126,248 \$ 167,426	\$ 815,227 \$ 618.938	\$ 71,387	Λ -	۸ -	^	Δ .	\$ -	\$ -	\$ -	Ġ.
42	Santa Barbara*	325	\$ 2.814.357	\$ 1.257.331	\$ 626.876	\$ 74.847	\$ 32.875	\$ 150.274	\$ 557.933	۸ ۱01,048	Ś -	\$ -	۸	s -	۸	т	\$ -	Š -
43	Santa Clara*	816	\$ 7,731,165	\$ 4,874,919	\$ 2,856,246	\$ -	\$ -	\$ -	\$ -	\$ -	\$ -	\$ -	\$ -	\$ -	\$ -	\$ -	\$ -	\$ -
44	Santa Cruz*	73	\$ 750,789	\$ 607,205	\$ 143,584	۸	\$ -	\$ -	٨	\$ -	\$ -	\$ -	\$ -	\$ -	\$ -	\$ -	\$ -	\$ -
45	Shasta*	74	\$ 756,114	\$ 53,054	\$ 192,918	\$ 80,823	^	\$ 37,077	\$ 311,473	۸	\$ -	T	\$ -		\$ -		\$ -	\$ -
46	Sierra**	-	\$ -	\$ -	\$ -	\$ -	\$ -	\$ -	\$ -	\$ -	\$ -						\$ -	\$ -
47	Siskiyou*	49	\$ 131,576	\$ 30,071	\$ 23,309	\$ 3,943	۸	^	\$ 70,245		\$ -	\$ -	\$ -	т	\$ -		\$ -	\$ -
48	Solano*	193	\$ 2,265,200	\$ 391,430	\$ 427,638	\$ 60,287	۸	\$ 71,065	\$ 1,116,437	۸	^	۸	۸		\$ -		\$ -	۸
49	Sonoma Stanislaus*	176 182	\$ 674,585 \$ 1.733.622	\$ 437,290 \$ 474,463	\$ 237,295 \$ 180.687	\$ - \$ 83.303	\$ - \$ 42.588	\$ - \$ 47.429	\$ - \$ 803.587	\$ -	\$ -	\$ - \$ -	\$ -	\$ -	\$ - \$ -		\$ -	\$ -
50 51	Stanislaus* Sutter***	182	\$ 1,733,622 ¢	\$ 4/4,463 c	\$ 180,687 ¢	\$ 85,303 c	\$ 42,588 ¢	\$ 47,429 ¢	\$ 803,587 c	ć	ė -	ė -	ć	ė -	ė -	ė -	ė -	ć
52	Tehama	44	\$ 11,465	ς -	\$ 11,465	ς -	ς -	ς -	ς -	ς -	ς -	ς -	\$ -	ς -	\$ - \$ -	ς -	\$ -	ς -
53	Trinity*	17	\$ 97,905	\$ -	\$ -	۸ -	۸ -	۰ ۸	\$ 90,711	\$ -	\$ -	\$ -	\$ -	\$ -	\$ -	7	\$ -	\$ -
54	Tulare*	159	\$ 1,010,771	\$ 182,636	\$ 145,549	\$ 112,571	\$ 9,990	\$ 62,315	\$ 496,014	^	\$ -				\$ -	т	\$ -	\$ -
55	Tuolomne*	19	\$ 175,287	\$ 60,851	\$ 8,595	^	^	۸	\$ 90,115	\$ -	\$ -	•	\$ -		\$ -		\$ -	\$ -
56	Ventura*	319	\$ 3,343,316	\$ 839,659	\$ 354,317	\$ 239,568	۸	\$ 143,042		\$ 82,896	\$ -	\$ -	\$ -	\$ -	\$ -	\$ -	\$ -	\$ -
57	Yolo*	85	\$ 425,978	\$ 168,578	\$ 45,848	\$ 11,918	۸	\$ 9,795	\$ 187,030	۸	\$ -	\$ -	\$ -	\$ -	\$ -	\$ -	\$ -	\$ -
58	Sutter/Yuba*	47	\$ 370,773	۸	\$ 108,729	\$ 52,827	\$ -	۸	\$ 141,613	\$ -	\$ -	\$ -	\$ -	\$ -	\$ -	\$ -	\$ -	\$ -
	Statewide^^	21,383	\$ 175,436,215	\$ 56,236,257	\$ 41,981,478	\$ 5,755,078	\$ 880,809	\$ 6,587,750	\$ 50,033,464	\$ 8,348,108	\$ 599,730	\$ 2,146,807	\$ 1,745,830	۸	۸	\$ 229,067	۸	\$ 601,457

<sup>\*</sup> Counties currently submitting claims with the 'KTA' Demonstration Project Identifier.

<sup>\*\*</sup> Sierra - There is no data listed for Sierra County (Code 46) because Placer County (Code 31) acts as the MHP for both counties and submits service claims for Medi-Cal beneficiaries in both counties.

<sup>\*\*\*</sup> Sutter - There is no data listed for Sutter County (Code 51) because Sutter/Yuba is a combined MHP pursuant to the joint powers agreement between those two counties. All Medi-Cal specialty mental health services claims for Medi-Cal beneficiaries in both counties are submitted under Yuba County's code (Code 58).

<sup>^</sup> Data in the cells have been suppressed to protect patient privacy.

<sup>^^</sup> The Statewide totals shown reflect the actual Statewide totals and incorporates any County data that may have been suppressed.

#### Unique Katie A. Subclass Member Count by Type of SMHS Provided by County of Service

For Service Months January 2017 - December 2017 Report Run on 1/11/2018

1	#	County Name	Unique Katie A. Subclass Members	Total Approved Amount	IHBS Subclass Member Count	ICC Subclass Member Count	Case Management/ Brokerage Subclass Member Count	Subclass Member Count	Medication Support Services Subclass Member Count	Mental Health Services Subclass Member Count	Therapeutic Behavioral Services Subclass Member Count	Crisis Stabilization Subclass Member Count	Day Rehabilitation Subclass Member Count	Day Treatment Intensive Subclass Member Count	Adult Residential Treatment Services Subclass Member Count	Crisis Residential Treatment Services Subclass Member Count	Hospital Inpatient Subclass Member Count	Hospital Inpatient Admin Subclass Member Count	Psychiatric Health Facility Subclass Member Count
1		Alameda*	482	\$ 7,133,320	115	247	163	17	97	319	24	30	۸	۸	۸	۸	۸	۸	۸
A				\$ -			-	-	-		-	-	-	-	-	-	-	-	-
Company   1											-		-	-	-	-	-	-	-
Collection   Col												۸	-	-	-	-	-	-	-
7   Control Control   20   \$   4,074   \$   \$   \$   \$   \$   \$   \$   \$   \$			34	\$ 307,755	13	26	26	۸	۸	27	۸	-	-	۸	-	-	-	-	-
1																			
Columbia   Columbia												35	۸	^	-	-	۸	-	-
10								٨				-	-	-	-	-	-		-
11					25			- 17					-	-	-	-	-	-	- 47
12 tembers   192   1 1828   1 1828   1					71								-				-		17
1													-	_		-	Α	-	^
14													-						
10					۸	۸ 15	_		- 70	۸	-	-		-	-		-		-
15   Cong*					124	196	125	18	126	245	61	16	-	-	-		-		-
17												-	-	-	-	-	-	-	-
23   Laster   1							-	-	-	-	-	-	-	-	-	-			
19				,															
Meter			6,584	\$ 62,830,874	4,584	4,536	588	263	1,549	3,749	144	-	27	24	-	-	-	-	-
22   Margona*   23   5   1892.86   77   15   5	20	Madera*	173	\$ 442,930	-	30	107	٨	16	161	-	-	-	-	-	-	-	-	-
24   Mereston   124   \$   460,08   77   115		Marin*		\$ 903,557	39	70	32					۸	-	-	-	-	-	-	-
25	22	Mariposa*	28	\$ 189,826	۸	19	۸	۸	۸	24	=	-	-	=	-	-	-	-	-
25   Montes   16   S   32,288		Mendocino	124	\$ 460,908		115		-	-		-	-	-	-	-	-	-	-	-
20   Monch					44	62		۸				-	-	-	-	-	-	-	-
22			16	\$ 32,233	-	-	۸	-	۸	16	-	-	-	-	-	-	-	-	-
28   Nogs*   31   S   317,664   A   15   32   A   A   37																			
29 Neveds* 42 \$ 333,973 24 \$ 33 39 .							-	-	-		-	-	-	-	-	-	-	-	-
30   Crange*   1,382   5,877,488   512   888   411   111   270   799   73   17								۸					-	-	-	-	-	-	-
Second Column   Second Colum								-					-	-	-	-	-	-	-
32   Plumis**								111	2/0			1/	-	-	-	٨	-	-	-
38   Servade*   2337   5   9,00,0052   729   1,654   472   26   5.27   1,302   108   A			143	\$ /00,258	80	131	12	-	Λ	38	, A	-	-	-	-	-	-	-	-
34 Secremento* 618 \$ 3,346,333			2 227	¢ 0.020.0E2	720	1 654	472	26	F27	1 262	100	۸		Δ.					
San Bento   San													-		-	-	-	-	-
\$ San Bernardino* \$ 1,568 \$ 11,288,05 \$ 662 \$ 1,300 \$ 319 \$ 55 \$ 366 \$ 994 \$ 196 \$ 13 \$ ^			010	\$ 5,540,515	230	494	550	21	191	3/4		-	-	-	-	-	-		-
37 San Diego" 1,543 \$ 10,378,679 555 1,337 121 34 330 572 74 39 165			1 562	¢ 11 209 705	642	1 200	210	55	266	004	106	12	۸	۸	_	۸	۸		۸
38 San Francisco 204 \$ 7,891,695 188 189															-	_	14	-	_
39 San Josquin* 584 \$ 2,387,307 164 410 199 30 109 321 166 ^ ^ ^ ^ ^ ^							-	-	-		-	-	-	-		-	-	-	-
41 San Mateo* 102 \$ 1,919,395 31 39 74 112 50 88 144 ^							199	30	109	321	16	۸	-	۸	-	۸	_	_	۸
41 San Mateo* 102 \$ 1919,395 31 39 74 12 50 88 14 ^ ^ ^ ^ ^ ^ ^ ^												-	-	۸	-	-	-	-	۸
43 Santa Clar* 816 \$ 7,731,165 680 809												۸	۸	۸	۸	-	-	-	-
44       Santa Cruz*       73       \$ 750,788       70       52       ^       -       -       ^       - <td></td> <td>Santa Barbara*</td> <td></td> <td>\$ 2,814,357</td> <td></td> <td>261</td> <td>95</td> <td>20</td> <td>54</td> <td>121</td> <td>۸</td> <td>-</td> <td>-</td> <td>۸</td> <td>-</td> <td>۸</td> <td>-</td> <td>-</td> <td>-</td>		Santa Barbara*		\$ 2,814,357		261	95	20	54	121	۸	-	-	۸	-	۸	-	-	-
45 Shasta* 74 \$ 756,114 17 53 56 ^				\$ 7,731,165			-	-	-	-	-		-	-	-	-	-	-	-
46 Sierra**								-		۸	-	-	-	-	-	-	-	-	-
47 Siskiyou* 49 \$ 131,576 29 27 17 ^			74	\$ 756,114	17	53	56	۸	34	62	۸	-	-	-	-	-	-	-	-
48				\$ -		-	-	-	-		-	-	-	-	-	-	-	-	-
49 Sonoma 176 \$ 674,585 129 167									۸			-	-	-	-	-	-	-	-
50 Stanislaus* 182 \$ 1,733,622 82 99 83 19 70 165 ^ ^ ^ - ^								۸			۸	۸	۸	۸	-	-	-	-	۸
51       Sutter***       - \$								-			-			-			-		-
52 Tehama 44 \$ 11,465			182	\$ 1,733,622	82	99	83	19	70	165	۸		-	^	-	-	-	-	^
53 Trinity* 17 \$ 97,905			-	\$ -	-	-	-	-	-	-	-	-	-	-	-	-	-	-	-
54     Tulare*     159     \$ 1,010,771     47     135     105     12     38     131     ^     -					-			-	-	-	-	-	-	-	-	-	-	<u> </u>	-
55 Tuolomne* 19 \$ 175,287 12 12 12 ^ ^ ^ ^ ^ 175,287 12 12 12 ^												-	-	-	-	-	-	-	-
56 Ventura* 319 \$ 3,343,316 109 225 189 ^ 89 233 14 57 Yolo* 85 \$ 425,978 53 53 34 ^ 18 63 ^				1 7 7								-	-	-	-		-		-
57 Yolo* 85 \$ 425,978 53 53 34 ^ 18 63 ^ 58 Sutter/Yuba* 47 \$ 370,773 ^ 40 12 - ^ 14												-	-	-	-	-	-	-	-
58 Sutter/Yuba* 47 \$ 370,773 ^ 40 112 - ^ 114												-	-	-	-	-	-	-	-
					۸ 53												-		
Statewide^^ 21,383 \$ 175,436,215 10,414 15,259 4,731 786 4,623 11,788 955 244 205 68 ^ ^ 26 ^					10 414			796				244		60	^	^	26	^	29

<sup>\*</sup> Counties currently submitting claims with the 'KTA' Demonstration Project Identifier.

<sup>\*\*</sup> Sierra - There is no data listed for Sierra County (Code 46) because Placer County (Code 31) acts as the MHP for both counties and submits service claims for Medi-Cal beneficiaries in both counties.

<sup>\*\*\*</sup> Sutter - There is no data listed for Sutter County (Code 51) because Sutter/Yuba is a combined MHP pursuant to the joint powers agreement between those two counties. All Medi-Cal specialty mental health services claims for Medi-Cal beneficiaries in both counties are submitted under Yuba County's code (Code 58).

<sup>^</sup> Data in the cells have been suppressed to protect patient privacy.

<sup>^^</sup> The Statewide totals shown reflect the actual Statewide totals and incorporates any County data that may have been suppressed.

# **Katie A. Services Report Technical Definitions**

#### **Data Source:**

Short Doyle Medi-Cal II (SD2), Copy of Production Database

### Methodology:

- 1. The SD2 Copy of Production Database is queried for Payer Claim Control Numbers (ID numbers that are unique to each service line) found with a Demonstration Project Identifier (DPI) value set to "KTA" and/or claimed with Intensive Care Coordination (T1017, HK) or Intensive Home Based Services (H2015, HK) services
- 2. The query filters out voided, replaced, and denied claims

### Query Methodology:

- 1. This report defines the subclass as the total number of youth linked to claims with a DPI of "KTA" or claims billed with either Intensive Care Coordination or Intensive Home Based Services that were adjudicated and approved through the SDMC claiming system
- 2. Not all counties have implemented the "KTA" claim indicator so their claims may be under reported for services other than ICC and IHBS
- **3.** While this report provides information on a county by county basis, it does not provide information regarding the factors that lead to possible differences among counties in their implementation of ICC and IHBS and provision of other Specialty Mental Health Services (SMHS) to subclass members
- **4.** Claims were being denied due to use of a secondary modifier with ICC and IHBS claims. A SDMC system change was implemented on 5/30/14 to correct this and Counties are in the process of submitting replacement claims
- · These service modifiers indicated Telephone or Community
- · The claiming policy has been updated as follows:
- "ICC and IHBS should be provided in the community and may be provided via telehealth and telephone in instances consistent with TCM and Mental Health Services. Activities unique to ICC and IHBS, such as the Children and Family Team, should be performed face to face as often as possible to address the needs of the child and achieve the level of intensity that these services require."
- **5.** Claim lag: In the Short Doyle Medi-Cal II data system, there is typically claim lag between claim approval and the month of service, so the more recent month totals are typically less than older service month totals