# Katie A. Specialty Mental Health Services Report - 12 Month Rolling Report run on 4/27/2017

#### Overview

The Katie A. v Bonta lawsuit Settlement Agreement – in place since December 2011 - outlines a series of actions that are intended to transform the way children and youth who are in foster care or who are at imminent risk of foster care placement receive access to mental health services consistent with a Core Practice Model (CPM) that creates a coherent and all-inclusive approach to service planning and delivery. The Settlement Agreement also specifies that children and youth who meet subclass criteria (as defined in the Settlement Agreement) are eligible to receive Intensive Care Coordination (ICC), Intensive Home Based Services (IHBS), and Therapeutic Foster Care (TFC) (once approved as a Medi-Cal service). County MHPs are required to provide ICC and IHBS services to subclass members. MHPs provide ICC and IHBS and claim federal reimbursement through the Short-Doyle/Medi-Cal (SDMC) claiming system.

The Department of Health Care Services' (DHCS) Mental Health Services Division (MHSD) Information Notice 13-11 instructed counties of the Short-Doyle/Medi-Cal (SDMC) system changes required to support the implementation of ICC and IHBS which included submitting claims with a Demonstration Project Identifier (DPI) of "KTA" and procedure codes (T1017, HK) for Intensive Care Coordination and (H2015, HK) for Intensive Home Based Services.

### **Purpose of Report**

This report displays metrics associated with approved claims for services provided to the Katie A. subclass members. It will be updated monthly and posted during the second week of every month beginning in March 2014.

Some important objectives of the Katie A. Settlement Agreement are to collect existing data specific to the subclass in order to evaluate utilization and timely access to appropriate care and to post data that is useful to counties, stakeholders, and State departments in addressing the needs of subclass members. This report is one of many activities the State has undergone in order to achieve these objectives. Subject to some important limitations, this report provides information regarding the number of subclass members and their service utilization. It also includes service utilization by county and this assists in gauging counties' progress implementing ICC and IHBS.

While this report provides valuable information, it is important to note that there are factors, such as claim lag of up to 12 months, which must be considered. In addition, while this report provides information on a county by county basis, it does not provide information regarding the factors that lead to possible differences among counties in their implementation of ICC and IHBS and provision of other Specialty Mental Health Services (SMHS) to subclass members.

### **Report Highlights**

- ▶ The number of subclass members for this reporting period is 17,221 (statewide).
- ► Total approved amount to date is \$150,587,448 (statewide).
- ▶ The total amount of ICC minutes provided to subclass members to date is 18,937,803 (statewide).
- ▶ The total amount of IHBS minutes provided to subclass members to date is 20,663,616 (statewide).
- ▶ The number of subclass members that have received ICC to date is 12,285 (statewide).
- ▶ The number of subclass members that have received IHBS to date is 8,950 (statewide).
- ▶ The total number of counties with approved claims for ICC and/or IHBS is 51.
- ▶ The total number of counties using the KTA Demonstration Project Identifier is 49.

# Katie A. Specialty Mental Health Services Report - 12 Month Rolling Report run on 4/27/2017

### **Definitions**

- Approved Service Claims: The total number of approved service lines adjudicated through the SDMC claiming system regardless of minutes or duplicate subclass member counts.
- Total Amount of Approved Katie A Services: The sum of all total approved amounts by the SDMC claiming system for claims with a DPI of "KTA" or claims billed with either Intensive Care Coordination or Intensive Home Based Services.
- Approved ICC & IHBS Minutes\*: The total number of approved Intensive Care Coordination and Intensive Home Based Services minutes adjudicated through the SDMC claiming system.
- **Unduplicated Katie A. Subclass Members:** The total number of unique Katie A subclass members linked to claims adjudicated and approved through the SDMC claiming system in a particular month (bar graph charts) or for previous 12 months (county table).
- **SMHS Provided to Katie A. Subclass Members:** Any Specialty Mental Health Services adjudicated and approved through the SDMC claiming system with the "KTA" DPI or billed with either Intensive Care Coordination or Intensive Home Based Services.
- \* Please see Page 72 of the MHSD Medi-Cal Billing Manual for more information on SMHS procedures.

### Notes Updated: August 18, 2014

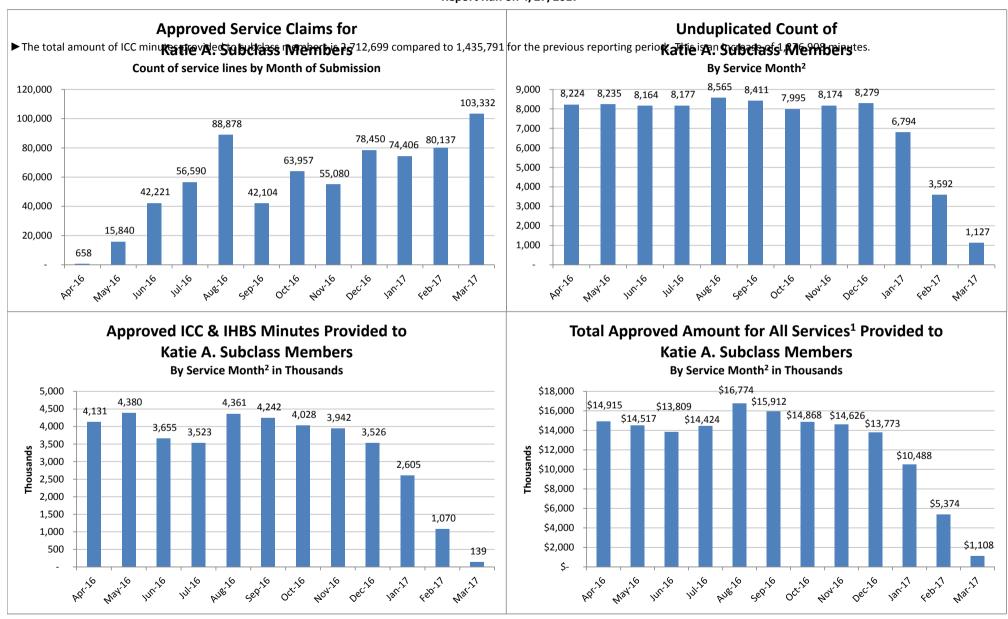
- 1) Claims were being denied due to use of a secondary modifier with ICC and IHBS claims. These service modifiers indicated Telephone or Community. The claiming policy has been updated as follows: ICC and IHBS should be provided in the community and may be provided via telehealth and telephone in instances consistent with TCM and Mental Health Services. Activities unique to ICC and IHBS, such as the Children and Family Team, should be performed face to face as often as possible to address the needs of the child and achieve the level of intensity that these services require. A SDMC system change was implemented on 5/30/14 to correct this and Counties are in the process of submitting replacement claims.
- 2) There is typically claim lag between claim approval and the month of service, so the more recent month totals are typically less than older service month totals.
- 3) Not all counties have implemented the "KTA" claim indicator so their claims may be under reported for services other than ICC and IHBS.
- 4) County Table (pages 9 11) data elements have been suppressed or combined in county regions to protect client privacy. The OOC County Tables (formerly pages 12 14) have been removed to protect client privacy.

Please contact Medi-Cal County Claims Customer Service (MedCCC) at MedCCC@dhcs.ca.gov or 916-650-6525 for any questions regarding this report.

## SMHS Provided to Katie A. Subclass Members by Month

Procedure Codes H2015 (IHBS)/T1017 (ICC), Modifier HK; And Claims Submitted with DPI Element "KTA"

Report Run on 4/27/2017

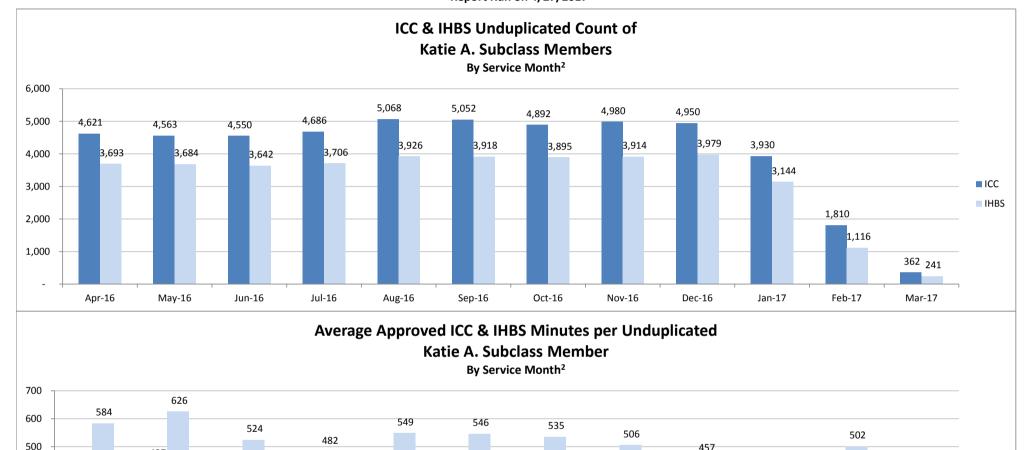


<sup>&</sup>lt;sup>1</sup> All services are defined as any services billed on a claim with a "KTA" Demonstration Project Identifier or ICC, IHBS services.

<sup>&</sup>lt;sup>2</sup>Recent service months are affected by claim lag and, in general, do not represent the entire amount of services performed at the time this report is run. Please see the "Notes Updated" section on page 2 of this report for more information on claim lag or systemic issues that may be currently affecting claiming.

## SMHS Provided to Katie A. Subclass Members by Month

Procedure Codes H2015 (IHBS)/T1017 (ICC), Modifier HK; And Claims Submitted with DPI Element "KTA" Report Run on 4/27/2017



359

Jul-16

423

Aug-16

401

Sep-16

437

May-16

367

Jun-16

409

Apr-16

400

300

200

100

382

Oct-16

374

Nov-16

457

333

Dec-16

426

265

Feb-17

311

Jan-17

■ ICC

IHBS

254

195

Mar-17

<sup>&</sup>lt;sup>1</sup>All services are defined as any services billed on a claim with a "KTA" Demonstration Project Identifier or ICC, IHBS services.

<sup>&</sup>lt;sup>2</sup> Recent service months are affected by claim lag and, in general, do not represent the entire amount of services performed at the time this report is run. Please see the "Notes Updated" section on page 2 of this report for more information on claim lag or systemic issues that may be currently affecting claiming.

# SMHS Provided to Katie A. Subclass Members by Month

Procedure Codes H2015 (IHBS)/T1017 (ICC), Modifier HK; And Claims Submitted with DPI Element "KTA"

Report Run on 4/27/2017

# Supplemental Accessibility Tables

Table Name: Approved Service Claims for Katie A. Subclass Members, Count of service lines by Month of Submission

Apr-16	May-16	Jun-16	Jul-16	Aug-16	Sep-16	Oct-16	Nov-16	Dec-16	Jan-17	Feb-17	Mar-17
658	15,840	42,221	56,590	88,878	42,104	63,957	55,080	78,450	74,406	80,137	103,332

**Table Name:** Unduplicated Count of Katie A. Subclass Members, By Service Month<sup>2</sup>

Apr-16	May-16	Jun-16	Jul-16	Aug-16	Sep-16	Oct-16	Nov-16	Dec-16	Jan-17	Feb-17	Mar-17
8,224	8,235	8,164	8,177	8,565	8,411	7,995	8,174	8,279	6,794	3,592	1,127

Table Name: Approved ICC & IHBS Minutes Provided to Katie A. Subclass Members, By Service Month<sup>2</sup>

Apr-16	May-16	Jun-16	Jul-16	Aug-16	Sep-16	Oct-16	Nov-16	Dec-16	Jan-17	Feb-17	Mar-17
4,131,001	4,379,523	3,655,395	3,522,571	4,360,744	4,242,108	4,027,904	3,942,037	3,525,755	2,605,453	1,070,418	138,511

Table Name: Total Approved Amount for All Services<sup>1</sup> Provided to Katie A. Subclass Members, By Service Month<sup>2</sup>

Apr-16	May-16	Jun-16	Jul-16	Aug-16	Sep-16	Oct-16	Nov-16	Dec-16	Jan-17	Feb-17	Mar-17
\$ 14,915,343	\$ 14,516,970	\$ 13,808,655	\$ 14,423,616	\$ 16,774,220	\$ 15,912,379	\$ 14,867,907	\$ 14,626,170	\$ 13,772,517	\$ 10,488,038	\$ 5,373,501	\$ 1,108,133

Table Name: ICC & IHBS Unduplicated Count of Katie A. Subclass Members, By Service Month<sup>2</sup>

	Apr-16	May-16	Jun-16	Jul-16	Aug-16	Sep-16	Oct-16	Nov-16	Dec-16	Jan-17	Feb-17	Mar-17
ICC	4,621	4,563	4,550	4,686	5,068	5,052	4,892	4,980	4,950	3,930	1,810	362
IHBS	3,693	3,684	3,642	3,706	3,926	3,918	3,895	3,914	3,979	3,144	1,116	241

Table Name: Average Approved ICC & IHBS Minutes per Unduplicated Katie A. Subclass Member, By Service Month<sup>2</sup>

	Apr-16	May-16	Jun-16	Jul-16	Aug-16	Sep-16	Oct-16	Nov-16	Dec-16	Jan-17	Feb-17	Mar-17
ICC	409	437	367	359	423	401	382	374	333	311	265	195
IHBS	584	626	524	482	549	546	535	506	457	426	502	254

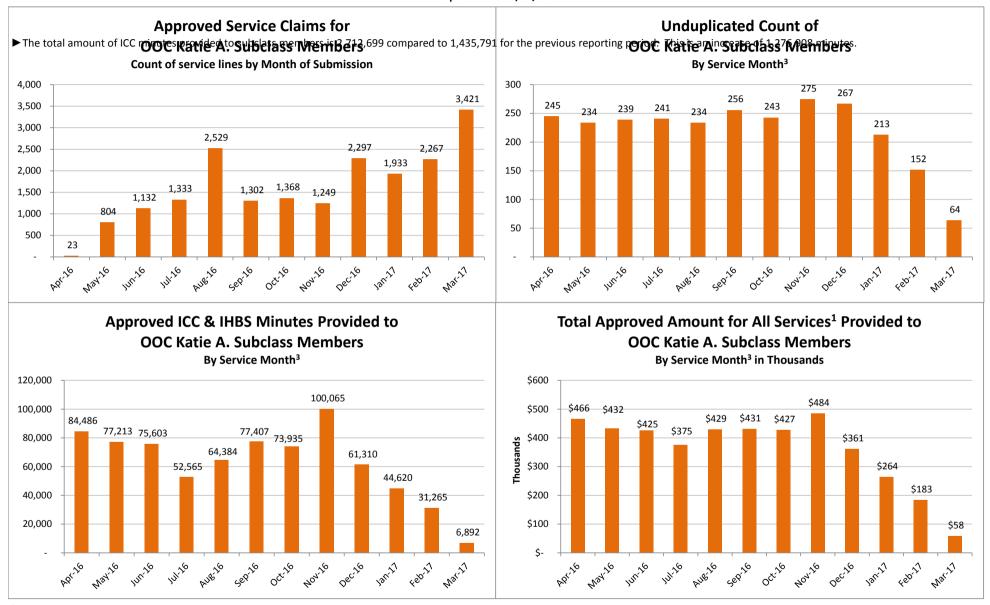
<sup>&</sup>lt;sup>1</sup> All services are defined as any services billed on a claim with a "KTA" Demonstration Project Identifier or ICC, IHBS services.

<sup>&</sup>lt;sup>2</sup> Recent service months are affected by claim lag and, in general, do not represent the entire amount of services performed at the time this report is run. Please see the "Notes Updated" section on page 2 of this report for more information on claim lag or systemic issues that may be currently affecting claiming.

# SMHS Provided to Katie A. Subclass Members Treated Out of County (OOC)<sup>1</sup> by Month

Procedure Codes H2015 (IHBS)/T1017 (ICC), Modifier HK; And
Claims Submitted with DPI Element "KTA"

Report Run on 4/27/2017



<sup>&</sup>lt;sup>1</sup>Out of County (OOC) is defined as a claim submitted for a Katie A. Subclass Member where the Medi-Cal county of responsibility differs from the county of service.

<sup>&</sup>lt;sup>2</sup> All Services is defined as any services billed on a claim with a "KTA" Demonstration Project Identifier or ICC, IHBS services.

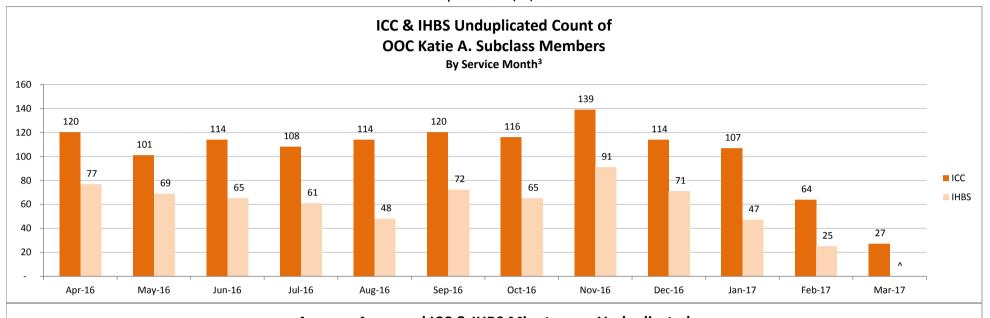
<sup>&</sup>lt;sup>3</sup> Recent service months are affected by claim lag and, in general, do not represent the entire amount of services performed at the time this report is run. Please see the "Notes Updated" section on page 2 of this report for more information on claim lag or systemic issues that may be currently affecting claiming.

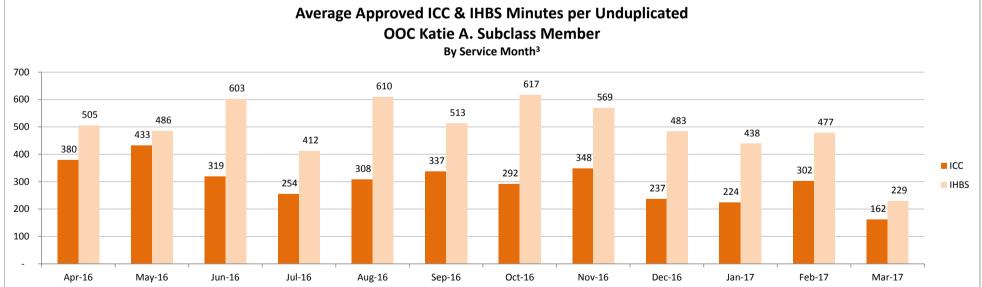
<sup>^</sup> Data has been suppressed to protect patient privacy.

# SMHS Provided to Katie A. Subclass Members Treated Out of County (OOC)<sup>1</sup> by Month

Procedure Codes H2015 (IHBS)/T1017 (ICC), Modifier HK; And Claims Submitted with DPI Element "KTA"

Report Run on 4/27/2017





<sup>&</sup>lt;sup>1</sup>Out of County (OOC) is defined as a claim submitted for a Katie A. Subclass Member where the Medi-Cal county of responsibility differs from the county of service.

<sup>&</sup>lt;sup>2</sup> All Services is defined as any services billed on a claim with a "KTA" Demonstration Project Identifier or ICC, IHBS services.

<sup>&</sup>lt;sup>3</sup> Recent service months are affected by claim lag and, in general, do not represent the entire amount of services performed at the time this report is run. Please see the "Notes Updated" section on page 2 of this report for more information on claim lag or systemic issues that may be currently affecting claiming.

<sup>^</sup> Data has been suppressed to protect patient privacy.

# SMHS Provided to Katie A. Subclass Members Treated Out of County (OOC) by Month

Procedure Codes H2015 (IHBS)/T1017 (ICC), Modifier HK; And
Claims Submitted with DPI Element "KTA"

Report Run on 4/27/2017

# Supplemental Accessibility Tables

Table Name: Approved Service Claims for OOC Katie A. Subclass Members, Count of service lines by Month of Submission

Apr-16	May-16	Jun-16	Jul-16	Aug-16	Sep-16	Oct-16	Nov-16	Dec-16	Jan-17	Feb-17	Mar-17
23	804	1,132	1,333	2,529	1,302	1,368	1,249	2,297	1,933	2,267	3,421

Table Name: Unduplicated Count of OOC Katie A. Subclass Members, By Service Month<sup>3</sup>

Apr-16	May-16	Jun-16	Jul-16	Aug-16	Sep-16	Oct-16	Nov-16	Dec-16	Jan-17	Feb-17	Mar-17
245	234	239	241	234	256	243	275	267	213	152	64

Table Name: Approved ICC & IHBS Minutes Provided to OOC Katie A. Subclass Members, By Service Month<sup>3</sup>

Apr-16	May-16	Jun-16	Jul-16	Aug-16	Sep-16	Oct-16	Nov-16	Dec-16	Jan-17	Feb-17	Mar-17
84,486	77,213	75,603	52,565	64,384	77,407	73,935	100,065	61,310	44,620	31,265	6,892

Table Name: Total Approved Amount for All Services<sup>2</sup> Provided to OOC Katie A. Subclass Members, By Service Month<sup>3</sup>

P	pr-16		May-	16	Jun-	16	Jul-1	.6	Aug-	16	Sep-	16	Oct	-16	Nov-	-16	Dec-	16	Jan-1	L7	Feb-1	L7	Mar-1	.7
	466,2	72	\$	432,315	\$	424,942	\$	375,217	\$	428,721	\$	431,228	\$	427,240	\$	484,475	\$	360,691	\$	263,787	\$	183,008	\$	57,898

Table Name: ICC & IHBS Unduplicated Count of OOC Katie A. Subclass Members, By Service Month<sup>3</sup>

	Apr-16	May-16	Jun-16	Jul-16	Aug-16	Sep-16	Oct-16	Nov-16	Dec-16	Jan-17	Feb-17	Mar-17
ICC	120	101	114	108	114	120	116	139	114	107	64	27
IHBS	77	69	65	61	48	72	65	91	71	47	25	٨

Table Name: Average Approved ICC & IHBS Minutes per Unduplicated OOC Katie A. Subclass Member, By Service Month<sup>3</sup>

	Apr-16	May-16	Jun-16	Jul-16	Aug-16	Sep-16	Oct-16	Nov-16	Dec-16	Jan-17	Feb-17	Mar-17
ICC	380	433	319	254	308	337	292	348	237	224	302	162
IHBS	505	486	603	412	610	513	617	569	483	438	477	229

<sup>1</sup> Out of County (OOC) is defined as a claim submitted for a Katie A. Subclass Member where the Medi-Cal county of responsibility differs from the county of service.

<sup>&</sup>lt;sup>2</sup> All Services is defined as any services billed on a claim with a "KTA" Demonstration Project Identifier or ICC, IHBS services.

<sup>&</sup>lt;sup>3</sup> Recent service months are affected by claim lag and, in general, do not represent the entire amount of services performed at the time this report is run. Please see the "Notes Updated" section on page 2 of this report for more information on claim lag or systemic issues that may be currently affecting claiming.

<sup>^</sup> Data has been suppressed to protect patient privacy.

### Total Units of SMHS Provided to Katie A. Subclass Members by County of Service

For Service Months April 2016 - March 2017 Report Run on 4/27/2017

#	County Name	Unique Katie A. Subclass Members	Total Approved Amount	IHBS (Minutes)	ICC (Minutes)	Case Management/ Brokerage (Minutes)	Crisis Intervention (Minutes)	Medication Support Services (Minutes)	Mental Health Services (Minutes)	Crisis Stabilization (Hours)	Day Rehabilitation - Full Day (Hours)	Day Treatment Intensive - Full Day (Hours)	Adult Residential Treatment Services (Days)	Crisis Residential Treatment Services (Days)	Hospital Inpatient (Days)	Hospital Inpatient Admin (Days)	Psychiatric Health Facility (Days)
1	Alameda*	561	\$ 9,473,930	227,271	499,152	136,618	12,211	47,108	2,895,422	1,426	۸	۸	۸	۸	۸	۸	333
3	Alpine Amador*	22	\$ - \$ 110,429	26,237	18,197	-	-	^	^	-	-	-	-	-	-	-	-
4	Butte*	183	\$ 1,251,699	149,953	78,925	8,341	4,083	37,889	333,184	^	-	^	-	-	-	-	-
5	Calaveras*	25		^	7,017	10,741	۸ ۱٫۵۵۵	۸	46,667	-		٨	-	-	-	-	-
6	Colusa*^																
7	Contra Costa*	419	\$ 9,656,296	443,997	508,700	326,542	6,828	49,011	2,606,929	1,166	۸	٨	-	-	-	-	-
8 9	Del Norte* El Dorado*	17 54	\$ 250,499 \$ 323,356	87,043 54.691	3,985 5,262	3,260 27,412	۸	۸	13,205 69,216	-		-	-	-	-	-	-
10	Fresno*	514		4,109	7,214	361,681	۸	32,325	1,040,836	2,127	-	۸	-	-	-	-	Λ .
11	Glenn*	48	\$ 240,705	40,007	23,644	2,145	۸	۸	29,363	-		-	-	-	-	-	-
12	Humboldt*	151	\$ 3,187,938	499,124	79,338	84,727	5,259	51,854	486,158	266	-	٨	۸	-	٨	-	-
13	Imperial*	123	\$ 885,083	53,776	4,593	2,047	۸	27,005	125,037	-	-	-	-	-	-	-	-
14 15	Inyo*^ Kern*	233	\$ 1,823,017	58,592	32,491	29,003	11,042	28,295	397,720	545			-				^
16	Kings*	35	\$ 199,886	14,464	6,656	7,081	۸ ۱۱٫۵42	Λ	56,540	-	-	-	-	-	-	-	-
17	Lake	35		۸ ۸	18,976	-	-	-	-	-	-	-	-	-	-	-	-
18	Lassen*^																
19	Los Angeles*	4,513	\$ 39,563,159	9,379,781	9,893,515	13,682	26,660	76,475	1,184,924	-	-	-	-	-	-	-	-
20	Madera* Marin*	146 66	\$ 486,716 \$ 718,373	19,384	22,724 57,892	67,236 31,912	٨	4,620	135,417 68,270	^		-	-	-	-	-	-
22	Mariposa*	24	\$ 140,423	۸ ۱۶٫۵۵4	2,475	Λ	۸	۸ 4,020	20,696		-	-	-	-	-	-	-
23	Mendocino	111	\$ 448,828	97,681	102,396	-	-	-	-	-		-	-	-	-	-	-
24	Merced*	164	\$ 1,362,343	107,927	68,155	18,337	٨	٨	180,520	-	-	-	-	-	-	-	-
25	Modoc*^																
26 27	Mono^ Monterey	298	\$ 1,568,266	202,741	304,397	-											
28	Napa*	35	\$ 1,308,200	21.418	304,397	3,579	۸	5.006	35.601	-	-	۸	-	-	-	-	-
29	Nevada*	40	\$ 360,873	9,210	16,560	32,597	-	4,373	86,127	-		-	-	-	-	-	-
30	Orange*	1,129	\$ 6,021,204	177,153	291,971	200,723	29,484	100,895	1,448,007	٨	-	-	-	۸	-	-	-
31	Placer*	98	\$ 500,808	46,880	50,429	4,611	۸	۸	62,386	-	-	-	-	-	-	-	-
32	Plumas*^ Riverside*	1,747	\$ 6,067,133	806,258	668,405	286,570	7,272	116,026	1,493,009	٨	_	٨	-	_	_	_	
34	Sacramento*	546	\$ 4.228.746	542.540	696,103	816,642	3,623	137,853	1,775,293	-	-	-	-	-	-	-	-
35	San Benito*^		, , , ,					,	, , , , ,								
36	San Bernardino*	1,186	\$ 9,198,481	1,483,890	1,106,170	198,997	16,728	75,687	2,373,413	۸	۸	٨	-	۸	٨	-	٨
37	San Diego*	1,339	\$ 9,713,403	430,112	1,226,214	27,578	4,915	130,991	881,628	696	112,716	۸	-	۸	28	-	۸
38 39	San Francisco* San Joaquin*	231 415	\$ 10,774,952 \$ 2,381,882	1,761,828 128,338	606,016 170,990	57,577 78,241	- 9,026	5,709 31,973	346,065 568,043	-	-	Α	-	-	-	-	-
40	San Luis Obispo*	238	\$ 2,855,748	686.073	217.494	16,764	4,022	26.376	296.025	-	-	٨	-	-	-	-	^
41	San Mateo*	129	\$ 1,880,936	72,423	19,669	40,644	۸	14,972	220,973	٨		6,444	۸		-	-	-
42	Santa Barbara*	217		177,582	156,231	36,861	9,566	28,960	333,695	۸	-	-	-	۸	-	-	
43	Santa Clara*	707	\$ 7,066,161	1,448,554	1,107,616	-	-	-	-	-	-	-	-	-	-	-	-
44 45	Santa Cruz* Shasta*	92 78		259,837 24,947	55,395 89,136	33,830	^	11,399	161,185	-	-	-	-	-	-	-	^
46	Sierra**	-		- 24,547	- 89,130	- 55,650	-	-	-	-		-	-	-	-		-
47	Siskiyou*	26	\$ 152,319	10,840	7,860	2,349	٨	٨	17,703	-	-	-	-	-	-	-	-
48	Solano*	166	\$ 2,155,843	165,454	124,297	24,993	۸	7,166	297,994	۸	۸	٨	-	-	-	-	
49	Sonoma	216	\$ 850,418	244,513	146,853	-	-	-	-	-	-	-	-	-	-	-	-
50 51	Stanislaus* Sutter***	164	, , , , , , , , ,	265,447	131,136	45,102	6,928	12,440	401,318	-	Λ	^ -	-	-	-	-	Α -
52	Tehama	65	Ÿ	-	9,915	-	-	-	-	-	-	-	-	-	-	-	
53	Trinity*	19	\$ 26,675	-		٨	-	-	11,280	-	-	-	-	-	-	-	-
54	Tulare*	121		69,940	66,469	61,082	5,235	18,021	165,828	-	-	-	-	-	-	-	
55	Tuolomne*	17		A 200 254	1,424	۸ 07.264	-	۸	11,934	-	-	-	-	-	-	-	-
56 57	Ventura* Yolo*	309 59	\$ 2,909,732 \$ 240,712	280,351 26,585	141,713 31,335	97,264	٨	23,152	616,730 40,860	-		-	-	-	-	-	
58	Sutter/Yuba*	46		۸ ۸	13,974	9,864	۸	6,574	37,295	-	-	-	-	-	-	-	-
	Statewide^^	17,221		20,663,616	18,937,803	3,217,137	178,507	1,133,760	21,411,710	6,880	118,819	31,580	۸	267	140	۸	772

 $<sup>\</sup>hbox{*\it Counties currently submitting claims with the 'KTA' Demonstration Project Identifier}.$ 

<sup>\*\*</sup> Sierra - There is no data listed for Sierra County (Code 46) because Placer County (Code 31) acts as the MHP for both counties and submits service claims for Medi-Cal beneficiaries in both counties.

<sup>\*\*\*</sup> Sutter - There is no data listed for Sutter County (Code 51) because Sutter/Yuba is a combined MHP pursuant to the joint powers agreement between those two counties. All Medi-Cal specialty mental health services claims for Medi-Cal beneficiaries in both counties are submitted under Yuba County's code (Code 58).

<sup>^</sup> Data in the cells have been suppressed to protect patient privacy.

<sup>^^</sup> The Statewide totals shown reflect the actual Statewide totals and incorporates any County data that may have been suppressed.

### Total Approved Amounts of SMHS Provided to Katie A. Subclass Members by County of Service

For Service Months April 2016 - March 2017 Report Run on 4/27/2017

#	County Name	Unique Katie A. Subclass Members	Total Approved Amount	IHBS	ıcc	Case Management/ Brokerage	Crisis Intervention	Medication Support Services	Mental Health Services	Crisis Stabilization	Day Rehabilitation	Day Treatment Intensive	Adult Residential Treatment Services	Crisis Residential Treatment Services	Hospital Inpatient	Hospital Inpatient Admin	Psychiatric Health Facility
1	Alameda*	561	\$ 9,473,930	\$ 518,519	. , , , , , , , , , , , , , , , , , , ,	\$ 236,632	\$ 32,030	\$ 206,934	\$ 6,656,556	\$ 235,508	۸	۸	۸	٨	۸	۸	\$ 326,611
2	Alpine	-	\$ -	\$ -	Ÿ	\$ -	\$ -	\$ -	\$ -	\$ -	\$ -	\$ -	\$ -	\$ -	\$ -	\$ -	\$ -
3	Amador* Butte*	22 1 183	\$ 110,429 \$ 1,251,699	\$ 52,474 \$ 261,248	\$ 36,394 \$ 133,038	\$ 13,998	\$ 13,457	\$ 163,743	\$ 656,946	۸ -	\$ -	۸ -	\$ -	\$ -	\$ -	\$ -	\$ - \$ -
5	Calaveras*	25		λ 201,248	\$ 16,546	\$ 25,705	۸ 15,437	۸ ۱۵۵,743	\$ 123,977	\$ -	\$ -	۸	т	т	\$ -	, T	\$ -
6	Colusa*^	23	203,310		20,510	23,703			Ų 123j377	Ÿ	Y		Ÿ	Ÿ	Ÿ	Ÿ	Ÿ
7	Contra Costa*	419	\$ 9,656,296	\$ 1,286,394			\$ 28,343	\$ 244,391		\$ 131,462	٨	۸	\$ -	\$ -	\$ -	\$ -	\$ -
8	Del Norte*	17	\$ 250,499	\$ 194,106	\$ 7,520	\$ 5,894	^	۸	\$ 29,217	\$ -	\$ -	\$ -	\$ -	\$ -	\$ -	\$ -	\$ -
9	El Dorado*	54 : 514 :	\$ 323,356 \$ 3,649,755	\$ 113,803 \$ 9,792			\$ - ^	\$ 185,777	\$ 139,078 \$ 2,517,009	\$ - \$ 168,420	\$ -	\$ -	\$ -	\$ -	\$ -	\$ -	\$ -
11	Fresno* Glenn*	48	\$ 3,649,755	\$ 9,792		\$ 699,930	۸	\$ 185,///	\$ 2,517,009		\$ -	¢ .	\$ -	\$ -	\$ -	\$ -	¢ .
12	Humboldt*	151	\$ 3,187,938	\$ 1,226,161	\$ 169,722	\$ 181,243	\$ 21,720	\$ 205,987	\$ 1,287,673	\$ 23,901	\$ -	^	۸	\$ -	۸	\$ -	\$ -
13	Imperial*	123	\$ 885,083	\$ 198,158	\$ 13,116	\$ 5,905	۸	\$ 194,536	\$ 471,265	\$ -	\$ -	\$ -	\$ -	\$ -	\$ -	\$ -	\$ -
14	Inyo*^																
15	Kern*	233	\$ 1,823,017	\$ 182,210	\$ 82,506	\$ 74,629	\$ 48,740	\$ 166,724		\$ 55,078	\$ -	\$ -	\$ -	\$ -	\$ -	\$ -	۸
16 17	Kings* Lake	35	\$ 199,886 \$ 66,290	\$ 31,594	\$ 8,755 \$ 39,461	\$ 12,029	ć		\$ 130,245	\$ -	\$ -	\$ -	\$ -	\$ -	\$ -	\$ -	\$ -
18	Lassen*^	33	00,230		33,401	· -	-	<del>-</del>	· -	· -	¥ -	-	-	-	-	-	-
19	Los Angeles*	4,513	\$ 39,563,159	\$ 20,654,841	\$ 16,547,003	\$ 23,310	\$ 27,366	\$ 260,461	\$ 2,050,179	\$ -	\$ -	\$ -	\$ -	\$ -	\$ -	\$ -	\$ -
20	Madera*	146	\$ 486,716	\$ -	\$ 40,559	\$ 128,694	۸	۸	\$ 301,495	\$ -	\$ -	\$ -	\$ -	\$ -	\$ -	\$ -	\$ -
21	Marin*	66	\$ 718,373	\$ 51,493		\$ 78,721	۸	\$ 46,640		٨	•			т	\$ -	т	\$ -
22	Mariposa* Mendocino	24	\$ 140,423 \$ 448,828	\$ 231,918	\$ 7,390 \$ 216,910	ć	۸	۸	\$ 81,616	\$ -	\$ -	\$ -	\$ -	\$ -	\$ -	, T	\$ - \$ -
24	Merced*	164	\$ 1,362,343	\$ 392,952	\$ 182,301	\$ 51,923	۸ -	۸ -	\$ 684,076	\$ -	\$ -	\$ -	\$ -	\$ -	\$ -	\$ -	\$ -
25	Modoc*^	101	2,302,313	ψ 332,332	Ų 102,301	ψ 51,525			ψ 00 1,07 C	Ť	Y	Ÿ	ų.	Ÿ	Ÿ	Ÿ	Ÿ
26	Mono^																
27	Monterey	298	\$ 1,568,266	\$ 755,957	\$ 812,309	\$ -	\$ -	\$ -	\$ -	\$ -	\$ -	\$ -	\$ -	\$ -	\$ -	\$ -	\$ -
28 29	Napa*	35	\$ 428,904	\$ 56,569	\$ 138,298	\$ 18,150 \$ 65,390	۸	\$ 33,228 \$ 20,822	\$ 154,679 \$ 217,450	\$ -	\$ -	^ ·	\$ -	\$ - \$ -	\$ -	\$ -	\$ - \$ -
30	Nevada* Orange*	1,129	\$ 360,873 \$ 6,021,204	\$ 23,795 \$ 292,452	\$ 33,415 \$ 569,903	\$ 65,390	\$ 148,040		\$ 217,450	۸ -	\$ -	т	\$ -	Σ -	\$ -		\$ -
31	Placer*	98	\$ 500,808	\$ 148,117	\$ 154,443	\$ 10,321	Λ 146,040	۸ ۸	\$ 177,474	\$ -	\$ -	\$ -	\$ -	\$ -	\$ -	, T	\$ -
32	Plumas*^		,														
33	Riverside*	1,747	\$ 6,067,133	\$ 1,235,055	\$ 941,515	\$ 617,176	\$ 24,406		\$ 2,644,647	٨	\$ -	^	\$ -	\$ -	\$ -	\$ -	\$ -
34	Sacramento*	546	\$ 4,228,746	\$ 633,498	\$ 589,386	\$ 679,852	\$ 7,989	\$ 313,619	\$ 2,004,402	\$ -	\$ -	\$ -	\$ -	\$ -	\$ -	\$ -	\$ -
35 36	San Benito*^ San Bernardino*	1,186	\$ 9,198,481	\$ 2,426,042	\$ 1,395,001	\$ 412,699	\$ 84,330	\$ 329,663	\$ 4.211.553	۸	۸	۸	ė -	٨	۸	ė .	۸
37	San Diego*	1,339	\$ 9,713,403	\$ 1,160,771	\$ 2,580,960	\$ 53,726	\$ 19,847		\$ 2,303,310	\$ 61,139	\$ 2,643,577	۸	\$ -	٨	\$ 36,168	\$ -	۸
38	San Francisco*	231	\$ 10,774,952			\$ 169,583	\$ -	\$ 40,389	\$ 1,246,925	\$ -	\$ -	\$ -	\$ -	\$ -	\$ -	\$ -	\$ -
39	San Joaquin*	415	\$ 2,381,882	\$ 289,356	\$ 316,910	\$ 157,547	\$ 24,054	\$ 157,885	\$ 1,337,750	\$ -	\$ -	٨	\$ -	\$ -	\$ -	\$ -	\$ -
	San Luis Obispo*	238	\$ 2,855,748	, , , , , ,	, , , , , , , , , , , , , , , , , , , ,	\$ 54,161	\$ 8,478		\$ 769,839	\$ -	\$ -	۸ ۲۰۰۶ ۰۲۰	\$ -	\$ -	\$ -	\$ -	۸
41	San Mateo* Santa Barbara*	129 217	\$ 1,880,936 \$ 1,885,765	\$ 162,106 \$ 494,719	\$ 78,324 \$ 341.500		\$ 33,972	\$ 127,420 \$ 172,741		٨	\$ -	\$ 595,053 \$ -	Ġ	\$ -	\$ -	т	\$ -
43	Santa Clara*	707	\$ 7,066,161	\$ 4,436,049	\$ 2,630,112	\$ 71,573	\$ -	\$ -	\$ -	\$ -	\$ -	\$ -	\$ -	\$ -	\$ -	, Y	\$ -
44	Santa Cruz*	92	\$ 919,435	\$ 741,176		\$ -	\$ -	\$ -	\$ -	\$ -	\$ -	\$ -	\$ -	\$ -	\$ -	\$ -	\$ -
45	Shasta*	78		\$ 69,743			۸	\$ 40,026			\$ -				\$ -	\$ -	۸
46	Sierra**	26		\$ -		\$ -	Ÿ	\$ -	\$ -	\$ -	\$ -	<u> </u>			\$ -		\$ -
47 48	Siskiyou* Solano*	26 166	\$ 152,319 \$ 2,155,843	\$ 43,653 \$ 434,622	\$ 22,963 \$ 367.896	\$ 7,148 \$ 75,792	۸	\$ 60.811	\$ 71,134 \$ 1.145.486	\$ -	> -	\$ -	\$ -	\$ -	\$ -		\$ -
48	Sonoma	216	\$ 2,155,843	\$ 434,622		\$ 75,792	\$ -	\$ 50,811	\$ 1,145,486	\$ -	\$ -	\$ -	\$ -	\$ -	\$ -	, Y	\$ -
50	Stanislaus*	164				\$ 116,288	\$ 18,797	\$ 69,703	\$ 955,754	۸	۸	۸		т	\$ -	\$ -	٨
51	Sutter***	- :	Ÿ	\$ -	7	\$ -	\$ -	\$ -	\$ -	\$ -	\$ -	\$ -	\$ -	\$ -	\$ -	\$ -	\$ -
52	Tehama	65			\$ 19,026	Ÿ	\$ -	\$ -	\$ -	\$ -	\$ -	\$ -	\$ -	7	\$ -	+ '	\$ -
53	Trinity*	19		\$ -		^ 145 454	T	\$ -	\$ 25,172	\$ -					\$ -		\$ -
54 55	Tulare* Tuolomne*	121		\$ 170,596	\$ 124,281 \$ 3,290	\$ 115,451	\$ 18,299	\$ 73,067	\$ 386,876 \$ 35,684	\$ -	\$ -	т	\$ -	т	\$ -		\$ -
56	Ventura*	309	\$ 2,909,732	\$ 688,668	\$ 279,921	\$ 177,796	۸ -	\$ 116,895	\$ 1,643,581	\$ -	\$ -	\$ -	\$ -	\$ -	\$ -	\$ -	\$ -
57	Yolo*	59	\$ 240,712	\$ 56,262		^	۸	۸ ۱۱۵,833	\$ 102,997	\$ -	\$ -	\$ -	\$ -	\$ -	\$ -	\$ -	\$ -
58	Sutter/Yuba*	46	\$ 267,253	۸	\$ 42,461	\$ 29,821	۸	\$ 46,426	\$ 144,750	\$ -	\$ -	\$ -	т	\$ -	\$ -	\$ -	\$ -
S	tatewide^^	17,221	\$ 150,587,448	49,844,429	34,574,769	5,773,173	652,675	5,203,514	48,685,059	730,491	2,769,517	1,356,995	۸	90,276	211,004	۸	626,154

 $<sup>\</sup>hbox{*\it Counties currently submitting claims with the 'KTA' Demonstration Project Identifier}.$ 

<sup>\*\*</sup> Sierra - There is no data listed for Sierra County (Code 46) because Placer County (Code 31) acts as the MHP for both counties and submits service claims for Medi-Cal beneficiaries in both counties.

<sup>\*\*\*</sup> Sutter - There is no data listed for Sutter County (Code 51) because Sutter/Yuba is a combined MHP pursuant to the joint powers agreement between those two counties. All Medi-Cal specialty mental health services claims for Medi-Cal beneficiaries in both counties are submitted under Yuba County's code (Code 58).

<sup>^</sup> Data in the cells have been suppressed to protect patient privacy.

<sup>^^</sup> The Statewide totals shown reflect the actual Statewide totals and incorporates any County data that may have been suppressed.

### Unique Katie A. Subclass Member Count by Type of SMHS Provided by County of Service

For Service Months April 2016 - March 2017 Report Run on 4/27/2017

#	County Name	Unique Katie A. Subclass Members	Total Approved Amount	IHBS Subclass Member Count	ICC Subclass Member Count	Case Management/ Brokerage Subclass Member Count	Crisis Intervention Subclass Member Count	Medication Support Services Subclass Member Count	Mental Health Services Subclass Member Count	Crisis Stabilization Subclass Member Count	Day Rehabilitation Subclass Member Count	Day Treatment Intensive Subclass Member Count	Adult Residential Treatment Services Subclass Member Count	Crisis Residential Treatment Services Subclass Member Count	Hospital Inpatient Subclass Member Count	Hospital Inpatient Admin Subclass Member Count	Psychiatric Health Facility Subclass Member Count
2	Alameda* Alpine	561	\$ 9,473,930	108	264	215	43	120	418	40	^ -	۸	^ -	^ -	^ -	^ -	12
3	Amador*	22	\$ 110,429	14		^	^	^	۸	-	-	-	-	-	-	-	-
4	Butte*	183	\$ 1,251,699	59		44	16	48	128	٨	-	۸	-	-	-	-	-
5	Calaveras*	25	\$ 283,546	۸	19	17	٨	٨	21	-	-	۸	-	-	-	-	-
6	Colusa*^																
7	Contra Costa*	419	\$ 9,656,296	87		287	28	124	347	39	۸	۸	-	-	-	-	-
8 9	Del Norte* El Dorado*	17 54		14 29		17 47		^	13 53	-	-	-	-	-	-		-
10	Fresno*	514		16		405	^	227	463	65	-	۸	-	-	-	-	^
11	Glenn*	48	\$ 240,705	27		23	٨	۸	38	-		-	-	-	-	-	-
12	Humboldt*	151		48		80	21	81	143	13	-	٨	۸	-	۸	-	-
13	Imperial*	123	\$ 885,083	80	24	16	٨	96	114	-	-	-	-	-	-	-	-
14 15	Inyo*^ Kern*	233	\$ 1,823,017	101	140	114	25	109	219	20		_	_				^
16	Kings*	35		101		28	Λ 25	^	32	-	-	-	-	-	-	-	
17	Lake	35	\$ 66,290	۸ ۸	35	-			-	-	-	-	-	-	-	-	-
18	Lassen*^		7 00,000														
19	Los Angeles*	4,513	\$ 39,563,159	4,103	3,987	106	52	266	699	-		-	-	-	-		-
20	Madera*	146	\$ 486,716	-	27	96	۸	۸	136	-	-	-	-	-	-	-	-
21	Marin*	66	\$ 718,373	18		38	۸	12	46	۸	-	-	-	-	-	-	-
22	Mariposa* Mendocino	24 111		57	12 107	٨	٨	۸	22	-		-	-	-	-	-	-
24	Merced*	164		46		62	^	Α	158	-	-	-	-	-	-	-	-
25	Modoc*^	104	7 1,302,343	40	00	02			136	-	-	-	_	_	_		_
26	Mono^																
27	Monterey	298	\$ 1,568,266	186	217	-	-	-	-	-	-	-	-	-	-		-
28	Napa*	35	\$ 428,904	12		19	٨	15	24	-	-	۸	-	-	-	-	-
29	Nevada*	40	\$ 360,873	17		40	-	13	39	-	-	-	-	-	-	-	-
30 31	Orange* Placer*	1,129 98	\$ 6,021,204 \$ 500,808	227 52	391 88	466 20	103	251	935 30	۸		-	-	۸	-	-	-
32	Plumas*^	98	\$ 500,808	52	00	20	^	^	30	-	•	-	-	-	-	•	•
33	Riverside*	1,747	\$ 6,067,133	458	1,100	432	35	509	1,232	٨	-	٨	-	-	-	-	-
34	Sacramento*	546	\$ 4,228,746	266	416	413	27	244	453	-	-	-	-	-	-	-	-
35	San Benito*^																
36	San Bernardino*	1,186	\$ 9,198,481	579	954	277	57		874	۸	۸	۸	-	۸	۸	-	^
37	San Diego*	1,339	\$ 9,713,403 \$ 10,774,952	506 195	1,046 185	89 50	37	378 14	624 79	46	218	۸	-	۸	14	-	۸
38 39	San Francisco* San Joaquin*	231 415	\$ 10,774,952	195		218	- 22	14	290	-	-	^	-	-	-	-	-
40	San Luis Obispo*	238		167		69	18	55	126	-	-	٨	-		-	-	٨
41	San Mateo*	129		36		82	۸	50		٨		12		-	-	-	-
42	Santa Barbara*	217	\$ 1,885,765	77	161	91	35	64	123	۸	-	-	-	۸	-	-	-
43	Santa Clara*	707		605	689	-	-	-	-	-	-	-	-	-	-	-	-
44	Santa Cruz*	92		89			-	-	-	-	-	-	-	-	-	-	-
45 46	Shasta* Sierra**	78 -		26	62 -	52	۸	34	65	-	-	-	-	-	-	-	Α
47	Siskiyou*	26	Ÿ	14		15	Λ	Α	25	-	-	-	-	-	-	-	-
48	Solano*	166	\$ 2,155,843	63		82	٨	32	131	٨	۸	٨	-	-	-	-	-
49	Sonoma	216		142	202	-	_	-	-	-		-	-	-	-	-	-
50	Stanislaus*	164	\$ 1,965,861	77	91	78	17	78	154	٨	۸	٨	-	-	-	-	۸
51	Sutter***	-	Ÿ	-	-	-	-	-	-	-	-	-	-	-	-	-	-
52	Tehama	65		-	65	-	-	-	- 10	-	-	-	-	-	-	-	-
53 54	Trinity* Tulare*	19 121		- 47	102	95	- 19	- 42	18 117	-	-	-	-	-		-	-
55	Tuolomne*	17		۸ ۸	102	۸ 95	- 19	۸ 42	117	-	-	-	-	-	-	-	-
56	Ventura*	309		99	202	172	٨	74		-	-	-	-	-	-	-	-
57	Yolo*	59	\$ 240,712	25	34	۸	٨	۸	25	-		-	-	-	-	-	-
58	Sutter/Yuba*	46		۸	25	20	٨	15	29	-	-	-	-	-	-	-	-
	Statewide^^	17,221	\$ 150,587,448	8,950	12,285	4,416	622	3,488	8,859	252	233	47	۸	17	26	۸	41

 $<sup>\</sup>hbox{*\it Counties currently submitting claims with the 'KTA' Demonstration Project Identifier}.$ 

<sup>\*\*</sup> Sierra - There is no data listed for Sierra County (Code 46) because Placer County (Code 31) acts as the MHP for both counties and submits service claims for Medi-Cal beneficiaries in both counties.

<sup>\*\*\*</sup> Sutter - There is no data listed for Sutter County (Code 51) because Sutter/Yuba is a combined MHP pursuant to the joint powers agreement between those two counties. All Medi-Cal specialty mental health services claims for Medi-Cal beneficiaries in both counties are submitted under Yuba County's code (Code 58).

 $<sup>{}^{\</sup>wedge}$  Data in the cells have been suppressed to protect patient privacy.

<sup>^^</sup> The Statewide totals shown reflect the actual Statewide totals and incorporates any County data that may have been suppressed.

## **Katie A. Services Report Technical Definitions**

#### Data Source:

Short Doyle Medi-Cal II (SD2), Copy of Production Database

### Methodology:

- 1. The SD2 Copy of Production Database is queried for Payer Claim Control Numbers (ID numbers that are unique to each service line) found with a Demonstration Project Identifier (DPI) value set to "KTA" and/or claimed with Intensive Care Coordination (T1017, HK) or Intensive Home Based Services (H2015, HK) services
- 2. The query filters out voided, replaced, and denied claims

### Variables, Assumptions, and Limitations:

- 1. This report defines the subclass as the total number of youth linked to claims with a DPI of "KTA" or claims billed with either Intensive Care Coordination or Intensive Home Based Services that were adjudicated and approved through the SDMC claiming system
- 2. Not all counties have implemented the "KTA" claim indicator so their claims may be under reported for services other than ICC and IHBS
- **3.** While this report provides information on a county by county basis, it does not provide information regarding the factors that lead to possible differences among counties in their implementation of ICC and IHBS and provision of other Specialty Mental Health Services (SMHS) to subclass members
- **4.** Claims were being denied due to use of a secondary modifier with ICC and IHBS claims. A SDMC system change was implemented on 5/30/14 to correct this and Counties are in the process of submitting replacement claims
- · These service modifiers indicated Telephone or Community
- · The claiming policy has been updated as follows:

"ICC and IHBS should be provided in the community and may be provided via telehealth and telephone in instances consistent with TCM and Mental Health Services. Activities unique to ICC and IHBS, such as the Children and Family Team, should be performed face to face as often as possible to address the needs of the child and achieve the level of intensity that these services require."

5. Claim lag: In the Short Doyle Medi-Cal II data system, there is typically claim lag between claim approval and the month of service, so the more recent month totals are typically less than older service month totals