# Katie A. Specialty Mental Health Services Report - 12 Month Rolling Report run on 7/18/2018

#### Overview

The Katie A. v Bonta lawsuit Settlement Agreement – in place since December 2011 - outlines a series of actions that are intended to transform the way children and youth who are in foster care or who are at imminent risk of foster care placement receive access to mental health services consistent with a Core Practice Model (CPM) that creates a coherent and all-inclusive approach to service planning and delivery. The Settlement Agreement also specifies that children and youth who meet subclass criteria (as defined in the Settlement Agreement) are eligible to receive Intensive Care Coordination (ICC), Intensive Home Based Services (IHBS), and Therapeutic Foster Care (TFC) (once approved as a Medi-Cal service). County MHPs are required to provide ICC and IHBS services to subclass members. MHPs provide ICC and IHBS and claim federal reimbursement through the Short-Doyle/Medi-Cal (SDMC) claiming system.

The Department of Health Care Services' (DHCS) Mental Health Services Division (MHSD) Information Notice 13-11 instructed counties of the Short-Doyle/Medi-Cal (SDMC) system changes required to support the implementation of ICC and IHBS which included submitting claims with a Demonstration Project Identifier (DPI) of "KTA" and procedure codes (T1017, HK) for Intensive Care Coordination and (H2015, HK) for Intensive Home Based Services.

### **Purpose of Report**

This report displays metrics associated with approved claims for services provided to the Katie A. subclass members. It will be updated monthly and posted during the second week of every month beginning in March 2014.

Some important objectives of the Katie A. Settlement Agreement are to collect existing data specific to the subclass in order to evaluate utilization and timely access to appropriate care and to post data that is useful to counties, stakeholders, and State departments in addressing the needs of subclass members. This report is one of many activities the State has undergone in order to achieve these objectives. Subject to some important limitations, this report provides information regarding the number of subclass members and their service utilization. It also includes service utilization by county and this assists in gauging counties' progress implementing ICC and IHBS.

While this report provides valuable information, it is important to note that there are factors, such as claim lag of up to 12 months, which must be considered. In addition, while this report provides information on a county by county basis, it does not provide information regarding the factors that lead to possible differences among counties in their implementation of ICC and IHBS and provision of other Specialty Mental Health Services (SMHS) to subclass members.

## **Report Highlights**

- ▶ The number of subclass members for this reporting period is 24,935 (statewide).
- ► Total approved amount to date is \$186,701,458 (statewide).
- ▶ The total amount of ICC minutes provided to subclass members to date is 23,816,112 (statewide).
- ▶ The total amount of IHBS minutes provided to subclass members to date is 23,425,317 (statewide).
- ▶ The number of subclass members that have received ICC to date is 17,159 (statewide).
- ▶ The number of subclass members that have received IHBS to date is 10,790 (statewide).

# Katie A. Specialty Mental Health Services Report - 12 Month Rolling

### Report run on 7/18/2018

- ▶ The total number of counties with approved claims for ICC and/or IHBS is 55.
- ▶ The total number of counties using the KTA Demonstration Project Identifier is 48.

#### **Definitions**

- Approved Service Claims: The total number of approved service lines adjudicated through the SDMC claiming system regardless of minutes or duplicate subclass member counts.
- Total Amount of Approved Katie A Services: The sum of all total approved amounts by the SDMC claiming system for claims with a DPI of "KTA" or claims billed with either Intensive Care Coordination or Intensive Home Based Services.
- Approved ICC & IHBS Minutes\*: The total number of approved Intensive Care Coordination and Intensive Home Based Services minutes adjudicated through the SDMC claiming system.
- **Unduplicated Katie A. Subclass Members:** The total number of unique Katie A subclass members linked to claims adjudicated and approved through the SDMC claiming system in a particular month (bar graph charts) or for previous 12 months (county table).
- **SMHS Provided to Katie A. Subclass Members:** Any Specialty Mental Health Services adjudicated and approved through the SDMC claiming system with the "KTA" DPI or billed with either Intensive Care Coordination or Intensive Home Based Services.
- \* Please see Page 72 of the MHSD Medi-Cal Billing Manual for more information on SMHS procedures.

### Notes Updated: May 31, 2018

- 1) Claims were being denied due to use of a secondary modifier with ICC and IHBS claims. These service modifiers indicated Telephone or Community. The claiming policy has been updated as follows: ICC and IHBS should be provided in the community and may be provided via telehealth and telephone in instances consistent with TCM and Mental Health Services. Activities unique to ICC and IHBS, such as the Children and Family Team, should be performed face to face as often as possible to address the needs of the child and achieve the level of intensity that these services require. A SDMC system change was implemented on 5/30/14 to correct this and Counties are in the process of submitting replacement claims.
- 2) There is typically claim lag between claim approval and the month of service, so the more recent month totals are typically less than older service month totals.
- 3) Not all counties have implemented the "KTA" claim indicator so their claims may be under reported for services other than ICC and IHBS.
- 4) County Table (pages 9 11) data elements have been suppressed or combined in county regions to protect client privacy. The OOC County Tables (formerly pages 12 14) have been removed to protect client privacy.
- 5) As of 3/1/2016 the query methodology was updated to search for "HK" modifiers (which indicate ICC and IHBS services) in 837 claim file primary, secondary and tertiary modifier positions. Previously, only the primary modifier position was queried for "HK" modifiers.
- 6) The "Approved Service Claims for Katie A. Subclass Members Count of service lines by Month of Submission" (page 3) are zero in July 2016. This submission rate is due to instructions that were provided to the counties and providers to delay submission of claims until new rate tables were approved. In July 2016, counties and providers did not submit claims from July 1st to July 16th. The delay in claim submissions has no impact on services provided to clients.

Please contact Medi-Cal County Claims Customer Service (MedCCC) at MedCCC@dhcs.ca.gov or 916-650-6525 for any questions regarding this report.

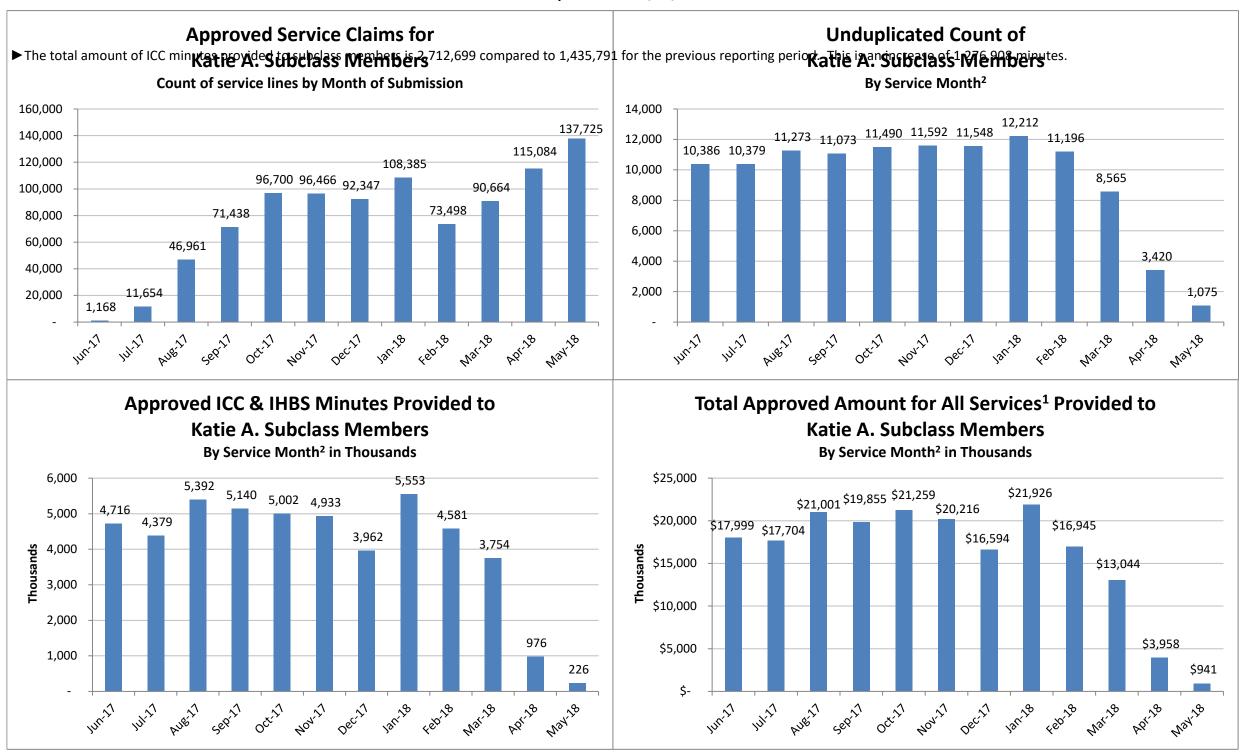
# Katie A. Specialty Mental Health Services Report - 12 Month Rolling Report run on 7/18/2018

7) Children that are not part of the Katie A. Subclass might be included in this report due to a small amount of queried SMHS claims for ICC and IHBS services that do not have a Katie A DPI. Per MHSUDS Information Notice # 16-004 dated February 5, 2016 – "... neither membership in the Katie A. class or subclass is a prerequisite to receiving medically necessary ICC and IHBS services, and therefore a child need not have an open child welfare services case to be considered for receipt of these services."

# SMHS Provided to Katie A. Subclass Members by Month

Procedure Codes H2015 (IHBS)/T1017 (ICC), Modifier HK; And Claims Submitted with DPI Element "KTA"

Report Run on 7/18/2018



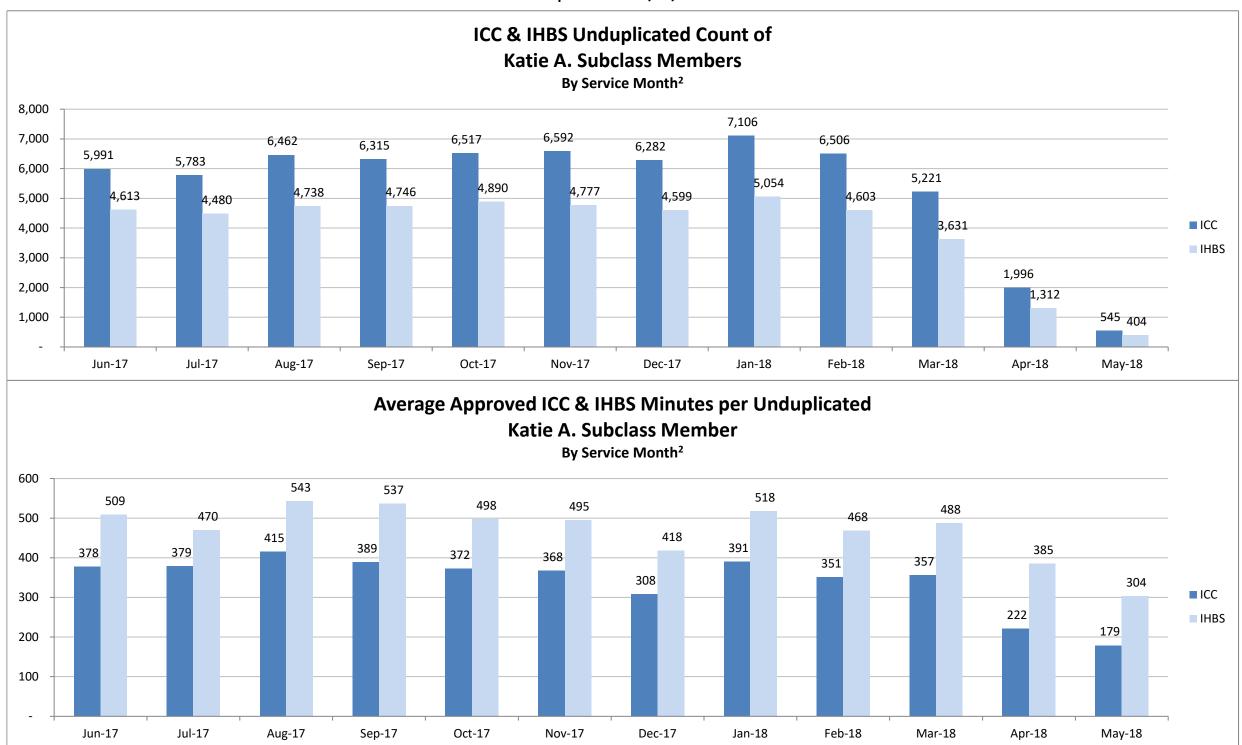
<sup>&</sup>lt;sup>1</sup> All services are defined as any services billed on a claim with a "KTA" Demonstration Project Identifier or ICC, IHBS services.

<sup>&</sup>lt;sup>2</sup> Recent service months are affected by claim lag and, in general, do not represent the entire amount of services performed at the time this report is run. Please see the "Notes Updated" section on page 2 of this report for more information on claim lag or systemic issues that may be currently affecting claiming.

# SMHS Provided to Katie A. Subclass Members by Month

Procedure Codes H2015 (IHBS)/T1017 (ICC), Modifier HK; And Claims Submitted with DPI Element "KTA"

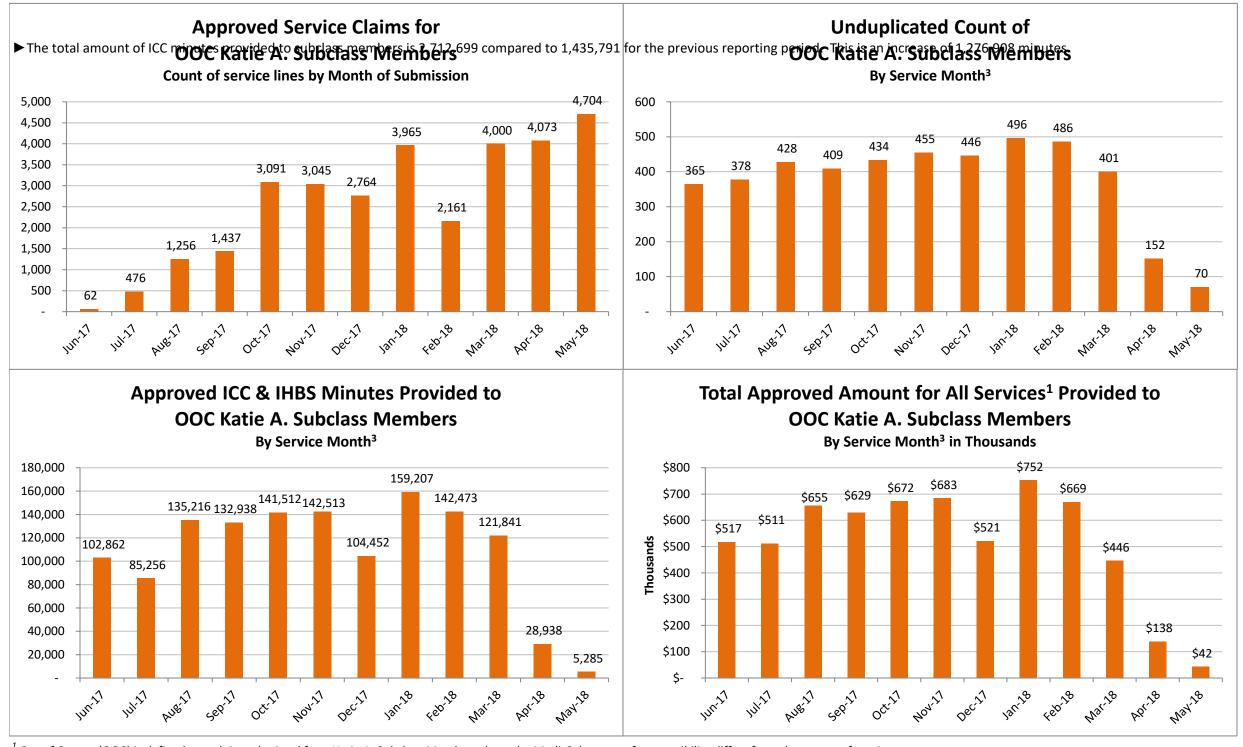
Report Run on 7/18/2018



 $<sup>^1</sup>$  All services are defined as any services billed on a claim with a "KTA" Demonstration Project Identifier or ICC, IHBS services.

<sup>&</sup>lt;sup>2</sup> Recent service months are affected by claim lag and, in general, do not represent the entire amount of services performed at the time this report is run. Please see the "Notes Updated" section on page 2 of this report for more information on claim lag or systemic issues that may be currently affecting claiming.

# SMHS Provided to Katie A. Subclass Members Treated Out of County (OOC)<sup>1</sup> by Month Procedure Codes H2015 (IHBS)/T1017 (ICC), Modifier HK; And Claims Submitted with DPI Element "KTA" Report Run on 7/18/2018



Out of County (OOC) is defined as a claim submitted for a Katie A. Subclass Member where the Medi-Cal county of responsibility differs from the county of service.

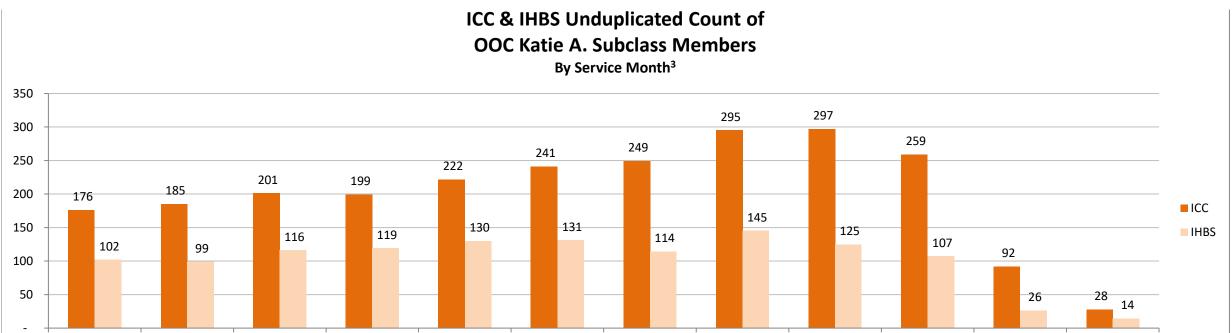
<sup>&</sup>lt;sup>2</sup> All Services is defined as any services billed on a claim with a "KTA" Demonstration Project Identifier or ICC, IHBS services.

<sup>&</sup>lt;sup>3</sup> Recent service months are affected by claim lag and, in general, do not represent the entire amount of services performed at the time this report is run. Please see the "Notes Updated" section on page 2 of this report for more information on claim lag or systemic issues that may be currently affecting claiming.

<sup>^</sup> Data has been suppressed to protect patient privacy.

# SMHS Provided to Katie A. Subclass Members Treated Out of County (OOC)<sup>1</sup> by Month Procedure Codes H2015 (IHBS)/T1017 (ICC), Modifier HK; And Claims Submitted with DPI Element "KTA"

Report Run on 7/18/2018



Dec-17

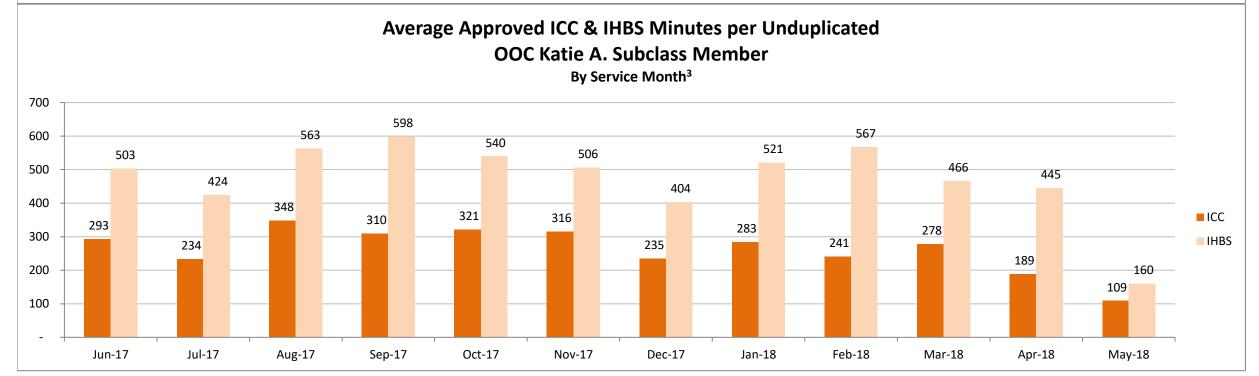
Jan-18

Feb-18

Mar-18

Apr-18

May-18



<sup>&</sup>lt;sup>1</sup> Out of County (OOC) is defined as a claim submitted for a Katie A. Subclass Member where the Medi-Cal county of responsibility differs from the county of service.

Oct-17

Nov-17

Jun-17

Jul-17

Aug-17

Sep-17

<sup>&</sup>lt;sup>2</sup> All Services is defined as any services billed on a claim with a "KTA" Demonstration Project Identifier or ICC, IHBS services.

<sup>&</sup>lt;sup>3</sup> Recent service months are affected by claim lag and, in general, do not represent the entire amount of services performed at the time this report is run. Please see the "Notes Updated" section on page 2 of this report for more information on claim lag or systemic issues that may be currently affecting claiming.

<sup>^</sup> Data has been suppressed to protect patient privacy.

# Total Units of SMHS Provided to Katie A. Subclass Members by County of Service

For Service Months June 2017 - May 2018 Report Run on 7/18/2018

#	County Name	Unique Katie A. Subclass Members	Total Approved Amount	IHBS (Minutes)	ICC (Minutes)	Brokerage	Crisis Intervention (Minutes)	Medication Support Services	Mental Health Services	Therapeutic Behavioral Services	Crisis Stabilization (Hours)	Day Rehabilitation - Full Day	Day Treatment Intensive - Full Day		Crisis Residential Treatment Services	Hospital Inpatient (Days)	Hospital Inpatient Admin	Facility
				(	<b>(</b>	(Minutes)	(**************************************	(Minutes)	(Minutes)	(Minutes)	(como)	(Hours)	(Hours)	(Days)	(Days)	(==,-)	(Days)	(Days)
1	Alameda*	494	\$ 7,265,271	201,886	504,239	74,837	4,145	32,220	1,429,688	51,889	745	۸	۸	۸	۸	۸	۸	٨
2	Alpine	-	\$ -	-	-	-	-	-	-	-	-	-	-	-	-	-	-	-
3	Amador*	20	·	29,969	12,906	۸ 10 100	- - 022	Λ	Λ	- CC 172	-	-	-	-	-	-	-	-
5	Butte* Calaveras*	283 54	. , ,	194,485 6,765	116,830 16,646	10,190 11,255	5,932	36,468	311,848 15,524	66,173	-	-	^	-	-	-	-	-
6	Colusa*	12		^	^	-	<del>-</del>	-	Λ	-	-	-	-	<del>-</del>	<u>-</u>	-		-
7	Contra Costa*	388	· · · · · · · · · · · · · · · · · · ·	374,008	604,887	242,541	5,432	39,368	1,524,604	412,742	926	-	٨	_	۸	٨	-	-
8	Del Norte*	29	. , ,	125,114	11,921	1,911	۸	^	30,384	-	-	-	-	-	-	-	-	-
9	El Dorado*	28	•	32,628	2,115	12,709	-	۸	43,889	-	-	-	-	-	-	-	-	-
10	Fresno*	587		۸	5,486	473,404	2,058	58,468	1,200,815	312,111	3,030	-	-	-	-	-	-	272
11	Glenn*	93	. ,	·	35,557	3,656	۸	۸ 24 000	19,013	-	-	-	-	-	-	-	-	-
12	Humboldt* Imperial*	144 113	<u> </u>	336,919 65,859	166,607 2,935	64,666 964	5,680	31,800 24,625	317,377 86,847	۸	342	-	^		-		-	-
13 14	Imperiar*	113	· · · · · · · · · · · · · · · · · · ·	۸ ۸	۸ کرچ	- 964	۸	- 24,023	۸ ۸	-	-	-	-	-	-	-	-	-
15	Kern*	375	· · · · · · · · · · · · · · · · · · ·	114,882	90,304	45,714	4,021	54,404	474,125	128,974	617	-	-	-	-	-	-	-
16	Kings*	71	, ,	۸	8,377	5,265	۸	5,627	34,274	87,104	-	-	-	-	-	-	-	-
17	Lake	31	\$ 157,385	۸	48,311	-	-	-	-	-	-	-	-	-	-	-	-	-
18	Lassen*^															_		
19	Los Angeles*	8,296		10,117,378	10,590,010	444,818	103,697	627,832	9,047,369	1,138,545	-	12,378	12,930	-	-	877	-	-
20 21	Madera* Marin*	165 102	. ,	92,195	9,537 125,314	58,118 20,216	۸	2,535 3,071	109,795 68,001	^		-	-	-	-	-	-	-
22	Mariposa*	38	· · · · ·	ν 92,195	5,078	3,327	۸	δ,071	31,796	-	-	-	-	-	-	-	-	-
23	Mendocino	128	· · · · · ·	92,461	141,496	-	-	-	-	-	-	-	-	-	-	-	-	-
24	Merced*	176			53,615	22,957	4,684	2,696	161,428	-	-	-	-	-	-	-	-	-
25	Modoc*	15	\$ 44,624	-	-	۸	۸	۸	12,285	-	-	-	-	-	-	-	-	-
26	Mono^																	
27	Monterey	252	· ,	101,027	213,372	-	-	-	-	-	-	-	-	-	-	-	-	-
28 29	Napa*	35 73		26,427	20,957 28,166	2,636 23,376	^	^	28,013 67,960	-	٨	-	-	-	-	-	-	-
30	Nevada* Orange*	1,730	· ,	661,591	746,433	147,673	32,181	105,879	1,049,018	166,826	353	-	-	-	^	-	-	-
31	Placer*	145		101,746	62,724	۸ ۸	۸	^	23,237	۸	-	-	-	-	-	-	-	_
32	Plumas*^	-	, , , , , ,	, ,	- ,				-, -									
33	Riverside*	2,487	\$ 9,546,313	1,301,055	1,392,187	316,362	6,561	129,149	1,155,887	674,808	۸	-	۸	-	-	-	1	-
34	Sacramento*	901	\$ 3,927,359	609,374	1,043,483	550,972	1,952	114,256	1,372,565	46,289	-	-	-	-	-	-	-	-
35	San Benito*^	1.004	4 44 004 470	2.650.247	2.440.070	254 222	22.777	454.077	2 440 000	4 247 222	470							
36 37	San Bernardino*	1,904 1,626	· , ,	2,650,347	2,449,070 2,065,896	261,322 43,537	22,777 4,586	154,377	3,119,890 813,205	1,347,030 218,437	173 835	44,646	^	-	^	72	-	-
38	San Diego* San Francisco*	278	, ,	717,893 797,221	287,955	12,028	۸ 4,360	107,170 5,814	168,495	- 210,457	- 655	- 44,646	-	^	-	73	-	-
39	San Joaquin*	756	. , ,	81,113	279,811	35,532	12,128	25,647	321,453	16,341	٨	-	۸	٨	۸	-	-	٨
40	San Luis Obispo*	346		885,949	312,636	15,837	4,772	20,974	213,519	۸	-	-	٨	-	-	-	-	-
41	San Mateo*	102	\$ 1,539,630	48,195	19,526	32,685	1,737	19,279	164,901	51,016	۸	-	۸	۸	-	-	-	-
42	Santa Barbara*	357	· , ,	533,134	370,681	20,301	7,539	19,692	146,117	۸	-	-	۸	-	-	-	-	-
43	Santa Clara*	817	. , ,	1,626,754	1,176,336	-	-	-	-	-	-	-	-	-	-	-	-	-
44 45	Santa Cruz Shasta*	73 82		169,430	41,829	32,770	^	12,910	167,619		-	-	-	-	-	-	-	- ^
45	Sierra**	82	\$ 651,205 \$ -	4,872	40,490	32,770	-	12,910	167,619		-	<del>-</del>	-	-	-	-	-	
47	Siskiyou*	67	Υ		17,450	1,416	-	۸	16,679	-	-	-	-	-	_	-	_	_
48	Solano*	217	<u>'                                    </u>	124,828	147,687	23,301	1,191	9,230	302,478	٨	٨	۸	٨	-	۸	-	-	٨
49	Sonoma	167	<u> </u>	168,216	125,299	-		-	-	-	-	-	-	-	-	-	-	-
50	Stanislaus*	199	, ,	248,035	116,480	32,708	8,907	9,416	262,700	٨	۸	-	۸	-	-	-	-	٨
51	Sutter***	-	<del>-</del> -	-	- 2 002	-	-	-	-	-	-	-	-	-	-	-	-	-
52	Tehama Tripity*	16		-	2,892	-	- ^	-	24 257	-	-	-	-	-	-	-	-	-
53 54	Trinity* Tulare*	14 146		62,902	71,008	48,891	۸	10,899	34,357 193,657	-	-	-	-	-	-	-	<del>-</del>	-
55	Tuolomne*	19			4,699	۸ 40,091	۸	Λ	32,198	-	-	-	-	-	-	-	-	-
56	Ventura*	309			160,232	117,913	۸	23,428	537,934	24,174	-	-	-	-	-	-	-	-
57	Yolo*	94	· , ,		36,555	10,149	۸	11,173	202,070	۸	-	-	-	-	-	-	-	-
58	Sutter/Yuba*	45	\$ 312,829	۸	20,534	۸	-	۸	34,757	-	-	-	-	-	-	-	-	-
S	tatewide^^	24,935	\$ 186,701,458	23,425,317	23,816,112	3,256,651	252,435	1,712,520	25,377,028	4,886,319	8,127	60,090	40,968	۸	654	1,034	۸	573

<sup>\*</sup> Counties currently submitting claims with the 'KTA' Demonstration Project Identifier.

<sup>\*\*</sup> Sierra - There is no data listed for Sierra County (Code 46) because Placer County (Code 31) acts as the MHP for both counties and submits service claims for Medi-Cal beneficiaries in both counties.

<sup>\*\*\*</sup> Sutter - There is no data listed for Sutter County (Code 51) because Sutter/Yuba is a combined MHP pursuant to the joint powers agreement between those two counties. All Medi-Cal specialty mental health services claims for Medi-Cal beneficiaries in both counties are submitted under Yuba County's code (Code 58).

<sup>^</sup> Data in the cells have been suppressed to protect patient privacy.

<sup>^^</sup> The Statewide totals shown reflect the actual Statewide totals and incorporates any County data that may have been suppressed.

# Total Approved Amounts of SMHS Provided to Katie A. Subclass Members by County of Service

For Service Months June 2017 - May 2018 Report Run on 7/18/2018

#	County Name	Unique Katie A. Subclass Members	Total Approved Amount	IHBS	ICC	Case Management/ Brokerage	Crisis Intervention	Medication Support Services	Mental Health Services	Therapeutic Behavioral Services	Crisis Stabilization	Day Rehabilitation	Day Treatment Intensive	Adult Residential Treatment Services	Crisis Residential Treatment Services	Hospital Inpatient	Hospital Inpatient Admin	Psychiatric Health Facility
1	Alameda*	494 5	\$ 7,265,271 \$	585,327 \$	1,124,046	\$ 169,983	\$ 16,806	\$ 166,945	\$ 4,141,156	\$ 146,620	\$ 206,171	٨	٨	۸	۸	۸	۸	٨
2	Alpine	- !	- \$	- \$	-	\$ -	\$ -	\$ -	\$ -	\$ -	\$ -	\$ - !	-	\$ -	\$ -	\$ -	\$ -	\$ -
3	Amador*	20 5		, .	24,552 223,961	۸ د ۱۵ د ۲۶	\$ -	\$ 172,571	\$ 683,880	\$ - \$ 123,825	\$ -	\$ - !	-	<u>\$</u> -	\$ -	\$ -	\$ -	\$ -
5	Butte* Calaveras*	54		357,494 \$ 11,989 \$	36,463	•	λ 25,770	λ 1/2,5/1	\$ 35,012	λ 123,823	\$ -	\$	^	\$ -	\$ -	\$ -	\$ -	\$ -
6	Colusa*	12		۸ ۱	۸	\$ -	\$ -	\$ -	۸	\$ -	\$ -	\$ - !	-	\$ -	\$ -	\$ -	\$ -	\$ -
7	Contra Costa*	388	, ,,,,,,,,,,,,,,,,,,,,,,,,,,,,,,,,,,,,,	1,159,628 \$	1,341,973	•	\$ 26,340	\$ 219,217			\$ 108,677	\$ -	٨	\$ -	۸	۸	\$ -	\$ -
8	Del Norte*	29 5	. ,		20,704	•	۸	۸	\$ 67,466		\$ -	\$ - !	-	\$ -	\$ -	\$ -	\$ -	\$ -
10	El Dorado* Fresno*			69,219 \$	4,545 11,459	·		\$ 305,271	\$ 91,933 \$ 3,201,936		т	\$ - !	-	\$ -	\$ -	\$ -	\$ - \$ -	\$ 227,036
11	Glenn*	93 9	. , ,	34,413 \$	67,766		^	λ 303,271	\$ 46,633		\$ 137,248	\$ - !	-	\$ -	\$ -	\$ -	'	\$ 227,030
12	Humboldt*	144			388,978		\$ 25,062	\$ 144,396		^	\$ 27,491	\$ -	٨	۸	\$ -	٨	\$ -	\$ -
13	Imperial*	113	. ,	278,868 \$	9,461	\$ 3,183	۸	\$ 194,474	\$ 370,074	\$ -	\$ -	\$ - !	-	\$ -	\$ -	\$ -	\$ -	\$ -
14	Inyo*	12 5		Λ 240.720   ¢	144.622	\$ -	۸	\$ -	۸ م م م	\$ -	\$ -	\$ - !	-	\$ -	\$ -	\$ -	\$ -	\$ -
15 16	Kern* Kings*	375 S 71 S	. , ,	240,730 \$	144,622 19,652	· · · · · · · · · · · · · · · · · · ·	\$ 15,515	\$ 227,375 \$ 28,636			\$ 45,955	\$ - 3	-	\$ -	\$ -	\$ -	\$ -	\$ -
17	Lake	31 5		^ \$	101,890	\$ -	\$ -	\$ -	\$ -	\$ -		\$ - !	-	\$ -	\$ -	\$ -	\$ -	\$ -
18	Lassen*^				,												·	
19	Los Angeles*	8,296	, , ,		18,094,271	·	\$ 269,495				\$ -		424,293	\$ -	\$ -	\$ 641,538	\$ -	\$ -
20	Madera* Marin*	165 5	. ,		18,559		^	\$ 11,484		\$ - ^	\$ -	\$ - S	-	<u>\$</u> -	\$ - \$ -	\$ -	\$ -	\$ -
21	Mariposa*	102   9		306,414 \$	447,069 15,539		^	\$ 31,240	\$ 339,604 \$ 122,399		\$ -	\$ - :	-	\$ -	\$ -	\$ -	\$ -	\$ -
23	Mendocino	128	. ,	222,482 \$	304,792		\$ -	\$ -	\$ -	-	\$ -	\$ - !	-	\$ -	\$ -	\$ -	\$ -	\$ -
24	Merced*	176			103,321	·	\$ 51,523	\$ 12,538	\$ 402,276	\$ -	\$ -	\$ - !	-	\$ -	\$ -	\$ -	\$ -	\$ -
25	Modoc*	15   9	\$ 44,624	- \$	-	۸	۸	۸	\$ 38,639	\$ -	\$ -	\$ - !	-	\$ -	\$ -	\$ -	\$ -	\$ -
26	Mono^	252 (	ć 972.267 ć	200.100 6	F72 160	Ċ	Ċ	ć	ė	Ċ	¢	Ċ	4	Ċ	Ċ	<u> </u>	<u> </u>	ć
27	Monterey Napa*	252 S 35 S		299,198 \$	573,169 83,472		\$ -	۸ -	\$ 146,440	\$ -	۸ -	\$ - 3	<del>-</del>	\$ -	\$ -	\$ -	\$ -	\$ -
29	Nevada*	73	, ,	70,994 \$	58,589	·	٨	۸	\$ 176,815	\$ -	\$ -	\$ - !	-	\$ -	\$ -	\$ -	\$ -	\$ -
30	Orange*	1,730	, , ,		1,459,258	\$ 378,850	\$ 169,228	\$ 462,053		\$ 375,601	\$ 38,152	\$ - !	-	\$ -	٨	\$ -	\$ -	\$ -
31	Placer*	145	\$ 607,628 \$	328,084 \$	183,822	۸	۸	۸	\$ 65,837	۸	\$ -	\$ - !	-	\$ -	\$ -	\$ -	\$ -	\$ -
32	Plumas*^ Riverside*	2,487	\$ 9,546,313	2,192,703 \$	2,394,266	\$ 799,069	\$ 21,612	\$ 692,125	\$ 2,189,805	\$ 1,214,932	۸	¢ _	٨	\$ -	Ġ _	Ġ _	Ġ _	Ġ _
34	Sacramento*	901	. , ,		929,374						\$ -	\$ - !	-	\$ -	\$ -	\$ -	\$ -	\$ -
35	San Benito*^			Ĺ	,	,	· ·			,	·	·		·	·	·	·	·
	San Bernardino*	1,904			2,132,311								۸	\$ -	۸	٨	\$ -	\$ -
37	San Diego*	1,626			3,771,226		\$ 26,150				\$ 79,770	\$ 1,046,176	^	\$ -	^	\$ 136,875	\$ -	\$ -
39	San Francisco* San Joaquin*	278 S 756 S	, , ,	, , ,	1,848,949 553,386		\$ 36,569	\$ 83,049 \$ 148,902			۸ -	\$ - :	- ^	۸	γ - Λ	\$ -	\$ -	\$ - ^
	San Luis Obispo*	346	, , ,	2,143,286 \$	876,372	·		· · · · · · · · · · · · · · · · · · ·		^	\$ -	\$ -	۸	\$ -	\$ -	\$ -	\$ -	\$ -
41	San Mateo*	102	\$ 1,539,630 \$	120,561 \$	72,283	\$ 95,076	\$ 13,578	\$ 150,941	\$ 610,596	\$ 144,626	۸	\$ -	٨	٨	\$ -	\$ -	\$ -	\$ -
	Santa Barbara*	357 5		1,251,874 \$	814,903		\$ 30,128	\$ 132,077	\$ 400,963	۸	\$ -	\$ -	۸	\$ -	\$ -	\$ -	\$ -	\$ -
43	Santa Clara* Santa Cruz	817 S	, , ,	, , ,	2,793,827 138,006	\$ -	\$ - ¢	\$ -	\$ - \$	\$ -	т	\$ - S	-	\$ -	\$ -	\$ -	\$ -	\$ -
45	Shasta*	82	. ,	, ,	118,316	\$ 77,579	^	\$ 35,885	\$ 346,200	^	'	\$ - !	-	\$ -	\$ -	\$ -	\$ -	^
46	Sierra**	- (	\$ - \$	- \$	-	\$ -	\$ -	\$ -	\$ -	\$ -	•	\$ - !	-	\$ -	\$ -	\$ -	\$ -	\$ -
47	Siskiyou*	67 5	. ,		44,058			٨	\$ 56,288	\$ -	\$ -	\$ - !	-	\$ -	\$ -	\$ -	\$ -	\$ -
48	Solano*	217 5	, , ,	, ,	476,173		\$ 5,830	\$ 78,191	\$ 1,169,291	۸	۸	^	۸	\$ -	۸	\$ -	\$ -	۸
49 50	Sonoma Stanislaus*	167 S 199 S	, ,	, ,	285,966 227,344	\$ - \$ 81,306	\$ 34,391	\$ 55,080	\$ 749,989	γ -	γ -	\$ - !	^	\$ -	\$ -	\$ - \$ -	\$ -	γ -
51	Sutter***	- 9	\$ - \$	- \$	-	\$ -	\$ -	\$ -	\$ -	\$ -	\$ -	\$ - !	-	\$ -	\$ -	\$ -	\$ -	\$ -
52	Tehama	16	\$ 6,944	- \$	6,944	\$ -	\$ -	\$ -	\$ -	\$ -	\$ -	\$ - !	-	\$ -	\$ -	\$ -	\$ -	\$ -
53	Trinity*	14 5	. ,	- \$	-	^	٨	٨	\$ 94,129	\$ -	т	\$ - !	-	\$ -	\$ -	\$ -	\$ -	\$ -
54	Tulare*	146 5	, ,	163,759 \$	141,343	\$ 98,487	۸	\$ 52,475		\$ -	Т	\$ - !	-	Ş -	\$ -	\$ -	\$ -	\$ -
55 56	Tuolomne* Ventura*	19 S 309 S			11,267 303,471	\$ 236,029	^	\$ 137,810	\$ 83,498 \$ 1,529,018			\$ - ! \$ - !			•	•	\$ -	\$ -
57	Yolo*	94 9			65,909		٨	\$ 40,366			\$ -			•	•	<u> </u>	•	\$ -
	Sutter/Yuba*	45 5		^ \$	66,812	^	\$ -	۸	\$ 145,378				-	·		\$ -		\$ -
Sta	atewide^^	24,935	\$ 186,701,458 \$	56,251,655 \$	42,958,304	\$ 6,068,019	\$ 909,769	\$ 7,623,743	\$ 58,342,617	\$ 8,988,860	\$ 779,078	\$ 1,368,699	1,419,174	٨	\$ 148,466	\$ 938,353	٨	\$ 693,622

<sup>\*</sup> Counties currently submitting claims with the 'KTA' Demonstration Project Identifier.

<sup>\*\*</sup> Sierra - There is no data listed for Sierra County (Code 46) because Placer County (Code 31) acts as the MHP for both counties and submits service claims for Medi-Cal beneficiaries in both counties.

<sup>\*\*\*</sup> Sutter - There is no data listed for Sutter County (Code 51) because Sutter/Yuba is a combined MHP pursuant to the joint powers agreement between those two counties. All Medi-Cal specialty mental health services claims for Medi-Cal beneficiaries in both counties are submitted under Yuba County's code (Code 58).

<sup>^</sup> Data in the cells have been suppressed to protect patient privacy.

<sup>^^</sup> The Statewide totals shown reflect the actual Statewide totals and incorporates any County data that may have been suppressed.

# Unique Katie A. Subclass Member Count by Type of SMHS Provided by County of Service

For Service Months June 2017 - May 2018 Report Run on 7/18/2018

2		Subclass Members	Total Approved Amount	IHBS Subclass Member Count	ICC Subclass Member Count	Case Management/ Brokerage Subclass Member Count		Medication Support Services Subclass Member Count	Mental Health Services Subclass Member Count	Therapeutic Behavioral Services Subclass Member Count	Crisis Stabilization Subclass Member Count	Day Rehabilitation Subclass Member Count	Day Treatment Intensive Subclass Member Count	Adult Residential Treatment Services Subclass Member Count	Crisis Residential Treatment Services Subclass Member Count	Hospital Inpatient Subclass Member Count	Hospital Inpatient Admin Subclass Member Count	Psychiatric Health Facility Subclass Member Count
2	Alameda*	494 \$	7,265,271	113	277	125	16	88	294	17	30	۸	۸	٨	۸	۸	۸	^
2	Alpine Amador*	- Ş 20 \$	114,370	- 14		-	-	-	-	-	- -	- -	-	-	-	-	-	-
4	Butte*	283 \$		69	227	55	19	56	157	13	^	<u>-</u>	-	-	<u>-</u>	-	<u>-</u>	-
5	Calaveras*	54 \$		12	46	25	۸	۸	26	۸	-	-	۸	-	•	-	-	-
6	Colusa*	12 \$	·	۸	۸	-	-	-	۸	-	-	-	-	-	-	-	-	-
7	Contra Costa*	388 \$		67	339	257	27	118	327	74	40	-	۸	-	۸	۸	-	-
8	Del Norte* El Dorado*	29 \$ 28 \$		23 15	<u>25</u>	17 22	-	۸	29 27	-	<del>-</del>	-	-	-	<u>-</u>	-	-	-
10	Fresno*	587 \$		^	62	472	14	261	534	76	72	-	-	-	-	-	-	24
11	Glenn*	93 \$		39	82	18	٨	۸	33	-	-	-	-	-	-	-	-	-
12	Humboldt*	144 \$		41	110	68	22	66	133	۸	16	-	۸	٨	-	۸	-	-
13	Imperial*	113 \$	·	79	28	14	۸	71	102	-	-	-	-	-	-	-	-	-
14 15	Inyo* Kern*	12   \$ 375   \$	,	136	265	124	18	- 145	270	- 64	27	- -	-	-	- -	-	-	-
16	Kings*	71 \$	, ,	^	53	36	٧	13	40	15	-	-	-	-	-	-	-	-
17	Lake	31 \$	,	٨	29	-	-	-	-	-	-	-	-	-	-	-	-	-
18	Lassen*^																	
19	Los Angeles*	8,296 \$	67,637,072	4,432	4,504	1,705	308	2,220	5,181	199	-	37	28		-	122	-	-
20	Madera* Marin*	165 \$ 102 \$		43	27 88	102 37	٨	12 12	152 49	- ^	- ^	-	-	-	<del>-</del>	-	-	-
22	Mariposa*	38 \$		۸ 43	21	12	٨	۸	36		-	- -	- -	- -		-	<del>-</del>	-
23	Mendocino	128 \$		73	120	-	-	-	-	-	-	-	-	-	-	-	-	-
24	Merced*	176 \$	912,622	60	76	66	18	21	156	-	-	-	-	-	-	-	-	-
25	Modoc*	15   \$	44,624	-	-	۸	٨	۸	15	-	-	-	-	-	-	-	-	-
26 27	Mono^ Monterey	252 \$	872,367	137	183		-	-		-	_	<u>-</u>	_	_	_	_	<u>-</u>	
28	Napa*	35 \$	·	۸ ۱۵/	20	14	<u>-</u>	^	20	-	^	<u>-</u>	<u>-</u>	-	<u>-</u>	-	<u>-</u>	-
29	Nevada*	73 \$		36	57	33	٨	۸	41	-	-	-	-	-	-	-	-	-
30	Orange*	1,730 \$		673	1,181	382	102	275	813	73	18	-	-	-	۸	-	-	-
31	Placer*	145   \$	607,628	76	127	۸	۸	۸	37	۸	-	-	-	-	-	-	-	-
32	Plumas*^ Riverside*	2,487 \$	9,546,313	892	1,906	439	32	505	1,283	104	^	_	۸	_	_	_		_
34	Sacramento*	901 \$		313	723	342	24	217	420	13	- · · · · · · · · · · · · · · · · · · ·	-	-	-	<u>-</u>	-	<u>-</u>	-
35	San Benito*^	7	0,02.7000	3.23		0.12												
36	San Bernardino*	1,904 \$		745	1,712	343	63	431	1,045	207	13	-	۸	-	۸	۸	-	-
37	San Diego*	1,626 \$	9,564,043	543	1,381	217	44	346	607	75	42	128	۸	-	۸	12	-	-
	San Francisco* San Joaquin*	278 \$ 756 \$	, ,	214 134	218 665	32 156	28	18 96	53 322	16	^	-	- ^	Λ	^	-	<u>-</u>	
	San Luis Obispo*	346 \$		239	310	73	12	42	120	۸	-	-	٨	-	-	-	-	-
41	San Mateo*	102 \$		29	42	72	14	41	83	12	۸	-	۸	٨	-	-	-	-
	Santa Barbara*	357 \$		161	293	81	17	51	114	٨	-	-	۸	-	-	-	-	-
43	Santa Clara*	817 \$		700	807 57	-	-	-	-	-	-	-	-	-	-	-	-	-
44	Santa Cruz Shasta*	73 \$ 82 \$		62 12	60	50	۸	33	- 59	^	<del>-</del>	-	-	-	<del>-</del>	-	<u>-</u>	^
46	Sierra**	- \$		-	-	-	-	-	-	-	-	-	-	-	-	-	-	-
47	Siskiyou*	67 \$	·	39	50	13	-	۸	31	-	-	-	-	-	-	-	-	-
48	Solano*	217 \$		82	192	75	12	31	115	۸	۸	۸	۸	-	۸	-	-	۸
49	Sonoma Stanislaus*	167 \$	·	103	161	-	-	-	- 170	-	-	-	-	-	-	-	-	-
50 51	Stanislaus* Sutter***	199 \$ - \$	, ,	93	116	98	20	86	179	-	- -	-	-	-	<del>-</del>	-	<u>-</u>	_
52	Tehama	16 \$		-	16	-	-	-	-	-	-	-	-	-	-	-	-	-
53	Trinity*	14 \$		-	-	۸	٨	۸	14	-	-	-	-	-	-	-	-	-
54	Tulare*	146 \$	·	43	123	89	۸	31	114	-	-	-	-	-	-	-	-	
55	Tuolomne*	19 \$					٨	۸	18	- 14	-	-	-	-	-	-	-	-
56 57	Ventura* Yolo*	309 \$ 94 \$		130 48	212 65	184 51	٨	85 34	233 80	14	-	-	-	-	<del>-</del>	-	-	-
	Sutter/Yuba*	45 \$	·	۸ 48	34	۸	<u>-</u>	۸	15	- -	-	-	-	-	-	-	<u>-</u>	-
	atewide^^	24,935 \$	,	10,790	17,159	5,949	873	5,475	13,412	1,025	295	175	65	٨	16	148	٨	42

<sup>\*</sup> Counties currently submitting claims with the 'KTA' Demonstration Project Identifier.

<sup>\*\*</sup> Sierra - There is no data listed for Sierra County (Code 46) because Placer County (Code 31) acts as the MHP for both counties and submits service claims for Medi-Cal beneficiaries in both counties.

<sup>\*\*\*</sup> Sutter - There is no data listed for Sutter County (Code 51) because Sutter/Yuba is a combined MHP pursuant to the joint powers agreement between those two counties. All Medi-Cal specialty mental health services claims for Medi-Cal beneficiaries in both counties are submitted under Yuba County's code (Code 58).

<sup>^</sup> Data in the cells have been suppressed to protect patient privacy.

<sup>^^</sup> The Statewide totals shown reflect the actual Statewide totals and incorporates any County data that may have been suppressed.

# **Katie A. Services Report Technical Definitions**

#### Data Source:

Short Doyle Medi-Cal II (SD2), Copy of Production Database

## Methodology:

- 1. The SD2 Copy of Production Database is queried for Payer Claim Control Numbers (ID numbers that are unique to each service line) found with a Demonstration Project Identifier (DPI) value set to "KTA" and/or claimed with Intensive Care Coordination (T1017, HK) or Intensive Home Based Services (H2015, HK) services
- 2. The query filters out voided, replaced, and denied claims

## Query Methodology:

- 1. This report defines the subclass as the total number of youth linked to claims with a DPI of "KTA" or claims billed with either Intensive Care Coordination or Intensive Home Based Services that were adjudicated and approved through the SDMC claiming system
- 2. Not all counties have implemented the "KTA" claim indicator so their claims may be under reported for services other than ICC and IHBS
- **3.** While this report provides information on a county by county basis, it does not provide information regarding the factors that lead to possible differences among counties in their implementation of ICC and IHBS and provision of other Specialty Mental Health Services (SMHS) to subclass members
- **4.** Claims were being denied due to use of a secondary modifier with ICC and IHBS claims. A SDMC system change was implemented on 5/30/14 to correct this and Counties are in the process of submitting replacement claims
- · These service modifiers indicated Telephone or Community
- · The claiming policy has been updated as follows:
- "ICC and IHBS should be provided in the community and may be provided via telehealth and telephone in instances consistent with TCM and Mental Health Services. Activities unique to ICC and IHBS, such as the Children and Family Team, should be performed face to face as often as possible to address the needs of the child and achieve the level of intensity that these services require."
- **5.** Claim lag: In the Short Doyle Medi-Cal II data system, there is typically claim lag between claim approval and the month of service, so the more recent month totals are typically less than older service month totals