# Katie A. Specialty Mental Health Services Report - Fiscal Year 2016/2017 Report run on 10/22/2018

### Overview

The Katie A. v Bonta lawsuit Settlement Agreement – in place since December 2011 - outlines a series of actions that are intended to transform the way children and youth who are in foster care or who are at imminent risk of foster care placement receive access to mental health services consistent with a Core Practice Model (CPM) that creates a coherent and all-inclusive approach to service planning and delivery. The Settlement Agreement also specifies that children and youth who meet subclass criteria (as defined in the Settlement Agreement) are eligible to receive Intensive Care Coordination (ICC), Intensive Home Based Services (IHBS), and Therapeutic Foster Care (TFC) (once approved as a Medi-Cal service). County MHPs are required to provide ICC and IHBS services to subclass members. MHPs provide ICC and IHBS and claim federal reimbursement through the Short-Doyle/Medi-Cal (SDMC) claiming system.

The Department of Health Care Services' (DHCS) Mental Health Services Division (MHSD) Information Notice 13-11 instructed counties of the Short-Doyle/Medi-Cal (SDMC) system changes required to support the implementation of ICC and IHBS which included submitting claims with a Demonstration Project Identifier (DPI) of "KTA" and procedure codes (T1017, HK) for Intensive Care Coordination and (H2015, HK) for Intensive Home Based Services.

# **Purpose of Report**

This report displays metrics associated with approved claims for services provided to the Katie A. subclass members. It will be updated monthly and posted during the second week of every month beginning in March 2014.

Some important objectives of the Katie A. Settlement Agreement are to collect existing data specific to the subclass in order to evaluate utilization and timely access to appropriate care and to post data that is useful to counties, stakeholders, and State departments in addressing the needs of subclass members. This report is one of many activities the State has undergone in order to achieve these objectives. Subject to some important limitations, this report provides information regarding the number of subclass members and their service utilization. It also includes service utilization by county and this assists in gauging counties' progress implementing ICC and IHBS.

While this report provides valuable information, it is important to note that there are factors, such as claim lag of up to 12 months, which must be considered. In addition, while this report provides information on a county by county basis, it does not provide information regarding the factors that lead to possible differences among counties in their implementation of ICC and IHBS and provision of other Specialty Mental Health Services (SMHS) to subclass members.

# **Report Highlights**

- ► The number of subclass members for this reporting period is 21,374 (statewide) compared to 21,373 for the last reporting period. This is an increase of 1 subclass members.
- ► Total approved amount to date is \$205,647,356 (statewide) compared to \$205,685,499 for the last reporting period. This is a decrease of \$38,143.
- ► The total amount of ICC minutes provided to subclass members to date is 26,885,281 (statewide) compared to 26,876,104 for the last reporting period. This is an increase of 9,177 minutes.
- ► The total amount of IHBS minutes provided to subclass members to date is 28,240,195 (statewide) compared to 28,231,163 for the last reporting period. This is an increase of 9,032 minutes.
- ► The number of subclass members that have received ICC to date is 15,449 (statewide) compared to 15,447 for the last reporting period. This is an increase of 2 subclass members.

# Katie A. Specialty Mental Health Services Report - Fiscal Year 2016/2017

### Report run on 10/22/2018

- ► The number of subclass members that have received IHBS to date is 11,018 (statewide) compared to 11,016 for the last reporting period. This is an increase of 2 subclass members.
- ▶ The total number of counties with approved claims for ICC and/or IHBS is 51.
- ▶ The total number of counties using the KTA Demonstration Project Identifier is 49.

#### **Definitions**

- Approved Service Claims: The total number of approved service lines adjudicated through the SDMC claiming system regardless of minutes or duplicate subclass member counts.
- Total Amount of Approved Katie A Services: The sum of all total approved amounts by the SDMC claiming system for claims with a DPI of "KTA" or claims billed with either Intensive Care Coordination or Intensive Home Based Services.
- Approved ICC & IHBS Minutes\*: The total number of approved Intensive Care Coordination and Intensive Home Based Services minutes adjudicated through the SDMC claiming system.
- Unduplicated Katie A. Subclass Members: The total number of unique Katie A subclass members linked to claims adjudicated and approved through the SDMC claiming system in a particular month (bar graph charts) or for previous 12 months (county table).
- SMHS Provided to Katie A. Subclass Members: Any Specialty Mental Health Services adjudicated and approved through the SDMC claiming system with the "KTA" DPI or billed with either Intensive Care Coordination or Intensive Home Based Services.
- \* Please see Page 72 of the MHSD Medi-Cal Billing Manual for more information on SMHS procedures.

# Notes Updated: May 31, 2018

- 1) Claims were being denied due to use of a secondary modifier with ICC and IHBS claims. These service modifiers indicated Telephone or Community. The claiming policy has been updated as follows: ICC and IHBS should be provided in the community and may be provided via telehealth and telephone in instances consistent with TCM and Mental Health Services. Activities unique to ICC and IHBS, such as the Children and Family Team, should be performed face to face as often as possible to address the needs of the child and achieve the level of intensity that these services require. A SDMC system change was implemented on 5/30/14 to correct this and Counties are in the process of submitting replacement claims.
- 2) There is typically claim lag between claim approval and the month of service, so the more recent month totals are typically less than older service month totals.
- 3) Not all counties have implemented the "KTA" claim indicator so their claims may be under reported for services other than ICC and IHBS.
- 4) County Table (pages 9 11) data elements have been suppressed or combined in county regions to protect client privacy. The OOC County Tables (formerly pages 12 14) have been removed to protect client privacy.
- 5) As of 3/1/2016 the query methodology was updated to search for "HK" modifiers (which indicate ICC and IHBS services) in 837 claim file primary, secondary and tertiary modifier positions. Previously, only the primary modifier position was queried for "HK" modifiers.
- 6) The "Approved Service Claims for Katie A. Subclass Members Count of service lines by Month of Submission" (page 3) are zero in July 2016. This submission rate is due to instructions that were provided to the counties and providers to delay submission of claims until new rate tables were approved. In July 2016, counties and providers did not submit claims from July 1st to July 16th. The delay in claim submissions has no impact on services provided to clients.

Please contact Medi-Cal County Claims Customer Service (MedCCC) at MedCCC@dhcs.ca.gov or 916-650-6525 for any questions regarding this report.

# Katie A. Specialty Mental Health Services Report - Fiscal Year 2016/2017

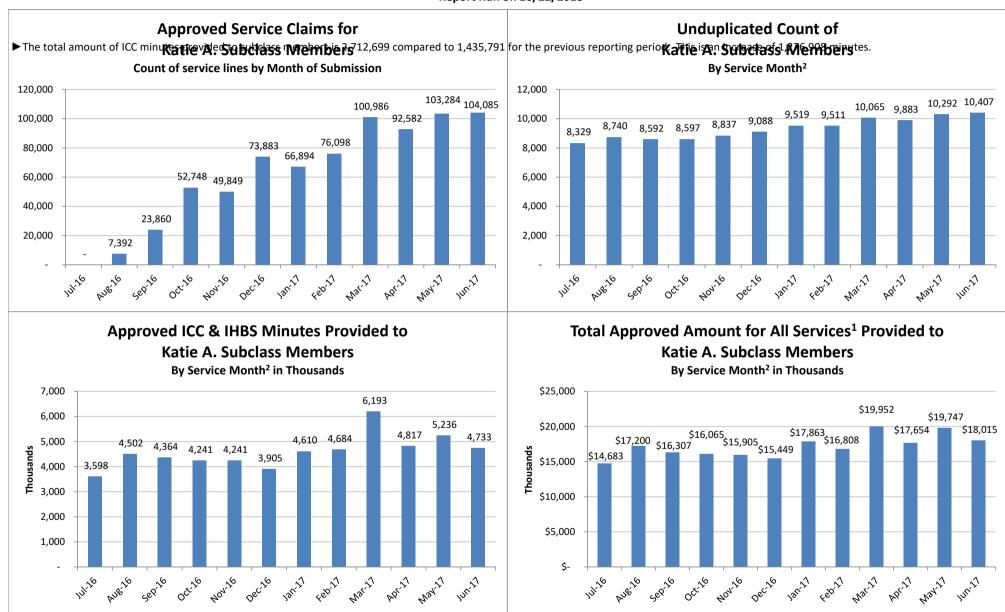
## Report run on 10/22/2018

7) Children that are not part of the Katie A. Subclass might be included in this report due to a small amount of queried SMHS claims for ICC and IHBS services that do not have a Katie A DPI. Per MHSUDS Information Notice # 16-004 dated February 5, 2016 – "... neither membership in the Katie A. class or subclass is a prerequisite to receiving medically necessary ICC and IHBS services, and therefore a child need not have an open child welfare services case to be considered for receipt of these services."

# SMHS Provided to Katie A. Subclass Members by Month

Procedure Codes H2015 (IHBS)/T1017 (ICC), Modifier HK; And Claims Submitted with DPI Element "KTA"

Report Run on 10/22/2018



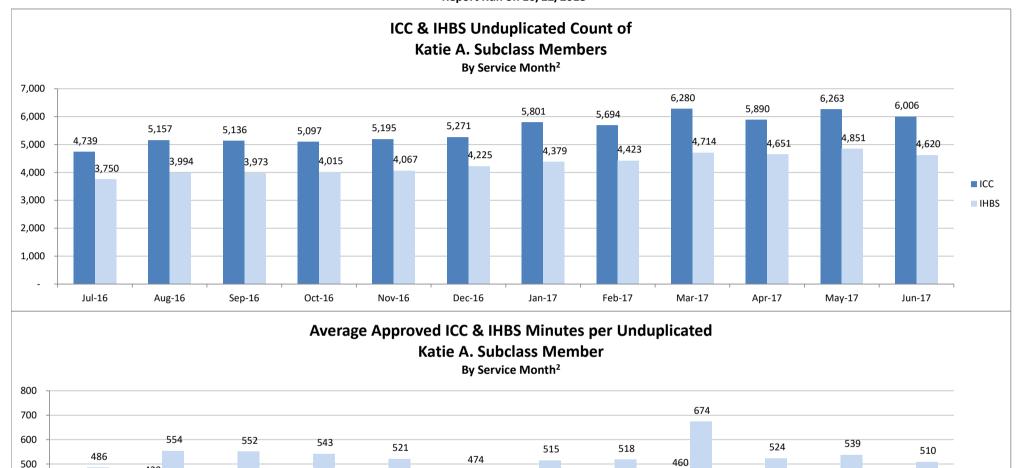
<sup>&</sup>lt;sup>1</sup> All services are defined as any services billed on a claim with a "KTA" Demonstration Project Identifier or ICC, IHBS services.

<sup>&</sup>lt;sup>2</sup> Recent service months are affected by claim lag and, in general, do not represent the entire amount of services performed at the time this report is run. Please see the "Notes Updated" section on page 2 of this report for more information on claim lag or systemic issues that may be currently affecting claiming.

# SMHS Provided to Katie A. Subclass Members by Month

Procedure Codes H2015 (IHBS)/T1017 (ICC), Modifier HK; And Claims Submitted with DPI Element "KTA"

Report Run on 10/22/2018



389

Oct-16

386

Nov-16

347

Dec-16

429

Aug-16

362

Jul-16

400

300 200 100 407

Sep-16

390

Jan-17

403

Feb-17

Mar-17

401

May-17

379

Jun-17

■ ICC

IHBS

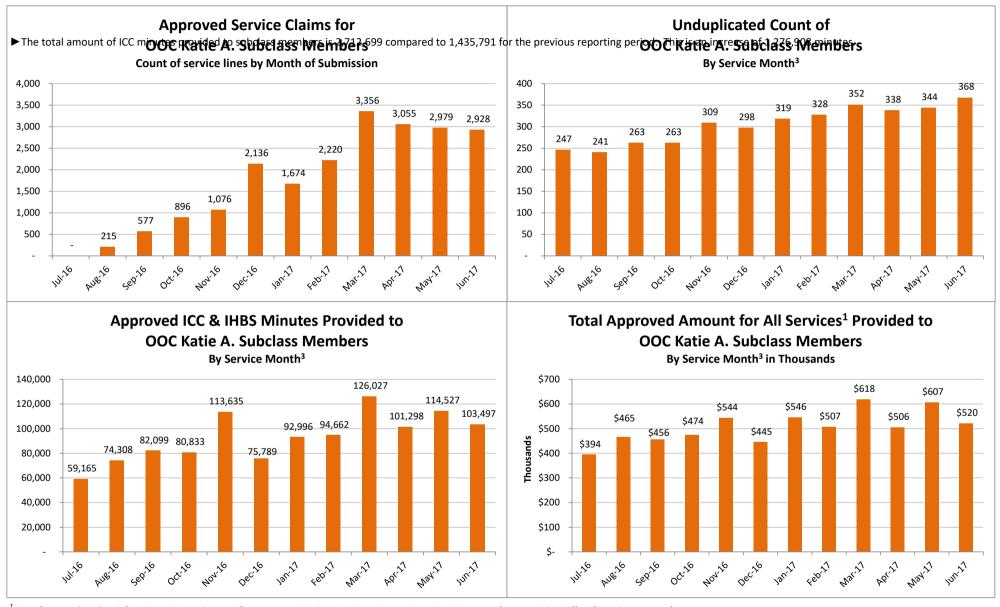
387

Apr-17

<sup>&</sup>lt;sup>1</sup> All services are defined as any services billed on a claim with a "KTA" Demonstration Project Identifier or ICC, IHBS services.

<sup>&</sup>lt;sup>2</sup> Recent service months are affected by claim lag and, in general, do not represent the entire amount of services performed at the time this report is run. Please see the "Notes Updated" section on page 2 of this report for more information on claim lag or systemic issues that may be currently affecting claiming.

# SMHS Provided to Katie A. Subclass Members Treated Out of County (OOC)<sup>1</sup> by Month Procedure Codes H2015 (IHBS)/T1017 (ICC), Modifier HK; And Claims Submitted with DPI Element "KTA" Report Run on 10/22/2018



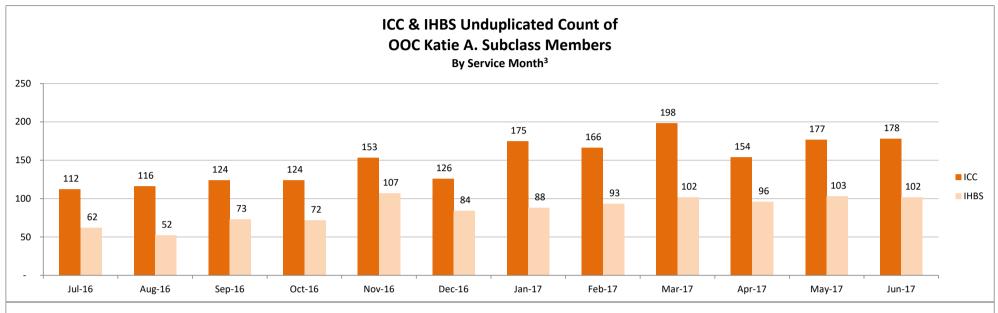
<sup>&</sup>lt;sup>1</sup>Out of County (OOC) is defined as a claim submitted for a Katie A. Subclass Member where the Medi-Cal county of responsibility differs from the county of service.

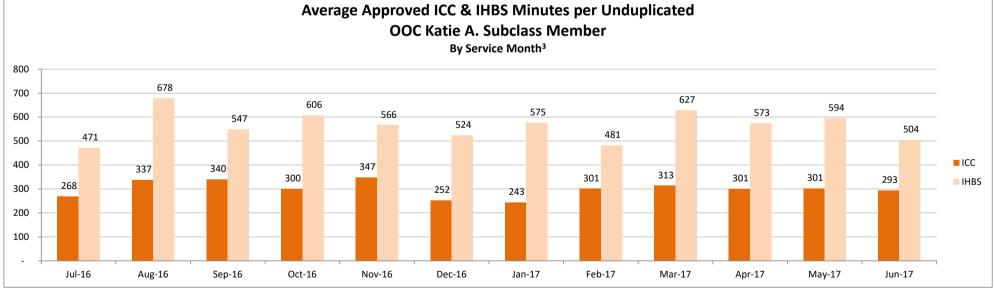
<sup>&</sup>lt;sup>2</sup> All Services is defined as any services billed on a claim with a "KTA" Demonstration Project Identifier or ICC, IHBS services.

<sup>&</sup>lt;sup>3</sup> Recent service months are affected by claim lag and, in general, do not represent the entire amount of services performed at the time this report is run. Please see the "Notes Updated" section on page 2 of this report for more information on claim lag or systemic issues that may be currently affecting claiming.

<sup>^</sup> Data has been suppressed to protect patient privacy.

# SMHS Provided to Katie A. Subclass Members Treated Out of County (OOC)<sup>1</sup> by Month Procedure Codes H2015 (IHBS)/T1017 (ICC), Modifier HK; And Claims Submitted with DPI Element "KTA" Report Run on 10/22/2018





<sup>&</sup>lt;sup>1</sup>Out of County (OOC) is defined as a claim submitted for a Katie A. Subclass Member where the Medi-Cal county of responsibility differs from the county of service.

<sup>&</sup>lt;sup>2</sup> All Services is defined as any services billed on a claim with a "KTA" Demonstration Project Identifier or ICC, IHBS services.

<sup>&</sup>lt;sup>3</sup> Recent service months are affected by claim lag and, in general, do not represent the entire amount of services performed at the time this report is run. Please see the "Notes Updated" section on page 2 of this report for more information on claim lag or systemic issues that may be currently affecting claiming.

<sup>^</sup> Data has been suppressed to protect patient privacy.

#### Total Units of SMHS Provided to Katie A. Subclass Members by County of Service

For Service Months July 2016 - June 2017 Report Run on 10/22/2018

#	County Name	Unique Katie A. Subclass Members	Total Approved Amount	IHBS (Minutes)	ICC (Minutes)	Case Management/ Brokerage (Minutes)	Crisis Intervention (Minutes)	Medication Support Services (Minutes)	Mental Health Services (Minutes)	Therapeutic Behavioral Services (Minutes)	Crisis Stabilization (Hours)	Day Rehabilitation - Full Day (Hours)	Day Treatment Intensive - Full Day (Hours)	Adult Residential Treatment Services (Days)	Crisis Residential Treatment Services (Days)	Hospital Inpatient (Days)	Hospital Inpatient Admin (Days)	Psychiatric Health Facility (Days)
1	Alameda*	531	\$ 10,238,037	248,349	538,177	126,325	14,823	50,844	2,492,416	209,871	1,437	۸	۸	۸	۸	۸	۸	۸
3	Alpine Amador*	- 31	\$ 184,062	50,421	30,240	-	-	-	8,614	-	-	-	-	-	-	-	-	-
4	Butte*	207	\$ 1,412,158	189,521	77,121	7,877	3,995	34,333	357,251	۸	۸	-	-	-	-	-	-	-
5	Calaveras*	33	\$ 387,944	۸	9,307	13,345	۸	۸	27,288	۸	-	-	٨	-	-	-	-	-
6	Colusa*^																	
7	Contra Costa*	432	\$ 10,708,158	492,616	611,724	407,758	8,436	62,844	2,099,666	979,981	1,702	۸	۸	-	-	-	-	-
9	Del Norte* El Dorado*	23 52	\$ 373,066 \$ 526,394	127,397 100,685	7,360 8,160	4,071 40.007		^	22,209 97,346	-	-	-	-	-	-	-	-	-
10	Fresno*	678	\$ 7,919,419	۸	7,804	697,188	5,121	70,677	1,740,507	521,460	3,897	-	۸	-	-	-	-	295
11	Glenn*	48	\$ 234,143	27,987	28,142	1,628	۸	۸	36,029	-	-	-	-	-	-	-	-	-
12	Humboldt*	167	\$ 3,517,365	487,639	131,906	88,670	8,024		462,686	۸	316	-	۸	۸	-	۸	-	۸
13 14	Imperial*	115	\$ 797,998	51,729	2,258	1,716	۸	24,546	105,712	-	-	-	-	-	-	-	-	-
15	Kern*	251	\$ 2,099,233	76,975	38,129	38,778	8,724	37,299	405,842	104,171	566	-	_	-	-	-	-	Λ
16	Kings*	53	\$ 255,127	17,297	12,749	7,209	۸ ۸	^	33,481		-	-	-	-	-	-	-	-
17	Lake	41	\$ 149,542	24,455	44,064	-	-	-	-	-	-	-	-	-	-	-	-	-
18	Lassen*^																	
19 20	Los Angeles* Madera*	6,126 178	\$ 63,055,021	13,071,865	13,840,835 33,391	64,402 65.109	56,634	276,605 3,480	4,074,439 136,244	389,946	-	4,200	4,968	-	-	-	-	-
21	Madera* Marin*	94	\$ 511,556 \$ 1,020,139	39,226	95,012	31,637	^	3,480 4,400	79,300		^	<u>-</u>	-	-	-	-	-	-
22	Mariposa*	31	\$ 199,259	۸	3,685	۸ ۸	۸	^	31,679	-	-	-	-	-	-	-	-	-
23	Mendocino	141	\$ 590,423	111,805	155,412	-	-	-		-	-	-	-	-	-	-	-	-
24	Merced*	178	\$ 1,162,213	124,265	65,147	18,425	۸	1,533	147,126	-	-	-	-	-	-	-	-	-
25 26	Modoc*^																	
27	Mono^ Monterey	338	\$ 1,643,457	231,443	433,955	_	_	_	_	_	_	_	_	_	_	_	_	_
28	Napa*	35	\$ 488,655	۸ ۸	31,544	6,233	۸	5,754	48,111	۸	٨	-	۸	-	-	-	-	-
29	Nevada*	45	\$ 365,153	10,557	16,265	35,111	-	3,746	84,572	-	-	-	-	-	-	-	-	-
30	Orange*	1,250	\$ 6,350,268	262,486	376,416	196,968	35,956	100,796	1,154,799	233,565	۸	-	-	-	۸	-	-	-
31 32	Placer* Plumas*^	146	\$ 754,765	98,337	86,279	6,918	-	۸	48,618	۸	-	-	-	-	-	-	-	-
33	Riverside*	2,323	\$ 8,781,844	1,519,278	1,262,296	389,344	6,521	146,973	1,261,289	572,703	۸	_	٨	_	_	-	_	_
34	Sacramento*	583	\$ 4,530,163	662,359	832,528	865,843	4,051	153,939	1,782,543	^	-	-	-	-	-	-	-	-
35	San Benito*^																	
36	San Bernardino*	1,503	\$ 12,285,967	2,425,145	1,961,444	286,064	30,063	129,120	3,007,165	953,127	614	۸	٨	-	٨	۸	-	۸
37 38	San Diego* San Francisco*	1,800 279	\$ 14,987,346 \$ 15,216,081	824,043 1,861,227	2,352,745 611,950	33,406 26,298	5,981	161,508 2,238	840,119 141,404	308,891	1,105	138,948	٨	-	٨	87	-	٨
39	San Joaquin*	537	\$ 2,873,535	148,399	214,247	88.752	10.834	41.962	663.876	44.097	-	-	۸	-	-	-	-	-
40	San Luis Obispo*	277	\$ 3,800,248	904,088	291,451	19,938	3,529	29,955	298,617	39,505	-	-	۸	-	-	-	-	۸
41	San Mateo*	127	\$ 2,044,604	73,898	19,839	48,392	۸	20,206	193,958	52,726	۸	۸	۸	۸	-	-	-	-
42	Santa Barbara*	301	\$ 2,801,708	436,153	259,769	43,116	8,756		319,425	73,588	۸	-	۸	-	۸	-	-	-
43 44	Santa Clara* Santa Cruz*	833 81	\$ 8,488,941 \$ 1,003,700	1,749,190 252,205	1,327,733 53,380	^	-	-	^	-	-	-	-	-	-	-	-	-
45	Shasta*	87	\$ 1,039,837	30,667	104,345	40,562	^	14,078	148,017	^	-	-	-	-	-	-	-	۸
46	Sierra**	-	\$ -	-	=	ė	-	-		-	-	-	-	-	-	-	-	-
47	Siskiyou*	29	\$ 147,723	11,486	7,237	2,087	۸	۸	16,589	-	-	-	-	-	-	-	-	-
48 49	Solano* Sonoma	197 205	\$ 2,724,155 \$ 988,865	212,533 294,941	172,206 162,263	25,351	۸	8,980	346,139	۸	^	۸	۸	-	۸	-	-	^
50	Sonoma Stanislaus*	198	\$ 2,852,976	361,804	172,381	60,631	16,124	15,409	536,159	47,799	^	-	۸	-	-	-	-	^
51	Sutter***	-	\$ -	-	-	-	-	-	-	,133	-	-	-	-	-	-	-	-
52	Tehama	78	\$ 23,501	-	13,145	-	-	-	-	-	-	-	-	-	-	-	-	-
53	Trinity*	22	\$ 68,120		-	۸	-	۸	27,627	-	-	-	-	-	-	-	-	-
54 55	Tulare* Tuolomne*	153 20	\$ 1,034,459 \$ 162,004	77,329 22,623	79,495 2,018	64,007	3,386	16,756	192,287 26,140	۸	-	-	-	-	-	-	-	-
56	Ventura*	341	\$ 162,004	377,942	218,399	122,381	^	28,867	726,211	58.605	-	-	-	-	-	-	-	
57	Yolo*	76	\$ 399,112	74,517	44,651	6,581	۸	Λ	55,450	^	-	-	-	-	-	-	-	-
58	Sutter/Yuba*	52	\$ 331,346	٨	28,012	10,808	۸	5,736	38,027	-	-	-	-	-	-	-	-	-
S	tatewide^^	21,374	\$ 205,647,356	28,240,195	26,885,281	4,005,145	252,732	1,562,138	24,353,504	4,890,390	10,599	148,778	54,626	۸	421	194	۸	1,258

<sup>\*</sup> Counties currently submitting claims with the 'KTA' Demonstration Project Identifier.

<sup>\*\*</sup> Sierra - There is no data listed for Sierra County (Code 46) because Placer County (Code 31) acts as the MHP for both counties and submits service claims for Medi-Cal beneficiaries in both counties.

<sup>\*\*\*</sup> Sutter - There is no data listed for Sutter County (Code 51) because Sutter/Yuba is a combined MHP pursuant to the joint powers agreement between those two counties. All Medi-Cal specialty mental health services claims for Medi-Cal beneficiaries in both counties are submitted under Yuba County's code (Code 58).

<sup>^</sup> Data in the cells have been suppressed to protect patient privacy.

<sup>^^</sup> The Statewide totals shown reflect the actual Statewide totals and incorporates any County data that may have been suppressed.

#### Total Approved Amounts of SMHS Provided to Katie A. Subclass Members by County of Service

For Service Months July 2016 - June 2017 Report Run on 10/22/2018

#	County Name	Unique Katie A. Subclass Members	Total Approved Amount	IHBS	ıcc	Case Management/ Brokerage	Crisis Intervention	Medication Support Services	Mental Health Services	Therapeutic Behavioral Services		Day Rehabilitation	Day Treatment Intensive	Adult Residential Treatment Services	Crisis Residential Treatment Services	Hospital Inpatient	Hospital Inpatient Admin	Psychiatric Health Facility
1	Alameda*	531	\$ 10,238,037	\$ 634,363	\$ 1,112,379	\$ 244,814	\$ 49,478	\$ 225,906	\$ 6,286,857	\$ 517,438	\$ 302,475	٨		٨	۸	۸	^	٨
2	Alpine	-	\$ -	\$ -	\$ -	\$ -	\$ -	\$ -	\$ -	\$ -	\$ -	\$ -	\$ -	\$ -	\$ -	\$ -	\$ -	\$ -
3	Amador* Butte*	31 207	\$ 184,062 \$ 1,412,158	\$ 99,408 \$ 323,556	\$ 58,098	^ 11.011	s 12.656	\$ 144,546	\$ 18,518 \$ 725,084	۰ ۸	\$ -	\$ -	\$ -	T	\$ - \$ -	7	\$ - \$ -	\$ - \$ -
5	Calaveras*	33	\$ 1,412,158	\$ 323,550 A	\$ 137,746 \$ 22,051	\$ 14,811 \$ 32,116	\$ 12,050 ^	\$ 144,546 ^	\$ 725,084 \$ 68.819	۸	ė .	\$ -	\$ -		\$ -		\$ -	\$ -
6	Colusa*^	33	3 387,344	**	\$ 22,031	3 32,110			3 08,813		, -	· -		· -		· ·	, -	· -
7	Contra Costa*	432	\$ 10,708,158	\$ 1,302,830	\$ 1,046,260	\$ 751,687	\$ 31,149	\$ 292,123	\$ 5,363,273	\$ 1,629,294	\$ 161,181	٨	۸	Ś -	\$ -	Ś -	Š -	\$ -
8	Del Norte*	23	\$ 373,066	\$ 284,095	\$ 13,213	\$ 7,270	۸	۸	\$ 49,332	\$ -	\$ -	\$ -	\$ -	\$ -	\$ -	\$ -	\$ -	\$ -
9	El Dorado*	52	\$ 526,394	\$ 214,987	\$ 17,394	\$ 85,108	\$ -	٨	\$ 206,254	\$ -	\$ -	\$ -	\$ -	\$ -	\$ -	\$ -	\$ -	\$ -
10	Fresno*	678	\$ 7,919,419	۸	\$ 15,640	\$ 1,421,091	\$ 23,142		\$ 4,494,888	\$ 1,038,964	\$ 275,558	\$ -	۸	\$ -	\$ -	7	\$ -	\$ 245,393
11	Glenn*	48	\$ 234,143	\$ 73,888	\$ 57,885	\$ 3,398	۸	۸	\$ 95,285		\$ -	\$ -	\$ -		\$ -	т	\$ -	\$ -
12	Humboldt*	167 115	\$ 3,517,365	\$ 1,209,792 \$ 196,723	\$ 283,125 \$ 6,877	\$ 189,186 \$ 5,171	\$ 30,757	\$ 230,648 \$ 177,957	\$ 1,235,549 \$ 410.066	۸	\$ 24,992	\$ -	۸	۸	\$ -	۸	\$ -	۸
13 14	Imperial*	115	\$ 797,998	\$ 196,723	\$ 6,8//	\$ 5,1/1	A	\$ 177,957	\$ 410,066	\$ -	\$ -	\$ -	\$ -	\$ -	\$ -	\$ -	\$ -	\$ -
15	Kern*	251	\$ 2,099,233	\$ 219,309	\$ 88,188	\$ 88.508	\$ 37,123	\$ 198,407	\$ 1,158,011	\$ 256,019	\$ 52,334	\$ -	\$ -	\$ -	\$ -	\$ -	\$ -	۸
16	Kings*	53	\$ 255,127	\$ 40,649	\$ 19,381	\$ 12,930	^	۸ م	\$ 77,658	^	\$ -	\$ -	\$ -	\$ -	\$ -	\$ -	\$ -	\$ -
17	Lake	41	\$ 149,542	\$ 59,639	\$ 89,903	\$ -	\$ -	\$ -	\$ -	\$ -	\$ -	\$ -	\$ -	\$ -	\$ -	\$ -	\$ -	\$ -
18	Lassen*^																	
19	Los Angeles*	6,126	\$ 63,055,021	\$ 29,003,096	\$ 23,815,928	\$ 109,756	\$ 127,776	\$ 1,040,179	\$ 7,873,218	\$ 854,311	\$ -	\$ 79,946	\$ 150,810	\$ -	\$ -	\$ -	\$ -	\$ -
20	Madera*	178	\$ 511,556	\$ -	\$ 62,909	\$ 126,962	۸	\$ 15,764	\$ 304,213	\$ -	\$ -	\$ -	\$ -	\$ -	\$ -	\$ -	\$ -	\$ -
21	Marin* Mariposa*	94	\$ 1,020,139 \$ 199,259	\$ 120,728	\$ 382,351 \$ 11,276	\$ 69,934	٨	\$ 42,323	\$ 379,514 \$ 121.580	ć		\$ -	\$ - \$ -	\$ -	\$ - \$ -	7	\$ -	\$ - \$ -
23	Mendocino	141	\$ 590,423	\$ 260,941	\$ 329,481	· ·	Ġ .	Ġ .	\$ 121,560	\$ -	Ÿ	т	\$ -	\$ -	\$ -	т	\$ -	\$ -
24	Merced*	178	\$ 1,162,213	\$ 413,978	\$ 146,301	\$ 43.155	۸	\$ 7.968	\$ 489.919	\$ -	\$ -		\$ -	T	\$ -		\$ -	\$ -
25	Modoc*^		-,,	,,	7	,		7 .,,,,,,		Ī		,	·	Ī	T	7		
26	Mono^																	
27	Monterey	338	\$ 1,643,457	\$ 694,954	\$ 948,503	\$ -	\$ -	\$ -	\$ -	\$ -	\$ -	\$ -	\$ -	\$ -	\$ -	\$ -	\$ -	\$ -
28	Napa*	35	\$ 488,655	^	\$ 121,671	\$ 28,977	٨	\$ 35,175	\$ 206,576	٨	٨	\$ -	٨	\$ -	\$ -	\$ -	\$ -	\$ -
29 30	Nevada* Orange*	45 1,250	\$ 365,153 \$ 6,350,268	\$ 27,608 \$ 501,297	\$ 32,798 \$ 736,004	\$ 70,912 \$ 477,157	\$ - \$ 180,926	\$ 17,919 \$ 462,255	\$ 215,917 \$ 3,415,433	\$ 537,821	\$ -	\$ -	\$ -	\$ -	\$ -	\$ -	\$ -	\$ -
31	Placer*	1,250	\$ 6,350,268	\$ 314,206	\$ 256,861	\$ 477,157	\$ 180,926	\$ 462,255 ^	\$ 3,415,433	\$ 537,821 ^	¢ .	\$ -	\$ -	\$ -	¢ .	\$ -	\$ -	\$ -
32	Plumas*^	140	ý /5 <del>4</del> ,705	ý 31 <del>1</del> ,200	250,001	7 10,505	Ÿ		7 110,770		Ÿ	Ÿ	7	Ÿ	Ÿ	Ÿ	7	Ÿ
33	Riverside*	2,323	\$ 8,781,844	\$ 2,157,315	\$ 1,729,264	\$ 831,556	\$ 21,905	\$ 738,151	\$ 2,287,975	\$ 979,824	٨	\$ -	۸	\$ -	\$ -	\$ -	\$ -	\$ -
34	Sacramento*	583	\$ 4,530,163	\$ 781,707	\$ 717,654	\$ 696,687	\$ 10,053	\$ 348,075	\$ 1,954,597	۸	\$ -	\$ -	\$ -	\$ -	\$ -	\$ -	\$ -	\$ -
35	San Benito*^																	
36	San Bernardino*	1,503	\$ 12,285,967	\$ 3,154,039	\$ 1,995,791	\$ 538,479	\$ 106,633		\$ 4,209,420	\$ 1,341,655	\$ 22,488	٨	۸	\$ -	۸	۸	\$ -	۸
37	San Diego*	1,800	\$ 14,987,346	\$ 2,263,476	\$ 5,013,140 \$ 2,830,493	\$ 66,402	\$ 25,090	\$ 823,477	\$ 2,210,888	\$ 856,182	\$ 110,281	\$ 3,267,341	^	\$ -	^	\$ 112,604	\$ -	۸
38 39	San Francisco* San Joaquin*	279 537	\$ 15,216,081 \$ 2,873,535	\$ 11,552,103 \$ 338,409	\$ 2,830,493	\$ 104,597 \$ 171,740	\$ 28,089	\$ 20,898 \$ 191,964	\$ 707,991 \$ 1,567,343	\$ 66,768	\$ -	\$ -	۸ -	\$ -	\$ -	\$ -	\$ -	\$ -
40	San Luis Obispo*	277	\$ 3,800,248	\$ 1,856,489	\$ 739,454	\$ 70,516	\$ 7,474		\$ 862,808	\$ 85,017	\$ -	\$ -	۸	\$ -	\$ -	\$ -	\$ -	۸
41	San Mateo*	127	\$ 2,044,604	\$ 167,184	\$ 78,986	\$ 133,515	۸ ۸	\$ 152,471	\$ 678,721		۸	٨	۸	۸	\$ -	\$ -	\$ -	\$ -
42	Santa Barbara*	301	\$ 2,801,708	\$ 1,000,799	\$ 527,440	\$ 94,879	\$ 35,098	\$ 191,875	\$ 772,560	\$ 151,124	٨	\$ -	۸	\$ -	۸	\$ -	\$ -	\$ -
43	Santa Clara*	833	\$ 8,488,941	\$ 5,347,965	\$ 3,140,976	\$ -	\$ -	\$ -	\$ -	\$ -	\$ -	\$ -	\$ -	\$ -	\$ -	\$ -	\$ -	\$ -
44	Santa Cruz*	81	\$ 1,003,700	\$ 814,282	\$ 189,418	^	\$ -	\$ -	۸	\$ -	\$ -	\$ -	\$ -	\$ -	\$ -	7	\$ -	\$ -
45 46	Shasta* Sierra**	87 -	\$ 1,039,837	\$ 83,297	\$ 275,973	\$ 101,832	۸ خ	\$ 47,071	\$ 378,497	۸ .		7	\$ - \$ -		\$ - \$ -		\$ - \$ -	^
46	Sierra** Siskiyou*	29	\$ 147,723	\$ 46,747	\$ 21,019	\$ 6.344	,	ς -	\$ 67,393	- ب			\$ -	•	\$ -	'	\$ -	ý -
48	Solano*	197	\$ 2,724,155	\$ 566,126	\$ 492,215	\$ 70,653	^	\$ 64,646	\$ 1,256,933	۸ -	۸ -	۸ -	۸	\$ -	^	7	\$ -	^
49	Sonoma	205	\$ 988,865	\$ 660,461	\$ 328,404	\$ -	\$ -	\$ -	\$ -	\$ -	\$ -	\$ -	\$ -	\$ -	\$ -		\$ -	\$ -
50	Stanislaus*	198	\$ 2,852,976	\$ 747,933	\$ 312,373	\$ 153,945	\$ 49,156	\$ 84,287	\$ 1,346,139	\$ 61,984	۸	\$ -	^	\$ -	\$ -		\$ -	۸
51	Sutter***	-	\$ -	\$ -	\$ -	\$ -	\$ -	\$ -	\$ -	\$ -	\$ -	\$ -	\$ -	\$ -	\$ -	\$ -	\$ -	\$ -
52	Tehama	78	\$ 23,501	\$ -	\$ 23,501	\$ -	\$ -	\$ -	\$ -	\$ -	\$ -	\$ -	\$ -	\$ -	\$ -	7	\$ -	\$ -
53	Trinity*	22	\$ 68,120	\$ -	\$ -	^ 125 120	\$ -	^ 74.400	\$ 64,166	\$ -			\$ -		\$ -		\$ -	\$ -
54 55	Tulare*	153 20	\$ 1,034,459 \$ 162,004	\$ 196,055 \$ 69,000	\$ 154,199 \$ 4,765	\$ 125,128	\$ 12,597	\$ 74,198	\$ 470,586 \$ 77,668	ć			\$ - \$ -	•	\$ - \$ -	'	\$ - \$ -	\$ -
56	Tuolomne* Ventura*	341	\$ 162,004	\$ 939,239	\$ 4,765	\$ 256.890	٨	\$ 165.435	\$ 77,668	\$ 139,419	ş -	\$ -	\$ -	\$ -	\$ -	\$ -	\$ -	\$ -
57	Yolo*	76	\$ 399,112	\$ 141,562	\$ 417,477	\$ 13,293	^	۸ 105,435	\$ 2,023,213	γ 159,419 Λ	\$ -	\$ -	Š -	\$ -	Š -	Š -	Š -	Š -
58	Sutter/Yuba*	52	\$ 331,346	^	\$ 82,312	\$ 32,856	٨	\$ 41,221	\$ 148,820	\$ -	\$ -	\$ -	\$ -	\$ -	\$ -	\$ -	\$ -	\$ -
	Statewide^^	21,374	\$ 205,647,356	\$ 69,063,325	\$ 49,374,322	\$ 7,293,613	\$ 917,648	\$ 6,888,493	\$ 54,647,227	\$ 9,396,702	\$ 1,025,635	\$ 3,464,403	\$ 1,951,823	۸	\$ 122,258	\$ 279,504	۸	\$ 1,093,158

<sup>\*</sup> Counties currently submitting claims with the 'KTA' Demonstration Project Identifier.

<sup>\*\*</sup> Sierra - There is no data listed for Sierra County (Code 46) because Placer County (Code 31) acts as the MHP for both counties and submits service claims for Medi-Cal beneficiaries in both counties.

<sup>\*\*\*</sup> Sutter - There is no data listed for Sutter County (Code 51) because Sutter/Yuba is a combined MHP pursuant to the joint powers agreement between those two counties. All Medi-Cal specialty mental health services claims for Medi-Cal beneficiaries in both counties are submitted under Yuba County's code (Code 58).

<sup>^</sup> Data in the cells have been suppressed to protect patient privacy.

<sup>^^</sup> The Statewide totals shown reflect the actual Statewide totals and incorporates any County data that may have been suppressed.

#### Unique Katie A. Subclass Member Count by Type of SMHS Provided by County of Service

For Service Months July 2016 - June 2017 Report Run on 10/22/2018

1	# County Name	Unique Katie A. Subclass Members	Total Approved Amount	IHBS Subclass Member Count	ICC Subclass Member Count	Case Management/ Brokerage Subclass Member Count	Crisis Intervention Subclass Member Count	Medication Support Services Subclass Member Count	Mental Health Services Subclass Member Count	Therapeutic Behavioral Services Subclass Member Count	Crisis Stabilization Subclass Member Count	Day Rehabilitation Subclass Member Count	Day Treatment Intensive Subclass Member Count	Adult Residential Treatment Services Subclass Member Count	Crisis Residential Treatment Services Subclass Member Count	Hospital Inpatient Subclass Member Count	Hospital Inpatient Admin Subclass Member Count	Psychiatric Health Facility Subclass Member Count
1			\$ 10,238,037		253	203	38	117		40	48	۸	۸	٨	۸	۸	٨	۸
4			\$ -		-	-	-	-		-	-	-	-	-	-	-	-	-
\$   Contents   31   S											^	-	-	-	-	-	-	-
6 COLAN**   12   3   30   50   31   32   32   32   32   32   32   32											-	-	٨	-	-	-	-	-
8 Of Interes																		
10											39	۸	۸	-	-	-	-	-
10   Freeze   638   5   7391431   9   88   777   3   1   1   1   1   1   1   1   1   1							۸				-	-	-	-	-	-	-	-
121   Intended**   147   5   351/365   37   128   87   28   85   147   A   18   A   A   A   A   A   A   A   A   A				29			-				- 00	-	-	-	-	-	-	- 22
12   Impropole*   150   5   352/366   57   120   87   28   88   55   147				28							- 00		-			-	<u> </u>	-
13   Magerial*   11   15   797,998   72   19   17   86   102							28	85			16		۸	٨		۸	-	۸
15   Kery   221   S   209233   221   153   116   22   119   231   67   20	13 Imperial*				19	17	۸	86	102	-	-	-	-	-	-	-	-	-
10																		
12   Like							27	119			20	-	-	-	-	-	-	۸
Lussen**							^		38	^	-	-	-	-	-	-	-	-
150		41	3 143,342	13	40	-	-	-	-	-	-	-	-	-	-	-	-	-
22   Marina*	19 Los Angeles*	6,126	\$ 63,055,021	4,960	4,865	355	186	902	2,461	87	-	23	22	-	-	-	-	-
22   Margosa*   31   5   199,259   A   12   A   A   A   A   Bolderino   A				-							-	-	-	-	-	-	-	-
23   Mendocino											۸		-	-		-	-	-
26 Merced* 378 \$ 1,162,213 \$ 3 67 \$ 58						۸	۸	۸	30	-	-		-	-	-	-	-	-
25   Motock						- 50	^	- 20	170	-	-	-	-	-	-	-	-	-
26		178	3 1,102,213	33	07	38		20	170	_	_	-	-	_	_	_		_
28 Napa* 35 S 488,655 ^ 177 188 ^ 15 24 ^ ^ ^																		
29 Nevada*				215		-	-	-		-	-	-	-	-	-	-	-	-
30 Orange* 1,250 \$ 6,350,268 3848 598 435 106 256 863 881				۸			۸				۸	-		-	-	-	-	-
31 Placer* 146 \$ 754,765 77 132 20 ^ 332 ^											-		-		-	-	-	-
32 Plumst*h 33 Reviside* 2.23 \$ 8,781,844							- 106	Δ			-		-	-	-	-	<u> </u>	-
34 Saramento* 583 \$ 4,530,63 282 453 396 32 247 445 ^			7,						<u>-</u>									
35   San Bentra'no*											۸	-	۸	-	-	-	-	-
36 San Bernardino* 1,503 \$ 12,285,967 706 1,251 322 72 375 1,023 199 22 ^ ^ ^ ^ ^ ^ ^ ^ ^ ^ ^ ^ ^ ^ ^ ^ ^		583	\$ 4,530,163	282	453	396	32	247	445	۸	-	-	-	-	-	-	-	-
San Diagon   1,800   1,800   1,987,346   685   1,515   1.15   51   417   696   85   60   241   ^		4.500	42.205.057	705	4.254	222	70	275	4.022	100	22							
38  San Francisco* 279  \$ 15,216,081  231  235  36														-		70		^
39 San Joaquin* 537 \$ 2,873,535 184 317 250 34 118 357 18											-	- 241	-	-	-	- 20	-	-
41       San Mateo*       127       \$ 2,044,604       35       54       84       ^       53       103       13       ^       <							34				-	-	٨	-	-	-	-	-
42       Santa Barbara*       301       \$ 2,801,708       119       226       102       32       66       139       12       ^							14				-	-		-	-	-	-	۸
43 Santa Clara* 833 \$ 8,488,941 705 826							۸					۸		٨	-	-	-	-
44 Santa Cruz* 81 \$ 1,003,700 79 56 ^						102	32	66		12	^	-	۸	-	٨	-	-	-
45 Shasta* 87 \$ 1,039,837 24 64 60 ^ 39 70 ^						^	-	-		-	-		-		-	-	-	-
47 Siskiyou* 29 \$ 147,723 17 19 13 ^ ^ 24							۸	39	70	^	-	-	-	-	-	-	-	۸
48			\$ -				-			-	-	-	-	-	-	-	-	-
49     Sonoma     205     \$ 988,865     145     193     - <td< td=""><td></td><td></td><td></td><td></td><td></td><td></td><td></td><td></td><td></td><td></td><td>-</td><td>-</td><td>-</td><td>-</td><td>-</td><td>-</td><td>-</td><td>-</td></td<>											-	-	-	-	-	-	-	-
50     Stanislaus*     198     \$ 2,852,976     96     119     95     28     83     180     12     ^     -     ^     -<						97	^	41	155	^	^	۸	۸		۸	-	-	^
51     Sutter***     - \$						- 05	78	- 83	180	- 12	^	-	^		-	-	-	^
52 Tehama 78 \$ 23,501 - 78		-	\$ -	-	-	-	-	-		-	-		-			-	-	-
53 Trinity* 22 \$ 68,120 ^ - ^ - 7 21	52 Tehama		\$ 23,501	-	78	-	-	-		-	-	-	-	-	-	-	-	-
	53 Trinity*	22	\$ 68,120	-	-		-	۸	21		-	-	-	-	-	-	-	-
54 Tulare* 153 \$ 1,034,459 46 124 109 17 43 128 ^											-		-				-	-
55 Tuolomne* 20 \$ 162,004 13 14 ^ ^ ^ ^ 20											-	-	-	-	-	-	-	-
5b Ventura* 341 5 3,943,943 91 237 202 " 96 254 20											-	-	-	-	-	-		-
58 Sutter/Yuba*				۸ +3			۸	13			-			-			-	-
Statewide^ 21,374 \$ 205,647,356 11,018 15,449 5,056 840 4,412 11,218 1,022 335 280 77 ^ 19 34	Statewide^^		\$ 205,647,356	11,018	15,449		840		11,218	1,022	335	280	77	۸	19	34	۸	58

<sup>\*</sup> Counties currently submitting claims with the 'KTA' Demonstration Project Identifier.

<sup>\*\*</sup> Sierra - There is no data listed for Sierra County (Code 46) because Placer County (Code 31) acts as the MHP for both counties and submits service claims for Medi-Cal beneficiaries in both counties.

<sup>\*\*\*</sup> Sutter - There is no data listed for Sutter County (Code 51) because Sutter/Yuba is a combined MHP pursuant to the joint powers agreement between those two counties. All Medi-Cal specialty mental health services claims for Medi-Cal beneficiaries in both counties are submitted under Yuba County's code (Code 58).

<sup>^</sup> Data in the cells have been suppressed to protect patient privacy.

<sup>^^</sup> The Statewide totals shown reflect the actual Statewide totals and incorporates any County data that may have been suppressed.

# **Katie A. Services Report Technical Definitions**

#### **Data Source:**

Short Doyle Medi-Cal II (SD2), Copy of Production Database

# Methodology:

- 1. The SD2 Copy of Production Database is queried for Payer Claim Control Numbers (ID numbers that are unique to each service line) found with a Demonstration Project Identifier (DPI) value set to "KTA" and/or claimed with Intensive Care Coordination (T1017, HK) or Intensive Home Based Services (H2015, HK) services
- 2. The query filters out voided, replaced, and denied claims

# Query Methodology:

- 1. This report defines the subclass as the total number of youth linked to claims with a DPI of "KTA" or claims billed with either Intensive Care Coordination or Intensive Home Based Services that were adjudicated and approved through the SDMC claiming system
- 2. Not all counties have implemented the "KTA" claim indicator so their claims may be under reported for services other than ICC and IHBS
- **3.** While this report provides information on a county by county basis, it does not provide information regarding the factors that lead to possible differences among counties in their implementation of ICC and IHBS and provision of other Specialty Mental Health Services (SMHS) to subclass members
- **4.** Claims were being denied due to use of a secondary modifier with ICC and IHBS claims. A SDMC system change was implemented on 5/30/14 to correct this and Counties are in the process of submitting replacement claims
- · These service modifiers indicated Telephone or Community
- · The claiming policy has been updated as follows:
- "ICC and IHBS should be provided in the community and may be provided via telehealth and telephone in instances consistent with TCM and Mental Health Services. Activities unique to ICC and IHBS, such as the Children and Family Team, should be performed face to face as often as possible to address the needs of the child and achieve the level of intensity that these services require."
- **5.** Claim lag: In the Short Doyle Medi-Cal II data system, there is typically claim lag between claim approval and the month of service, so the more recent month totals are typically less than older service month totals